



Since its inception, the BMW 7 Series has been universally praised as the best-driving luxury sedan in the world. Now the best gets even better. The 7 Series Sedan has been updated for 2006 with a new, more powerful V-8 engine, elegant new styling, and a host of new amenities to enrich the driving experience. The 750i/750Li and 760i/760Li Sedans

connect you to the driving experience like few other vehicles can. Their intuitive steering, nimble handling and powerful engines will thrill you, while a richly appointed interior will delight your senses. For those who demand a luxury car that performs like a sports car, there is simply no substitute for the BMW 7 Series.







Prestige. Presence. Power. The new 2006 BMW 7 Series Sedan is elegant and sporty, luxurious and dynamic. From its distinctive twin-kidney grille, to its brilliant taillights, the 7 Series is a master-piece of automotive design. Its BMW racing heritage is evident in the muscular design, which has been updated for 2006. From any angle, the 7 Series is instantly recognizable as a BMW. It approaches with a bold, commanding attitude and breathtaking grace. The redesigned Xenon Adaptive Headlights and purposeful front air

dam draw your attention up and over the sculpted hood, which conceals some of the most powerful and efficient engines on the road. Let your eyes glide back along its taut body panels like the wind across its aerodynamic frame. Massive alloy wheels and athletic proportions endow the 7 Series with a dominant curb presence. Also available in the long-wheelbase 750Li and 760Li, the BMW 7 Series is the preeminent executive car with the spirit and character of a European sports car.





tallic	300	Alpine White <sup>1</sup>
l₩		
Non-Metallic	668	Jet Black

472 Sterling Gray

A36 Titanium Gray

**481** Kalahari Beige<sup>1</sup>

A38 Michigan Blue<sup>1</sup>

482 Toledo Blue


Metallic

A35 Monaco Blue

A39 Barbera Red<sup>1</sup>


A43 Deep Green

475 Black Sapphire

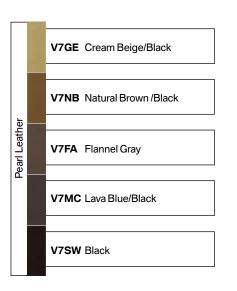


First colors are primary trim color and second colors are secondary trim and leather color.

Nasca Leather is standard in 750i/750Li and 760i/760Li.



<sup>&</sup>lt;sup>1</sup>Standard in 750i/750Li.



Pearl Leather is available as a no-cost option in 760i, and in 750i/750Li with no-cost optional Sport Seats; not available in 760Li.

Please note: These representations of exterior and interior colors and interior wood trims should be used as a guide only. Due to variances in the calibration of your monitor or printer, these colors may appear different than they actually are.

<sup>&</sup>lt;sup>2</sup>Optional in 750i/750Li.

<sup>&</sup>lt;sup>3</sup>Standard in 760i; optional in 750i/750Li; included in 750i/750Li with Sport Package.

<sup>&</sup>lt;sup>4</sup>Standard in 760Li only.

<sup>&</sup>lt;sup>5</sup>Standard in 760i with optional Pearl Leather upholstery.

Interior colors			Nasca L	eather <sup>1</sup>					Pearl Leather <sup>2</sup>		
Upholstery colors	Cream Beige	Beige	Flannel Gray	Lava Blue	Natural Brown	Black	Cream Beige	Natural Brown	Flannel Gray	Lava Blue	Black
Opholster y colors		distance.									
Exterior colors											
300 Alpine White Non-Metallic <sup>3</sup>	•	•	•	•	•	•	•		•	•	•
668 Jet Black Non-Metallic	•	•	•	•	•	•	•	•	•	•	•
354 Titanium Silver Metallic			•	•		•			•	•	•
472 Sterling Gray Metallic	•	•	•			•	•		•		•
A36 Titanium Gray Metallic	•	•				•	•				•
481 Kalahari Beige Metallic <sup>3</sup>	•	•				•	•				•
A38 Michigan Blue Metallic <sup>3</sup>	•	•		•		•	•			•	•
482 Toledo Blue Metallic	•	•	•			•	•		•		•
A35 Monaco Blue Metallic	•	•	•			•	•		•		•
A39 Barbera Red Metallic <sup>3</sup>	•	•	•		•	•	•	•	•		•
A43 Deep Green Metallic	•	•	•				•		•		
475 Black Sapphire Metallic	•	•	•	•	•	•	•	•	•	•	•

# Please see the preceding page for the most recent information regarding the ordering availability of 7 Series upholstery and trims.

Note: Interior upholstery colors not available with all exterior paint finishes. This brochure shows the current recommended combinations of colors and materials. Specifications listed are subject to change without notice. See your local BMW center for accurate details. Since exterior paint samples and colors printed on paper can never perfectly match paint finishes and upholstery, we suggest you visit your local authorized BMW center to view the actual colors.

<sup>&</sup>lt;sup>1</sup>Nasca Leather is standard in 750i/750Li and 760i/760Li.

<sup>&</sup>lt;sup>2</sup>Pearl Leather is available as a no-cost option in 760i, and in 750i/750Li with no-cost optional Sport Seats; not available in 760Li.

<sup>&</sup>lt;sup>3</sup>Not available on 760i: Alpine White Non-metallic, Kalahari Beige Metallic, Michigan Blue Metallic, Barbera Red Metallic.



■ 18 x 8.0 Star Spoke (Styling 175) cast alloy wheels and 245/50R-18 all-season tires. (standard on 750i/750Li; not available on 760i/760Li)



■ 20" Double Spoke (Styling 149) cast alloy wheels and performance tires.¹ Front: 20 x 9.0 wheels, 245/40R-20 tires; rear: 20 x 10.0 wheels, 275/35R-20 tires. (exclusive with 760i)



■ 19" Star Spoke (Styling 89) cast alloy wheels and performance tires.¹ Front: 19 x 9.0 wheels, 245/45R-19 tires; rear: 19 x 10.0 wheels, 275/40R-19 tires. (std. on 760Li; not available on 750i/750Li and 760i)



□ 18 x 8.0 Exclusive Spoke (Styling 91) cast alloy wheels and 245/50R-18 all-season tires. (no-cost opt. on 760Li; not available on 750i/750Li and 760i)



□ 19" Star Spoke (Styling 95) cast alloy wheels and performance tires.¹ Front: 19 x 9.0 wheels, 245/45R-19 tires. rear: 19 x 10.0 wheels, 275/40R-19 tires. (opt. on 750i/750Li; included in 750i/750Li with Sport Package; not available on 760i/760Li)

Performance and efficiency	750i	750Li	760i	76
4.8-liter DOHC (4-cam) 32-valve V-8 engine with Valvetronic	•	•		
6.0-liter DOHC (4-cam) 48-valve V-12 engine with direct fuel injection and Valvetronic			•	
Two-stage intake manifold	•	•		
Double-VANOS steplessly variable valve timing	•	•	•	
Aluminum block and cylinder heads	•	•	•	
Electronically controlled engine cooling	•	•	•	
Digital Motor Electronics engine-management system with adaptive knock control	•	•	•	
6-speed STEPTRONIC automatic transmission with Adaptive Transmission Control (ATC)	•	•	•	
Electronic gear selector	•	•	•	
Liquid-cooled alternator	•	•	•	
Handling, ride and braking  Aluminum double-pivot strut-type front suspension	•	•	•	
Aluminum double-pivot strut-type front suspension	•	•	•	
Aluminum 4-link integral rear suspension	•	•	•	
Aluminum front and rear subframes	•	•	•	
Active Roll Stabilization (ARS)	•	•	•	
Twin-tube gas-pressure shock absorbers	•	•	•	
Self-leveling rear suspension with air springs	<b>A</b>	<b>A</b>	•	
Sport suspension			•	
Electronic Damping Control – includes "Sport" setting	<b>A</b>	<b>A</b>	•	
Vehicle-speed-sensitive variable-assist, variable-ratio rack-and-pinion power steering	•	•	•	
4-wheel ventilated disc brakes with electronic brake proportioning	•	•	•	
Electromechanical parking brake	•	•	•	
Automatic Parking Brake	•	•	•	
Dynamic Stability Control (DSC)	•	•	•	
Anti-lock Braking System (ABS)	•	•	•	
Dynamic Traction Control	•	•	•	
Dynamic Brake Control		•		

Exterior and aerodynamics	750i	750Li	760i	760Li
18 x 8.0 Star Spoke (Styling 175) alloy wheels with 245/50R-18 all season tires	•	•		
19 x 9.0 front/19 x 10.0 rear Star Spoke (Styling 95) alloy wheels with 245/45R-19 front / 275/40R-19 rear performance tires <sup>1</sup>	0/□	0/□		
$20 \times 9.0$ front/20 $\times$ 10.0 rear Double Spoke (Styling 149) alloy wheels with 245/40R-20 front / 275/35R-20 rear performance tires <sup>1</sup>			•	
19 x 9.0 front/19 x 10.0 rear Star Spoke (Styling 89) cast alloy wheels with 245/45R-19 front / 275/40R-19 rear performance tires <sup>1</sup>				•
18 x 8.0 Exclusive Spoke (Styling 91) alloy wheels with 245/50R-18 all-season tires				NC
Body-color bumpers with hydraulic energy absorbers and (front only) compressible elements	•	•	•	•
High-Gloss black shadowline exterior trim			•	
Aluminum hood and front fenders	•	•	•	•
Xenon Adaptive Headlights with dynamic auto-leveling	•	•	•	•
Halogen ellipsoid front foglights	•	•	•	•
Windshield wiping sweep regulated for optimum coverage $\!^2$	•	•	•	•
Variable parking position to reduce wiper blade wear	•	•	•	•
Articulated passenger-side wiper arm	•	•	•	•
Single-wipe control	•	•	•	•
Washer jets in wiper arms, heated fluid supply	•	•	•	•
Heated wiper parking area	•	•	•	•
High-pressure headlight cleaning system	•	•	•	•
Choice of standard or metallic paints	•	•	•	•
Smooth underbody	•	•	•	•

Standard O Optional NC – Optional; no extra cost NA – Not available

<sup>▲</sup> Adaptive Ride Package

<sup>☐</sup> Sport Package

<sup>♦</sup> Luxury Seating Package

<sup>△</sup> Convenience Package

Cold Weather Package

 <sup>◆</sup> Premium Sound Package
 ★ Rear Entertainment Package

<sup>&</sup>lt;sup>1</sup> Due to low-profile tires, please note: wheels, tires and suspension parts are more susceptible to road hazard and consequential damages. Performance tires not recommended for driving in snow and ice conditions.

<sup>&</sup>lt;sup>2</sup> Driver's side only.

Audio/visual	750i	750Li	760i	760Li
AM/FM stereo radio/CD audio system with 10 speakers, Radio Data System (RDS), in-dash single-disc CD player and FM diversity antenna system; includes 2 subwoofers	•	•		
Logic7 audio system with 13 speakers, Digital Sound Processing and 6-disc in-dash CD changer; includes 2 subwoofers and all features of standard audio system	•	•	•	•
Rear Entertainment Package: Includes 6.5", 16:9-format Liquid Crystal Display (LCD) monitor, trunk-mounted 6-disc CD/DVD changer, headphone jacks, rear iDrive controller	*	*	*	*
SIRIUS Satellite Radio	0	0	0	0
Instrumentation and controls				
Electronic analog speedometer and tachometer	•	•	•	•
LCD main and trip odometers	•	•	•	•
Condition-based Service display <sup>3</sup>	•	•	•	•
Expanded Check Control vehicle monitor system	•	•	•	•
iDrive concept	•	•	•	•
Start/stop button	•	•	•	•
Electronic control stalks	•	•	•	•
LCD displays and warning indicators in dial faces	•	•	•	•
Leather power tilt/telescopic multi-function steering wheel with audio and phone controls, one programmable control; auto tilt-away for entry and exit	•	•		•
3-spoke sport steering wheel with multi-function controls			•	
Programmable cruise control	•	•	•	•
Active cruise control	0	0	0	0
On-board computer	•	•	•	•
Navigation system	•	•	•	•
Voice Activation system	•	•	•	•
Bluetooth® wireless technology <sup>4</sup> for hands-free calling	•	•	•	•
Brake Wear Display	•	•	•	•
Flat tire warning	•	•	•	•

Interior seating and trim	750i	750Li	760i	760Li
Nasca leather upholstery <sup>5</sup>	•	•	•	•
Pearl leather upholstery <sup>5</sup>	□6	□6	NC	
Extended leather trim on instrument panel and rear sides of front-seat backrests				•
Power 10-way driver's/8-way front passenger's seats with 4-way lumbar support; includes automatic head-restraint height adjustment	•			
Power front sport seats (12-way driver's, 10-way passenger's) with adjustable thigh support	NC <sup>7</sup>	NC <sup>7</sup>	NC	
Memory system for driver's seat, steering wheel, and outside mirrors (2 positions)	•	•	•	•
16-way power front Comfort seats with 4-way lumbar support; includes articulated upper backrest, adjustable backrest width, adjustable thigh support, passenger's-seat memory, active head restraints with adjustable side support	O <i>I</i> \$/□	•	•	•
10-way power rear Comfort seats with 4-way lumbar support; includes articulated upper backrest, automatic head-restraint height adjustment, automatic pretensioners, and rear seat ventilation		0		•
Active front driver's seat with gentle massage action	$\Diamond$	$\Diamond$	●8	•
Ventilated front seats	$\Diamond$	$\Diamond$	●8	•
Heated front seats with fast heating and balance control	0/■/◇	O/ <b>■</b> /◇	•	•
Heated rear seats			•	•
Climate-controlled front console compartment with coinholder, trunk-release lockout, illumination and phone handset	•	•	•	•
Alcantara headliner and sun visors				•

All illustrations and specifications contained in this brochure are based on the latest product information available at the time of printing. BMW reserves the right to make changes at any time, without notice, in colors, materials, equipment, specifications and models. BMW may, subject to legal requirements, determine the Model Year designation of its vehicles. The Model Year designation on any particular model may be longer or shorter than 12 months. Some vehicles pictured may contain non-U.S. equipment. Some models may be shown with optional equipment. While BMW NA makes all reasonable efforts to provide accurate information in this brochure, there is no guarantee or warranty of accuracy. Furthermore, we do not assume any liability for the accuracy or completeness of information presented. This brochure shall not be used or relied upon as a substitute for information that is available from your BMW center. Further information can be obtained from your authorized BMW center or bmwusa.com.

<sup>&</sup>lt;sup>3</sup> Additional functions for this system accessible through iDrive system.

<sup>&</sup>lt;sup>4</sup> Not all Bluetooth enabled phone models are supported by BMW's hands-free Bluetooth wireless technology system. Please visit your BMW center for a list of compatible phones.

<sup>&</sup>lt;sup>5</sup> See Colors and materials section for detailed information on available interior trims.

<sup>&</sup>lt;sup>6</sup> No-cost option when ordered with front sport seats (a no-cost option with Sport Package).

<sup>&</sup>lt;sup>7</sup> Sport Package required.

<sup>&</sup>lt;sup>8</sup> Not available with no-cost optional sport seats.

Safety and security	750i	750Li	760i	760L
Intelligent Safety and Information System (ISIS) for deployment of safety systems	•	•	•	•
Dual front-impact airbag Supplementary Restraint System (SRS) with dual-threshold deployment, 2-stage Smart Airbags	•	•	•	•
Front safety belts with automatic pretensioners and force limiters	•	•	•	•
Automatic pretensioners in safety belts at rear outboard seating positions		O <sup>9</sup>		•
Automatic-locking retractors (ALR) on all passenger safety belts (for installation of child restraint seats)	•	•	•	•
Front-seat Head Protection System (HPS)	•	•	•	•
Front-seat side-impact airbags	•	•	•	•
Active Knee Protection	•	•	•	•
Rear-seat Head Protection System (HPS)	•	•	•	•
Rear-seat side-impact airbags	0	0	0	0
Active front head restraints <sup>10</sup>	O/ <b>◇</b>	•	•	•
BMW Assist	•	•	•	•
Adaptive Brake Lights	•	•	•	•
Battery Safety Terminal	•	•	•	•
Automatic fuel-pump shutoff upon severe accident impact	•	•	•	•
Central locking system with double-lock anti-theft feature, selective unlocking 11	•	•	•	•
Coded Driveaway Protection	•	•	•	•
Pathway Lighting feature <sup>11</sup>	•	•	•	•
Alarm system with operation from remote, interior motion detector	•	•	•	•
Comfort and convenience				
Vehicle & Key Memory	•	•	•	•
Keyless entry with multi-function remote control	•	•	•	•
Remote trunk release	•	•	•	•
Power soft-close automatic doors and trunklid	Δ	Δ	Δ	•
Continuously variable stepless door brakes	•	•	•	•

Power windows with key-off operation, "one-touch" open/close and anti-trapping feature  Automatic front climate control with full separate letft/right controls, solar sensor, automatic recirculation, heat-at-rest feature, left/right temperature-controlled rear outlets, auto ventilation  Rear left/right climate control and coolbox in center armrest  Activated-charcoal micro-filter ventilation  Power 2-way moonroof with key-off and "one-touch" operation, conceal panel and wind deflector  Window and moonroof opening possible from remote control  Dual power/heated automatic-dimming outside mirrors  Automatic tilt-down of right outside mirror for visibility of curb when backing up  BMW Universal Transceiver (garage-door opener) integrated into rear-view mirror housing  Enhanced interior lighting system including front and rear left/right reading lights  Footwell lighting front and rear  Exit/entry lighting on interior door panels  BMW Ambiance Lighting front, rear and door panels  Illuminated visor vanity mirrors front and rear  LED "atmosphere" lights in C-pillars  Illuminated front console compartment  Glove compartment with rechargeable take-out flashlight  Illuminated exterior door handles and ground illumination  Rain-sensing windshield wipers with electronically controlled, reversible wiper motor  Park Distance Control with graphic display  Heated steering wheel¹2  Power outlet in passenger's-side footwell area  Comfort access system	Exterior and aerodynamics	750i	750Li	760i	760Li
left/right controls, solar sensor, automatic recirculation, heat-at-rest feature, left/right temperature-controlled rear outlets, auto ventilation  Rear left/right climate control and coolbox in center armrest  Activated-charcoal micro-filter ventilation  Power 2-way moonroof with key-off and "one-touch" operation, conceal panel and wind deflector  Window and moonroof opening possible from remote control  Dual power/heated automatic-dimming outside mirrors  Automatic tilt-down of right outside mirror for visibility of curb when backing up  BMW Universal Transceiver (garage-door opener) integrated into rear-view mirror housing  Enhanced interior lighting system including front and rear left/right reading lights  Footwell lighting front and rear  Exit/entry lighting on interior door panels  BMW Ambiance Lighting front, rear and door panels  Illuminated visor vanity mirrors front and rear  LED "atmosphere" lights in C-pillars  Illuminated front console compartment  Glove compartment with rechargeable take-out flashlight  Illuminated exterior door handles and ground illumination  Rain-sensing windshield wipers with electronically controlled, reversible wiper motor  Park Distance Control with graphic display  Heated steering wheel <sup>12</sup> Power outlet in passenger's-side footwell area	· · · · · · · · · · · · · · · · · · ·	•	•	•	•
Activated-charcoal micro-filter ventilation  Power 2-way moonroof with key-off and "one-touch" operation, conceal panel and wind deflector  Window and moonroof opening possible from remote control  Dual power/heated automatic-dimming outside mirrors  Automatic tilt-down of right outside mirror for visibility of curb when backing up  BMW Universal Transceiver (garage-door opener) integrated into rear-view mirror housing  Enhanced interior lighting system including front and rear left/right reading lights  Footwell lighting front and rear  Exit/entry lighting on interior door panels  BMW Ambiance Lighting front, rear and door panels  Illuminated visor vanity mirrors front and rear  LED "atmosphere" lights in C-pillars  Illuminated front console compartment  Glove compartment with rechargeable take-out flashlight  Illuminated exterior door handles and ground illumination  Rain-sensing windshield wipers with electronically controlled, reversible wiper motor  Park Distance Control with graphic display  Heated steering wheel <sup>12</sup> Power outlet in passenger's-side footwell area	left/right controls, solar sensor, automatic recirculation, heat-at-rest feature, left/right temperature-controlled	•	•	•	•
Power 2-way moonroof with key-off and "one-touch" operation, conceal panel and wind deflector  Window and moonroof opening possible from remote control  Dual power/heated automatic-dimming outside mirrors  Automatic tilt-down of right outside mirror for visibility of curb when backing up  BMW Universal Transceiver (garage-door opener) integrated into rear-view mirror housing  Enhanced interior lighting system including front and rear left/right reading lights  Footwell lighting front and rear  Exit/entry lighting on interior door panels  BMW Ambiance Lighting front, rear and door panels  Illuminated visor vanity mirrors front and rear  LED "atmosphere" lights in C-pillars  Illuminated front console compartment  Glove compartment with rechargeable take-out flashlight  Illuminated exterior door handles and ground illumination  Rain-sensing windshield wipers with electronically controlled, reversible wiper motor  Park Distance Control with graphic display  Heated steering wheel 12  Power outlet in passenger's-side footwell area					0
operation, conceal panel and wind deflector  Window and moonroof opening possible from remote control  Dual power/heated automatic-dimming outside mirrors  Automatic tilt-down of right outside mirror for visibility of curb when backing up  BMW Universal Transceiver (garage-door opener) integrated into rear-view mirror housing  Enhanced interior lighting system including front and rear left/right reading lights  Footwell lighting front and rear  Exit/entry lighting on interior door panels  BMW Ambiance Lighting front, rear and door panels  Illuminated visor vanity mirrors front and rear  LED "atmosphere" lights in C-pillars  Illuminated front console compartment  Glove compartment with rechargeable take-out flashlight  Illuminated exterior door handles and ground illumination  Rain-sensing windshield wipers with electronically controlled, reversible wiper motor  Park Distance Control with graphic display  Heated steering wheel <sup>12</sup> Power outlet in passenger's-side footwell area	Activated-charcoal micro-filter ventilation	•	•	•	•
from remote control  Dual power/heated automatic-dimming outside mirrors  Automatic tilt-down of right outside mirror for visibility of curb when backing up  BMW Universal Transceiver (garage-door opener) integrated into rear-view mirror housing  Enhanced interior lighting system including front and rear left/right reading lights  Footwell lighting front and rear  Exit/entry lighting on interior door panels  BMW Ambiance Lighting front, rear and door panels  Illuminated visor vanity mirrors front and rear  LED "atmosphere" lights in C-pillars  Illuminated front console compartment  Glove compartment with rechargeable take-out flashlight  Illuminated exterior door handles and ground illumination  Rain-sensing windshield wipers with electronically controlled, reversible wiper motor  Park Distance Control with graphic display  Heated steering wheel <sup>12</sup> Power outlet in passenger's-side footwell area		•	•	•	•
Automatic tilt-down of right outside mirror for visibility of curb when backing up  BMW Universal Transceiver (garage-door opener) integrated into rear-view mirror housing  Enhanced interior lighting system including front and rear left/right reading lights  Footwell lighting front and rear  Exit/entry lighting on interior door panels  BMW Ambiance Lighting front, rear and door panels  Illuminated visor vanity mirrors front and rear  LED "atmosphere" lights in C-pillars  Illuminated front console compartment  Glove compartment with rechargeable take-out flashlight  Illuminated exterior door handles and ground illumination  Rain-sensing windshield wipers with electronically controlled, reversible wiper motor  Park Distance Control with graphic display  Heated steering wheel <sup>12</sup> Power outlet in passenger's-side footwell area		•	•	•	•
visibility of curb when backing up  BMW Universal Transceiver (garage-door opener) integrated into rear-view mirror housing  Enhanced interior lighting system including front and rear left/right reading lights  Footwell lighting front and rear  Exit/entry lighting on interior door panels  BMW Ambiance Lighting front, rear and door panels  Illuminated visor vanity mirrors front and rear  LED "atmosphere" lights in C-pillars  Illuminated front console compartment  Glove compartment with rechargeable take-out flashlight  Illuminated exterior door handles and ground illumination  Rain-sensing windshield wipers with electronically controlled, reversible wiper motor  Park Distance Control with graphic display  Heated steering wheel 12  Power outlet in passenger's-side footwell area	Dual power/heated automatic-dimming outside mirrors	•	•	•	•
integrated into rear-view mirror housing  Enhanced interior lighting system including front and rear left/right reading lights  Footwell lighting front and rear  Exit/entry lighting on interior door panels  BMW Ambiance Lighting front, rear and door panels  Illuminated visor vanity mirrors front and rear  LED "atmosphere" lights in C-pillars  Illuminated front console compartment  Glove compartment with rechargeable take-out flashlight  Illuminated exterior door handles and ground illumination  Rain-sensing windshield wipers with electronically controlled, reversible wiper motor  Park Distance Control with graphic display  Heated steering wheel <sup>12</sup> Power outlet in passenger's-side footwell area		•	•	•	•
front and rear left/right reading lights  Footwell lighting front and rear  Exit/entry lighting on interior door panels  BMW Ambiance Lighting front, rear and door panels  Illuminated visor vanity mirrors front and rear  LED "atmosphere" lights in C-pillars  Illuminated front console compartment  Glove compartment with rechargeable take-out flashlight  Illuminated exterior door handles and ground illumination  Rain-sensing windshield wipers with electronically controlled, reversible wiper motor  Park Distance Control with graphic display  Heated steering wheel <sup>12</sup> Power outlet in passenger's-side footwell area		•	•	•	•
Exit/entry lighting on interior door panels  BMW Ambiance Lighting front, rear and door panels  Illuminated visor vanity mirrors front and rear  LED "atmosphere" lights in C-pillars  Illuminated front console compartment  Glove compartment with rechargeable take-out flashlight  Illuminated exterior door handles and ground illumination  Rain-sensing windshield wipers with electronically controlled, reversible wiper motor  Park Distance Control with graphic display  Heated steering wheel <sup>12</sup> Power outlet in passenger's-side footwell area		•	•	•	•
BMW Ambiance Lighting front, rear and door panels  Illuminated visor vanity mirrors front and rear  LED "atmosphere" lights in C-pillars  Illuminated front console compartment  Glove compartment with rechargeable take-out flashlight  Illuminated exterior door handles and ground illumination  Rain-sensing windshield wipers with electronically controlled, reversible wiper motor  Park Distance Control with graphic display  Heated steering wheel <sup>12</sup> Power outlet in passenger's-side footwell area	Footwell lighting front and rear	•	•	•	•
Illuminated visor vanity mirrors front and rear  LED "atmosphere" lights in C-pillars  Illuminated front console compartment  Glove compartment with rechargeable take-out flashlight  Illuminated exterior door handles and ground illumination  Rain-sensing windshield wipers with electronically controlled, reversible wiper motor  Park Distance Control with graphic display  Heated steering wheel 12  Power outlet in passenger's-side footwell area	Exit/entry lighting on interior door panels	•	•	•	•
LED "atmosphere" lights in C-pillars  Illuminated front console compartment  Glove compartment with rechargeable take-out flashlight  Illuminated exterior door handles and ground illumination  Rain-sensing windshield wipers with electronically controlled, reversible wiper motor  Park Distance Control with graphic display  Heated steering wheel <sup>12</sup> Power outlet in passenger's-side footwell area	BMW Ambiance Lighting front, rear and door panels	•	•	•	•
Illuminated front console compartment  Glove compartment with rechargeable take-out flashlight  Illuminated exterior door handles and ground illumination  Rain-sensing windshield wipers with electronically controlled, reversible wiper motor  Park Distance Control with graphic display  Heated steering wheel 12  Power outlet in passenger's-side footwell area	Illuminated visor vanity mirrors front and rear	•	•	•	•
Glove compartment with rechargeable take-out flashlight  Illuminated exterior door handles and ground illumination  Rain-sensing windshield wipers with electronically controlled, reversible wiper motor  Park Distance Control with graphic display  Heated steering wheel <sup>12</sup> O O O  Power outlet in passenger's-side footwell area	LED "atmosphere" lights in C-pillars	•	•	•	•
Illuminated exterior door handles and ground illumination  Rain-sensing windshield wipers with electronically controlled, reversible wiper motor  Park Distance Control with graphic display  Heated steering wheel 12  Power outlet in passenger's-side footwell area	Illuminated front console compartment	•	•	•	•
Rain-sensing windshield wipers with electronically controlled, reversible wiper motor  Park Distance Control with graphic display  Heated steering wheel 12  Power outlet in passenger's-side footwell area	Glove compartment with rechargeable take-out flashlight	•	•	•	•
controlled, reversible wiper motor  Park Distance Control with graphic display  Heated steering wheel 12  OOO  Power outlet in passenger's-side footwell area	Illuminated exterior door handles and ground illumination	•	•	•	•
Heated steering wheel 12		•	•	•	•
Power outlet in passenger's-side footwell area	Park Distance Control with graphic display	•	•	•	•
	Heated steering wheel <sup>12</sup>	0	0	0	•
Comfort access system O O O	Power outlet in passenger's-side footwell area	•	•	•	•
	Comfort access system	0	0	0	0

Standard

O Optional

NC – Optional; no extra cost

NA - Not available

▲ Adaptive Ride Package

☐ Sport Package

♦ Luxury Seating Package

△ Convenience Package

■ Cold Weather Package

◆ Premium Sound Package ★ Rear Entertainment Package

 $<sup>^{\</sup>rm 9}$  Included in optional rear Comfort Seats.

<sup>&</sup>lt;sup>10</sup> Not available with Sport Seats.

<sup>&</sup>lt;sup>11</sup> Programmable via Vehicle & Key Memory.

<sup>&</sup>lt;sup>12</sup> Available in 750i/750Li with Sport Package if Cold Weather Package or Luxury Seating Package is also ordered.

Comfort and convenience (cont.)	750i	750Li	760i	760Li	Luxury Seating Package <sup>15</sup>	750i	750Li	760i	760Li
Dual cupholders front and rear (total of 4-cup capacity)	•	•	•	•	16-way power front Comfort seats with	$\Diamond$	•	•	•
Rear center armrest with storage compartment	•	•	•	•	articulated upper backrest	·	^	-16	
Power rear-window and rear-side-window sunshades	0	0	0	•	Active front driver's seat with gentle massage action	<b>♦</b>	<b>♦</b>	● <sup>16</sup>	•
with driver and rear-passenger controls	_	_			Ventilated front seats	<b>♦</b>	♦	●16	•
Ski bag		•		•	Heated front seats with fast heating and balance control	<b>♦</b>	<b>♦</b>	•	•
Fully finished trunk with inside trunk release	•	•	•	•	Heated rear seats	<b>♦</b>	<b>♦</b>	•	•
Automatic trunk opening and closing	Δ	Δ	0	•	Active front head restraints	<b>♦</b>	•	•	•
BMW Maintenance Program					Convenience Package				
BMW Full Maintenance <sup>13</sup>	•	•	•	•	Power soft-close automatic doors and trunklid	Δ	Δ	Δ	•
					Automatic trunk opening and closing	Δ	Δ	Δ	•
Adaptive Ride Package									
Self-leveling rear suspension with air springs	<b>A</b>	<b>A</b>	•	•	Cold Weather Package <sup>15</sup>				
Electronic Damping Control, stepless	<b>A</b>	<b>A</b>	•	•	Heated front seats with fast heating and balance control			•	•
					Heated rear seats	•	•	•	•
750i/750Li Sport Package					Heated steering wheel	•		0	•
19 x 9.0 front /19 x 10.0 rear Star Spoke (Styling 95 ) alloy wheels with 245/45R-19 front / 275/40R-19 rear performance tires <sup>14</sup>	0				Ski bag	•	•		•
High-Gloss black shadowline exterior trim					Premium Sound Package				
3-spoke sport steering wheel with multi-function controls					Logic7 audio system with 13 speakers, Digital Sound Processing and 6-disc in-dash CD changer; includes		•		
16-way power front Comfort seats with articulated upper backrest		•			2 subwoofers and all features of standard audio system		•	_	
Power front sport seats (12-way driver's, 10-way passenger's) with adjustable thigh support	NC	NC			Rear Entertainment Package				
Sport suspension					Includes 6.5", 16:9-format Liquid Crystal Display (LCD) monitor, trunk-mounted 6-disc CD/DVD changer, headphone jacks, and operated via rear iDrive controller	*	*	*	*

<sup>&</sup>lt;sup>13</sup> Full Maintenance Program covers all factory-recommended maintenance, as determined by the Service Interval Indicator for 4 years or 50,000 miles, whichever comes first. Full Maintenance Program includes items that need replacement due to normal wear and tear, provided wear and tear exceeds BMW specifications. This includes items such as brake pads, brake rotors and wiper blades that are not covered by the original New Vehicle Limited Warranty. Any adjustments required due to normal operating conditions are also included. For exclusions and limitations, refer to the Service and Warranty Information booklet that came with your new BMW, or see your authorized BMW center for details.

<sup>&</sup>lt;sup>14</sup> Due to low-profile tires, please note: wheels, tires and suspension parts are more susceptible to road hazard and consequential damages. Performance tires not recommended for driving in snow and ice conditions.

 $<sup>^{\</sup>rm 15}\,{\rm Luxury}\,{\rm Seating}\,{\rm Package}$  and Cold Weather Package cannot be combined.

<sup>&</sup>lt;sup>16</sup> Not available with no-cost optional sport seats.

				===:		
Weight			750i	750Li	760i	760Li
Unladen		lbs	4486	4552	4762	4905
Weight distribution, fro	ont/rear	%	49.9/50.1	49.9/50.1	51.6/48.4	51.0/49.0
Engine						
Liter/type			4.8/V-8	4.8/V-8	6.0/V-12	6.0/V-12
Bore/stroke		inch	3.66/3.48	3.66/3.48	3.50/3.15	3.50/3.15
Nominal output/rpm		hp	360@6300	360@6300	438@6000	438@6000
Max torque/rpm		lb-ft	360@3400	360@3400	444@3950	444@3950
Compression ratio		:1	10.5	10.5	11.3:1	11.3:1
Fuel grade			Unleaded premium	Unleaded premium	Unleaded premium	Unleaded premium
Transmission						
Automatic ratios	1/11/111	:1	4.17/2.34/1.52	4.17/2.34/1.52	4.17/2.34/1.52	4.17/2.34/1.52
	IV/V/VI	:1	1.14/0.87/0.69	1.14/0.87/0.69	1.14/0.87/0.69	1.14/0.87/0.69
	R	:1	3.40	3.40	3.40	3.40
Final drive ratio		:1	3.38	3.38	3.15	3.15
Performance						
Acceleration 0-60 mp	h <sup>1</sup>	sec	5.8	5.8	5.4	5.4
Top speed <sup>2</sup>		mph	150	150	150	150
Aerodynamic drag coe	efficient	Cd	0.29	0.29	0.29	0.29
Turning circle		ft	39.7	41.3	39.7	41.3
Fuel consumption	1 <sup>3</sup>					
City/highway		mpg	TBD	TBD	15/23	15/23

<b>-</b>			750:	7501	700	7001 :
Tires, wheels and b	rakes		750i	750 Li	760i	760Li
Tire dimensions Standard	front rear		245/50R-18 <sup>4</sup> 245/50R-18 <sup>4</sup>	245/50R-18 <sup>4</sup> 245/50R-18 <sup>4</sup>	245/40R-20 <sup>5</sup> 275/35R-20 <sup>5</sup>	245/45R-19 <sup>5</sup> 275/40R-19 <sup>5</sup>
Optional/Sport Package	front rear		245/45R-19 <sup>5</sup> 275/40R-19 <sup>5</sup>	245/45R-19 <sup>5</sup> 275/40R-19 <sup>5</sup>		
No-cost option	front rear	inch inch				245/50R-18 <sup>4</sup> 245/50R-18 <sup>4</sup>
Wheel dimensions Standard	front rear	inch inch	18 x 8.0 18 x 8.0	18 x 8.0 18 x 8.0	20 x 9.0 20 x 10.0	19 x 9.0 19 x 10.0
Optional/Sport Package	front rear	inch inch	19 x 9.0 19 x 10.0	19 x 9.0 19 x 10.0		
No-cost option	front rear	inch inch				18 x 8.0 18 x 8.0
Material			alloy	alloy	alloy	alloy
Brake dimensions (diameter x thickness)						
	front rear	inch inch	13.7 x 1.18 13.6 x 0.94			

<sup>&</sup>lt;sup>1</sup> BMW AG test results. Actual acceleration results may vary, depending on specification of vehicle; road and environmental conditions; testing procedures and driving style. These results should be used for comparison only and verification should not be attempted on public roads. BMW urges you to obey all posted speed laws and always wear safety belts.

<sup>&</sup>lt;sup>2</sup> Top speed limited electronically.

<sup>&</sup>lt;sup>3</sup> EPA-estimated figures are for comparison purposes only. Your actual mileage will vary, depending upon speed, driving habits, trip length and driving conditions; actual mileage will most likely be lower.

<sup>&</sup>lt;sup>4</sup> All-season tires.

<sup>&</sup>lt;sup>5</sup> Performance tires. Due to low-profile tires, please note: wheels, tires and suspension parts are more susceptible to road hazard and consequential damages.

#### More about BMW

bmwusa.com 1-800-334-4BMW



# **Vehicle specifications**

