








2011 CAR & TRUCK GUIDE











2011 CAR & TRUCK GUIDE



INTRODUCTION	
Welcome Letter	3
GM Awards	4, 5
Fleet and Commercial Personnel	6, 7
gmfleet.com	8
Business Central	9
Business Choice	10
GM Fleet Service and Parts	11
GMAC Commercial Services	12
Fleet Account Numbers	13
Warranty and Other Programs	14
GM Technology	15, 16
Alternative Fuels	17
Hybrid Vehicles	18
Mobility Reimbursement	19, 20
OnStar®	21, 22
XM® Radio	23
Vehicle Segmentation	24
Model Designations	
	25, 26 27, 28 29
Model Designations Fuel Economy GM North American Assembly Plants COMPACT CAR	27, 28 29
Model Designations Fuel Economy GM North American Assembly Plants	27, 28 29 30
Model Designations Fuel Economy GM North American Assembly Plants COMPACT CAR Chevrolet Aveo/Aveo5	27, 28 29 30 31, 32 33 34, 35
Model Designations Fuel Economy GM North American Assembly Plants COMPACT CAR Chevrolet Aveo/Aveo5 Chevrolet Cruze new MIDSIZE/LARGE CAR Buick LaCrosse Chevrolet Impala Chevrolet Malibu LUXURY CAR Buick Lucerne Buick Regal new	27, 28 29 30 31, 32 33, 35 36 37 38, 39
Model Designations Fuel Economy GM North American Assembly Plants COMPACT CAR Chevrolet Aveo/Aveo5 Chevrolet Cruze new MIDSIZE/LARGE CAR Buick LaCrosse Chevrolet Impala Chevrolet Malibu LUXURY CAR Buick Lucerne Buick Regal new Cadillac CTS Coupe new	27, 28 29 30 31, 32 33, 35 36 37 38, 39 40, 41
Model Designations Fuel Economy GM North American Assembly Plants COMPACT CAR Chevrolet Aveo/Aveo5 Chevrolet Cruze new MIDSIZE/LARGE CAR Buick LaCrosse Chevrolet Impala Chevrolet Malibu LUXURY CAR Buick Lucerne Buick Regal new Cadillac CTS Coupe new Cadillac CTS Sedan & Wagon	27, 28 29 30 31, 32 33, 35 36 37 38, 39 40, 41 42
Model Designations Fuel Economy GM North American Assembly Plants COMPACT CAR Chevrolet Aveo/Aveo5 Chevrolet Cruze new MIDSIZE/LARGE CAR Buick LaCrosse Chevrolet Impala Chevrolet Malibu LUXURY CAR Buick Lucerne Buick Regal new Cadillac CTS Coupe new	27, 28

SPORT CAR		
Chevrolet Camaro		45
Chevrolet Corvette		46
SPORT UTILITY/CROSSOVER		
Buick Enclave		47
Cadillac Escalade/ESV		48
Cadillac SRX		49
Chevrolet Equinox		50
Chevrolet HHR		51
Chevrolet Tahoe/Suburban		52
Chevrolet Traverse		53
GMC Acadia		54
GMC Terrain		55
GMC Yukon/Yukon XL/Denali		56
ELECTRIC VEHICLE		
Chevrolet Volt new	1	57, 58
HYBRID		
Cadillac Escalade Hybrid		59
Chevrolet Silverado Hybrid		60
Chevrolet Tahoe Hybrid		61
GMC Sierra Hybrid		62
GMC Yukon/Yukon Denali Hybrid		63
MIDSIZE PICKUP		
Chevrolet Colorado		64
GMC Canyon		65
FULL-SIZE PICKUP		
Cadillac Escalade EXT		66
Chevrolet Avalanche		67
Chevrolet Silverado 1500		68
Chevrolet Silverado 2500HD/3500HD	new	69, 70
GMC Sierra 1500		
		71
GMC Sierra 2500HD/3500HD	new	72, 73

CHASSIS CAB		
Chevrolet Colorado		75
Chevrolet Silverado 3500HD	new	76, 77
GMC Canyon		78
GMC Sierra 3500HD	new	79, 80
PASSENGER VAN		
Chevrolet Express		81
GMC Savana		82
CARGO/CUTAWAY VAN		
Chevrolet Express Cargo		83
GMC Savana Cargo		84
Chevrolet Express Cutaway		85
Chevrolet Express 4500 Cutaway	1	86
GMC Savana Cutaway		87
GMC Savana 4500 Cutaway		88
SPECIALTY VEHICLES		
Cadillac DTS Professional Vehicle		89, 90
Chevrolet Caprice Police Package		91
Chevrolet Caprice Detective Police	e Package	92
Chevrolet Impala Police Package		93
Chevrolet Impala Undercover Pol	ice Package	94
Chevrolet Tahoe Police Package		95
Chevrolet Tahoe Special Services		96
Chevrolet Express Transport		97
Silverado/Sierra 3500HD Chassis	Cab	98
MOBILITY		
Chevrolet Express Mobility		99
GMC Savana Mobility		100
Trademark and Legal Disclosure	Information	101
-		

WELCOME

DEDICATED TO YOUR BUSINESS VEHICLE NEEDS

It's a pleasure to introduce you, our valued fleet customer, to the 2011 General Motors product lineup. Today, we have a clear mission ... to design, build and sell the world's best vehicles. Our products come with outstanding style, quality, fuel economy and safety, and I can assure you that everyone on the Fleet and Commercial team is not only working hard to understand your specific fleet challenges, but also working hard to provide you with the best solutions available.

The right products to meet your specific vehicle needs

Today, we proudly offer our fleet customers more than 40 individual nameplates from our four brands — Chevrolet, Buick, GMC and Cadillac. We have:

- One of the broadest selections of vehicles in the industry from cars and crossovers, to vans and utilities, to trucks that range from midsize to the Heavy Duty 3500s
- Automotive Fleet's Car and Truck of the Year, the Chevrolet Malibu and Silverado
- And nine of Vincentric's "Best Fleet Value in America" winners – four pickups, two SUVs, a mid-size crossover, a van and even a police vehicle

With this kind of lineup, we feel confident, we have the products you need to build a fleet that works for you and your company.

Green Products and Technologies

We respect the environment and are dedicated to providing a number of alternatives that help reduce our dependency on petroleum, improve fuel economy and reduce tailpipe emissions.

- We have best-in-class highway fuel economy in many segments, including the midsize crossovers, the full-size pickups and the compact sedans with our all-new Chevrolet Cruze (coming Fall 2010) with an Eco model that is estimated to offer 40 mpg*
- Today, we have more than 4 million FlexFuel E85-capable vehicles on the road in the U.S. and we are increasing our number of FlexFuel offerings in 2011¹³
- Our trucks and vans are available with an all-new diesel engine that is also capable of running on B20 Biodiesel
- We have six hybrid offerings for the 2011 model year four large SUVs and two pickups (available at participating dealers)
- And we are very proud to be bringing to market the very first extended-range electric vehicle, the Chevrolet Volt (launch targeted for end of 2010)

Best Coverage in America

Every product in our portfolio comes with the best coverage in America – our transferable Powertrain Limited Warranty plus Roadside Assistance and Courtesy Transportation Programs, which cover you for 5 years or 100,000 miles, whichever comes first. This is coverage you can't get anywhere else. See your dealer for details.

A large dealership network to service your fleet

Today, GM has a large and strong dealer network. So, no matter where your fleet vehicles are located – metro areas, hub towns or rural communities – a GM dealership with a tremendous amount of commercial expertise is nearby.

Professionals who understand your Business and Fleet needs

At GM's Fleet and Commercial Operations, we have an extensive team of professionals that is dedicated to the fleet customer:

- We have dozens of Fleet Account Executives located throughout the country who are ready to provide you with the information, answers and resources you need to manage your fleet
- Our Service-Fleet Account Executives are dedicated to resolving all vehicle service issues quickly and efficiently
- And our Fleet Action Center (1-800-FleetOp) is staffed by knowledgeable, experienced professionals who can help with your account inquiries, order management and service questions. The Center recently serviced its one-millionth customer and our satisfaction ratings are very high

Everyone on this team is dedicated to your business and we will go out of our way every day to exceed your expectations and continue to earn your loyalty.

Thank you for choosing GM,

Sain J. Smell

Brian J. Small General Manager GM Fleet and Commercial Operations





CHEVROLET . BUICK . GMC . CADILLAC

* Based on GM segmentation. EPA-estimated MPG hwy: Traverse/Enclave/Acadia 24; Silverado/Sierra XFE 22; Cruze Eco based on GM testing, official EPA estimates not yet available.

THE CHALLENGE: LOWERING OVERALL COSTS





OUR SOLUTION: AWARD-WINNING FLEET VALUE



VINCENTRIC'S 2010 BEST FLEET VALUE IN AMERICA™ WINNERS

Chevy Silverado 1500 Work Truck Reg Cab 2WD 119 Full Size Pickup, 1/2 Ton

Chevy Silverado 2500HD Work Truck Reg Cab 2WD Full Size Heavy Duty Pickup, 3/4 Ton

Chevy Express 1500 SWB Full Size Cargo Van

Chevy Tahoe Commercial 2WD SUV, Large

Chevy Impala Police Edition

Police Sedan

GMC Sierra 1500 Work Truck Reg Cab 2WD 119 Full Size Pickup, 1/2 Ton

GMC Sierra 2500HD Work Truck Reg Cab 2WD Full Size Heavy Duty Pickup, 3/4 Ton

GMC Yukon Denali 2WD SUV, Large, Premium

Cadillac SRX Base FWD

Crossover, Mid Size, Premium



Nine GM models have been awarded Vincentric's 2010 Best Fleet Value in America,™ honoring vehicles with the lowest lifecycle costs in their segment. To determine the awards, Vincentric measured eight cost factors for over 2,000 vehicle configurations: depreciation, fuel, insurance, opportunity cost, financing, maintenance, taxes and state fees, and repairs. With so many smart choices from GM to fit your budget, it's no wonder that many of our award-winning vehicles are mainstays in commercial fleets. For more solutions, visit **gmfleet.com**.



CHEVROLET . BUICK . GMC . CADILLAC







FLEET AND COMMERCIAL

General Motors LLC MC 482-A20-B76 100 Renaissance Center Detroit, MI 48265-1000 1-800-FLEETOP (1-800-353-3867)

EXECUTIVE STAFF

Brian Small General Manager 313-667-8805

MC 482-A20-B98

Helene Economou

Administrative Assistant 313-667-9430 MC 482-A20-B98

William D. Gibson

Director – Fleet & Commercial Sales 313-655-1407 MC 482-A19-C98

Russell Tiejema

Director – Finance/Admin. 313-667-3146 MC 482-A20-B98

David M. Kanous

Director – Fleet Service and Customer Support/Forecasting 313-667-8917 MC 482-A20-B98

Brian E. Bowden

Director – Commercial Dealer Operations 313-665-0123 MC 482-A20-B98

Mark Karney

Marketing Director 313-665-1430 MC 482-A20-B98

Joyce Mattman

Product Director 313-667-8695 MC 482-A20-B98

EASTERN REGION

Regional Office 1 Pepsi Way P.O. Box 8500 Somers, NY 10589-8500 Fax: 914-244-4644

Gary Perry

Regional Fleet & Commercial Manager 914-244-6066

Cynthia Morra-Miele

Administrative Assistant 914-244-6030

Robert Paxton

Zone Manager 914-244-6068

Dar Alford

District Sales Manager – Commercial & Government TN, KY, WV 513-262-6301

Sharon K. Bradley

District Sales Manager – Commercial & Government PA, NJ 800-321-0164 x 8362

Kevin Brewer

District Sales Manager – Commercial & Government CT, VT, NY 800-321-0164 x 8866

Kevin Frasz

District Sales Manager – Commercial & Government NC, SC, VA 704-651-9390 (cell)

Andrew Hager

District Sales Manager – Commercial & Government MD, DC, DE 610-246-2560

Jim Mellon

District Sales Manager – Commercial & Government FL, PR, US Virgin Islands 407-656-7265 407-375-4801 (cell)

Ted Pfister

District Sales Manager – Commercial & Government GA, AL 407-319-4621 (cell)

Brad Rose

District Sales Manager – Commercial & Government MA, NH, ME, RI 800-321-0164 x 8874

Jerry Bartz

Fleet Account Executive – Service South Central 228-365-6810 (cell)

Matt Benjamin

Fleet Account Executive – Sales AL, TN, KY 615-426-7083 (cell)

Dana Brodbeck

Fleet Account Executive – Service Southeast 239-272-5752 (cell)

Elliott Eichenholz

Fleet Account Executive – Sales New England 800-321-0164 x 6869

Steven English

Fleet Account Executive – Sales E-NC, VA, WV 919-761-9065 919-280-6136 (cell)

Jay Ferraro

Fleet Account Executive – Sales Philadelphia 800-321-0164 x 8870

John Freking

Fleet Account Executive – Sales CT, VT, West MA, East NY 678-240-9873 404-210-0378 (cell)

Mark Harris

Fleet Account Executive – Sales CT, Upstate NY-East 800-321-0164 x 6190

Julian Knox

Fleet Account Executive – Sales GA, AL 404-217-9786 (cell)

Mark Leddy

Fleet Account Executive – Sales New York 800-321-0164 x 6191

Jav Lewis

Fleet Account Executive – Service Northeast 516-458-7994

Ron Teasley

Fleet Account Executive – Sales Washington/Baltimore 800-321-0164 x 6897

Jeff Tomlin

Fleet Account Executive — Sales Pittsburgh, Upstate NY-West 800-321-0164 x 6907

Jim Thompson

Fleet Account Executive – Sales Florida 239-206-7005

Tim Thompson

Fleet Account Executive — Sales S. New Jersey & Delaware 800-321-0164 x 6192

Billy Regar

Sales Support Manager – Police/Municipal FL 386-295-5637 (cell)

Robert Mick

Regional Commercial Trainer – North Central, Southeast RMick@gpworldwide.com

Vince Pilato

Regional Commercial Trainer – Eastern, North Central VPilato@gpworldwide.com

NORTH CENTRAL REGION

Regional Office 387 Shuman Blvd. – 300 E. Naperville, IL 60563 Fax: 630-961-6371

Angela Montgomery

Regional Fleet & Commercial Manager 630-961-6425

Teresa Crothers

Regional Coordinator 630-961-6365

Jim Puff

Zone Manager 630-961-6868

Michael Boldt

District Sales Manager – Commercial & Government IL, IN 630-531-7373

Patrick Dempsey

District Sales Manager – Commercial & Government MN, ND, SD 423-612-0747

Mike Wilson

District Sales Manager – Commercial & Government Ohio 330-637-0965

Doug Dittrich

Fleet Account Executive – Sales Chicago/Northern IN 630-961-6833

Sharon Dudley-Parham

Fleet Account Executive – Sales N. IL/Wisconsin 630-961-6307

Rich Gunther

Fleet Account Executive – Municipal IA, WI 262-794-0466

Jeff Haaq

Fleet Account Executive – Sales IA & MN 952-831-6958

Mike Lambregtse

Fleet Account Executive – Sales Michigan 248-375-5256

Phillip Mailey

Fleet Account Executive – Sales Kansas City 913-491-4877

Rich Moore

Fleet Account Executive – Service North Central 630-551-0670

Eric Raich

Fleet Account Executive – Sales North/Central Ohio 216-337-0219

Larry Speicher

Fleet Account Executive – Municipal MI 630-778-4941

L.V. Turner

Fleet Account Executive – Sales IN, Central IL & Cincinnati 317-745-5492

WEST REGION

Regional Office

515 Marin St., Suite 101 Thousand Oaks, CA 91360 Fax: 805-373-8432

Bill Palace

Regional Fleet & Commercial Manager 805-373-9654

Kim Mellon-Smith

Administrative Assistant 805-373-9635

Mark Franczek

Zone Manager 805-373-9625

Kelley Hayes

District Sales Manager – Commercial & Government Dallas, East TX 972-841-3775

David Koziol

District Sales Manager – Commercial & Government Memphis, AR, LA, MS 800-211-3611 x 6307

Rick Maybury

District Sales Manager – Commercial & Government Ft. Worth, West TX, OK 800-211-3611 x 8345

Steve Padilla

District Sales Manager – Commercial & Government Houston, South TX 865-250-5156

Ron Mealman

District Sales Manager – Commercial & Government MO, KS, NE 800-211-3611 x 8343

Rich Patterson

District Sales Manager – Commercial & Government AZ 800-248-5507 Mail Box 58536

Paul Rvan

District Sales Manager – Commercial & Government Northern CA 800-248-5507, Mail Box 58702

Robert Shanklin

District Sales Manager – Commercial & Government Pacific NW, AK 800-248-5507, Mail Box 58539 **Jack Smith**

District Sales Manager – Commercial & Government UT, NV, ID, MT 800-248-5507, Mail Box 35488

Susan Smithson

District Sales Manager – Commercial & Government CO, NM, WY 800-248-5508, Mail Box 58537

Dan Wong

District Sales Manager – Commercial & Government Southern CA, HI 800-211-3611 x 8341

Max Bell

Fleet Account Executive – Sales So. Cal., Phoenix 800-248-5507, Mail Box 58542

Scott Bruske

Fleet Account Executive – Service West 800-248-5507, Mail Box 58541

Mike Comparoni

Fleet Account Executive – Sales Baton Rouge 702-218-3427

Scott Conway

Fleet Account Executive – Sales Oklahoma City 630-476-1243

Chuck Husby

Fleet Account Executive – Sales Dallas 972-443-2916

Dwight Leski

Fleet Account Executive – Sales Denver 800-248-5507 Mail Box 35421

Clay Okabayashi

Fleet Account Executive – Sales 800-248-5507, Mail Box 58820

Paul Wiest

Fleet Account Executive – Sales Portland/Seattle 503-504-0374

Dee J. Walls

Fleet Account Executive – Sales Houston 800-211-3611 x 8020

Bill Hajduk

Police Vehicle Sales 214-616-8166

Chris Cranston

Regional Commercial Trainer West, South Central CCranston@gpworldwide.com GMFLEET.COM INTRODUCTION

VEHICLE SOLUTIONS FOR SMALL BUSINESSES, FLEETS AND GOVERNMENTS

Small Business

Make the best business decisions without wasting time or resources.

- Search our comprehensive Vehicle Showroom
- Find current offers
- Locate a Business Central dealer

Fleet

Simplify your vehicle management decisions.

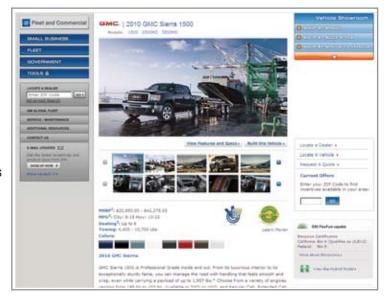
- Streamline your research with the Vehicle Showroom and Online Order Guide
- Find a Fleet Account Executive (FAE) to assist you with purchasing and management
- Access ordering, service and warranty tools

Government

Get information to meet the needs of federal, state and municipal government fleets.

- Research police, alternative fuel, and commercial application vehicles
- Find a GM Government & Police Sales Manager to help you through the bid process
- Locate GSA catalogs, GSA Auto Choice, and vehicle standards





INFORMATION AND TOOLS TO GET THE JOB DONE

Visit Our Comprehensive Vehicle Showroom

Let us help you find the right vehicle for your business.

- Research the complete lineup of Chevrolet, GMC, Buick and Cadillac vehicles – cars, crossovers, vans and pickups
- View standard and optional equipment, detailed specs and photo galleries
- Use the new Build Your Own tool to build a vehicle the way you want it – with a variety of available features
- Review information on many specialty vehicle applications

Use Our Tools to Make Ordering Easier

Access ordering, maintenance and account tools – resources that can help take your business to the next level.

- · Fleet Order Status
- Product Availability
- Online Order Guide and more

Bookmark Our Service and Maintenance Area

We offer a wide variety of helpful service and warranty tools to help keep your fleet on the road.

- Service Bulletins and Manuals
- Vehicle Warranty Information
- Service and Technical Training

Visit gmfleet.com

DEALERS DEDICATED TO YOUR BUSINESS

Chevrolet and GMC Business Central dealers across the country feature knowledgeable, professionally trained staff committed to helping businesses like yours identify the vehicles you need to operate your business effectively and efficiently. The right vehicles to get the job done, equipped the way you need them!

At a Business Central dealer, you'll find a wide selection of vehicles designed to tackle even the most demanding job. They stock work-ready vehicles, on-hand and ready to be delivered to you to keep your business moving. But if you're not certain a particular truck or van is right for your business, many Business Central dealers maintain a supply of demonstration vehicles for you to tryout. And if you require a vehicle with special upfits or equipment, your Business Central dealer works closely with specialty vehicle manufacturers to locate what you need.

Your time is valuable — when one of your vehicles needs maintenance, you're not able to take care of your customers. Business Central dealers understand this and have service facilities geared to keeping your vehicles on the road and operating at peak efficiency. They have equipment and expertise to conduct routine maintenance and make necessary repairs to keep you on the road and contributing to your bottom line.

Let a Business Central dealer be your one-stop vehicle shopping resource – where all of your business vehicle needs can be found in one place. Many Business Central dealers will even send a salesperson to you to help you get the vehicles you need. You'll save time, get the right vehicle and the service you need without running all over town.

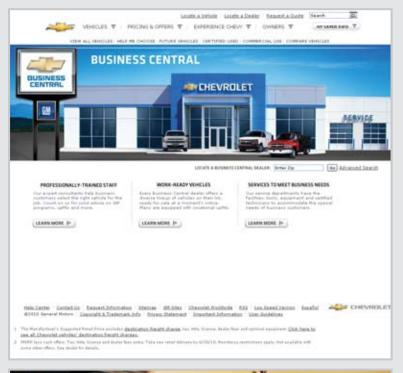
Chevrolet and GMC Business Central Dealers:

- Committed to businesses like yours
- · Dedicated, knowledgeable, trained staff
- Commercially-oriented demonstrator vehicles
- Inventory of work-ready commercial trucks and vans available for quick delivery
- Access to Special Vehicle Manufacturers to help you get special upfits and equipment you need to get work done
- Service facilities staffed and equipped to cater to business customers



For full information and the location of Chevrolet and GMC Business Central dealers, visit our websites:

chevybusinesscentral.com gmcbusinesscentral.com

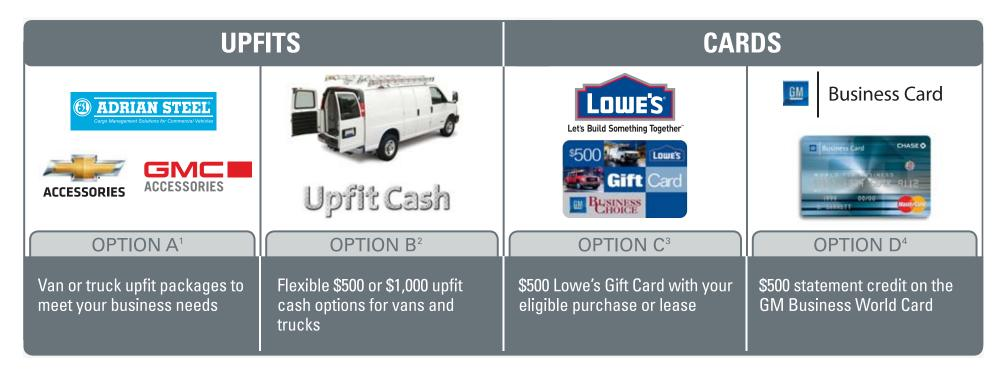






GM Business Choice is a valuable offer designed specifically for business owners who use vehicles in the day-to-day operation of their business and not solely for transportation purposes.

This offer is available with eligible Chevrolet and GMC vehicles and provides a variety of upfit or card option choices.



The GM Business Choice Program runs from January 5, 2010 through September 30, 2010. You must purchase or lease your vehicle during the program period.

2010 GM BUSINESS CHOICE PROGRAM REQUIREMENTS

The 2010 GM Business Choice Program runs from January 5, 2010 through September 30, 2010. To qualify for the GM Business Choice Program, your vehicles must be part of the day-to-day operations of your business and not solely for transportation purposes. You must provide proof of your business. Visit gmbusinesschoice.com or see your Chevrolet or GMC dealer for complete program details. This program may not be compatible with other offers or incentive programs. Consult with your Chevrolet or GMC dealer for program compatibility and other restrictions. For complete program requirements, consult your Chevrolet or GMC dealer or gmbusinesschoice.com.

- 1 Depending on package chosen from Chevrolet or GMC Accessories or Adrian Steel®. Please refer to the vehicle eligibility chart at **gmbusinesschoice.com** or see dealer for details.
- 2 Visit gmbusinesschoice.com for a complete list of eligible upfit equipment. General Motors reserves the right, via Program Headquarters, to make final decisions regarding eligibility of equipment.

- 3 The entire gift card may be used for future purchases only. No cash back is given on any unused amount. Lowe's and the Gable Mansard Design are registered trademarks of LF, LLC.
- 4 The 2010 GM Business Choice Program runs from January 5, 2010 through September 30, 2010. Only GM Business Card World MasterCard® applicants not meeting credit requirements will receive a GM Business Choice MasterCard® Stored Value Card. Earnings may only be earned on transaction amounts up to a Cardmember's available credit line. Please see the GM Business Card World MasterCard® Program Rules that are applicable to your account. Earnings are administered by Chase. GM World MasterCard® for Business Cards are issued by Chase Bank USA, N.A. and may be serviced by its affiliates. Some services may be provided by MasterCard® or other providers. Certain restrictions and limitations may apply. Complete details will be provided upon establishing an account. MasterCard® is a registered trademark of MasterCard International.

Parts

ACDelco

GM FLEET SERVICE — VALUE FOR YOU!

Best Coverage in America

- 100,000-mile/5-year (whichever comes first) Powertrain Limited Warranty, Roadside Assistance and Courtesy Transportation
- 100,000
 - See page 14 of this book and dealer for exclusions and limitations
- Transferable to subsequent owner
- \$0 Deductible

Fleet Focused Solutions

- · Dedicated Fleet Sales, Service and Parts organization
- Experienced in assisting fleets with maximizing vehicle uptime and driver convenience
- Operating expense consultation
- Fleet Action Center 1-800-FleetOp (1-800-353-3867)

Maintenance Savings Technology

- Oil Life Monitoring System (available on most models)
- Simplified maintenance
- Tire Pressure Monitoring System (available on select models)
- OnStar^{®2} Business Vehicle Manager (available on OnStar-equipped models)



GM Tools and Equipment

- Service Tools and Equipment
- Fleets may purchase tools and equipment available through GM's authorized source
- 1-866-621-2128

World Class Training

- · Web based technical training
- Instructor-led classroom sessions provide hands-on technical training
- Visit www.gmtraining.com or www.acdelcotechconnect.com

Service Reference and **Diagnostics (SI 2000)**

- Valuable service information necessary to successfully diagnose and complete vehicle repairs
- TechLink Bulletins, Service Manuals, Service Bulletins and Information
- Electronic Tech II Updates
- Multiple Diagnostic Interface (MDI)
- Visit www.qmfleet.com

- Visit www.servicesolutions.spx.com or call

■ TRAINING

FOR FLEETS WITH IN-HOUSE MAINTENANCE AND REPAIR FACILITIES, GM HAS QUALITY PARTS FOR YOUR GM AND NON-GM VEHICLES

GM Parts

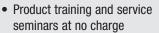
- · High quality GM Parts designed, manufactured, and tested to help keep your GM vehicle running at peak performance
- Your GM Goodwrench dealer has access to a full line of genuine GM Parts — Maintenance/Repair, Collision, Powertrain, and GM Accessories

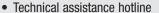
ACDelco Parts

- Meet GM's stringent quality standards
- · Available for GM and non-GM vehicles
- ACDelco is a global leader in the automotive aftermarket and offers over 100,000 quality parts across 37 product lines

ACDelco Key Fleet Program

Offers fleets technical and related benefits to help increase efficiency and reduce downtime





- Discounts on SPX tools, equipment, service and training manuals
- Visit: www.acdelcotechconnect.com

Fleet Parts Purchase Program (FPPP)

ACDelco program for fleets with multiple repair facilities

- Consolidated billing
- · Standardized fleet pricing
- Product training and service seminars at no charge
- Local delivery from ACDelco Warehouse Distributors
- Visit: www.acdelcotechconnect.com

WIP (WISE Internet Parts)

Online parts/ordering link to local ACDelco Warehouse Distributors



- · Order history and saved order sheets
- Labor, tech specs, and other optimal modules available soon
- For additional information, call 1-800-825-5886, option 3





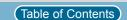
- Over 4,000 GM Goodwrench locations nationwide the industry's largest OEM automotive service provider
- Goodwrench Multi-Point Vehicle Inspection
- Advanced diagnostic equipment and a link to GM engineers that supply daily service information
- GM-trained and ASE-certified technicians with over 2 million hours of training annually







- One-stop shopping for all your service needs
- Go to www.goodwrench.com for a location near you



The GMAC Commercial Services Group, located in Dallas, Texas, serves business accounts for the entire United States. We have the knowledge and special programs to fit most business transactions that you, as a business customer, depend on to meet your day-to-day requirements. Please contact your local General Motors dealer to inquire about the various plans and programs we offer.

GMAC Commercial SmartLease

(Closed-End Lease Plan) — SmartLease is an affordable way for qualified commercial customers to obtain the new vehicles they need. Terms can be up to 48 months and the residuals can be enhanced for special incentives. With SmartLease, customers pay for the portion of the vehicle they expect to use during the lease term, plus a rental charge, taxes and fees. As a result, SmartLease offers a number of distinct advantages over traditional financing, including potentially lower monthly payments, no resale or trade-in worries, and possible tax benefits. This option also allows customers to lease vehicles with certain specialized upfits. Contact your local GM dealership for additional information.

GMAC ComTRAC Lease

(Open-End Lease Plan) — ComTRAC Lease is an open-end lease plan designed as an alternative to our closed-end Commercial SmartLease, ComTRAC Lease allows customers to take advantage of leasing benefits without the typical security deposit, mileage restrictions and wear-and-tear issues associated with a closed-end lease. In addition, most specialized equipment (upfits) can be financed in the ComTRAC Lease program. Think of ComTRAC as leasing to own; the customer is responsible for the residual value. ComTRAC Lease is available to qualified commercial customers who use their vehicles more than 50% of the time for business purposes. With terms up to 60 months and residuals possibly as low as 0%, the plan is flexible. GMAC owns the vehicle during the lease term, which could give customers potential tax and accounting benefits. If there is a residual balance due to GMAC at the end of the lease term, the customer can purchase the vehicle, trade the vehicle, or sell the vehicle by paying GMAC the residual value plus any unpaid payments and charges. Also, the customer can return the vehicle to GMAC for remarketing for a fee of \$250 for light duty vehicles.

If the net sale proceeds are less than the residual value plus unpaid payments and charges, the customer is responsible for the difference. Contact your local GM dealership for additional information.

GMAC Municipal Lease-Purchase Plan

The Municipal Lease is a retail financing program for use by eligible municipalities or political subdivisions for their essential-use vehicles at favorable tax-exempt interest rates. Essential-use vehicles are those vehicles required for the proper functioning of the municipality. Specifically, this plan is designed for municipalities that intend to own their vehicles. The agreement offered to the municipality is highly specialized and includes requisite clauses that allow municipalities to enter into this type of transaction. Eligible vehicles include any new or used passenger car or light-duty truck up to one model-year old acquired from a dealership with a GM franchise. Upfitted vehicles are also eligible. Municipalities may choose monthly, quarterly, semiannual, or annual payment options. Contact your local GM dealership for additional information.

GMAC Commercial Line of Credit

The Commercial Line of Credit is designed for commercial applications of financing or leasing and is a quick and convenient way for companies to build their commercial fleets. It is flexible enough to meet the individual needs of almost any business. GMAC's Commercial Line of Credit can provide businesses with an additional source of capital designed specifically for the purchase or lease of commercial vehicles. By using the Commercial Line of Credit, customers can preserve any bank credit lines that they may have for

other business needs. Our goal is to provide quick, easy and flexible service. Once the Line of Credit is established with GMAC, a business can build its commercial fleet quickly and easily. Lines of Credit remain in effect for a full year. Talk to your local GM dealership about a Line of Credit now in order to make the buying process more efficient. GMAC's Commercial Line of Credit can be a great tool for your business. A Line of Credit can be established at your local GM dealership.

GMAC Third Party Guaranty

The Third Party Guaranty program is an exceptional selling point for some customers who require a Co-Applicant. The Third Party Guarantor is not an owner of the vehicle and is not named on the contract or title. The Third Party Guarantor is only responsible should the owner default. The Third Party Guaranty provides an alternative for some customers in an effort to meet a wider variety of customer needs.

For more information on our plans and products, please visit our website at www.gmacfs.com and click on GMAC Automotive Financing under Business Customers.



GM FLEET ACCOUNT NUMBERS (FANS)

A Qualified Fleet User is defined as any company which has purchased and registered or leased five (5) or more new cars and/or trucks (any combination of manufacturers) solely for use in its operation during the current or preceding calendar year or model year, or preceding twelve (12) month period, or that owns or leases fifteen (15) or more cars and trucks. Supporting documentation must be retained by the dealer and made available to GM upon request.

Fleet Account Numbers are assigned to qualified fleet companies upon application to General Motors through the GM Fleet Account Number System (GMFANS) in GlobalConnect. All marketing divisions of General Motors utilize a Common FAN for Ordering & Delivery of vehicles. Qualified Fleet customers may be eligible for fleet incentives, fleet programs and/or other incentives in conjunction with the purchase or lease of new cars and trucks.

Fleet users and/or GM dealers who do not comply with the Fleet Program requirements may have their Fleet Account Number terminated and may be charged back incentives or allowances. See the GMFANS website for retention rules and other stipulations.

FLEET ENROLLMENT APPLICATION PROCESSING

Fleet Account Numbers are assigned to qualified fleet companies upon application to General Motors through the GM Fleet Account Number System (GMFANS) in GlobalConnect. Each enrollment screen is reviewed prior to issuing new Fleet Account Numbers. Dealers will be notified of the results of this review via electronic mail. If the dealer or the fleet customer needs further clarification concerning a Fleet Account Number, a call should be placed to the Fleet Action Center at 1-800-FLEETOP (1-800-353-3867).

GENERAL MOTORS DUAL FLEET ACCOUNT NUMBER PROCESS

To process orders and deliveries for passenger cars and trucks for Fleet Leasing and Fleet Management Companies, General Motors requires the use of two (2) Fleet Account Numbers. Orders of this type should be entered in the Order Workbench system using the order type "FLS – Fleet Leasing Company". Deliveries of these types of sales should be reported through the Order Workbench, Deliver Vehicle tab using the delivery type "014 – Fleet Leasing Company". The Primary FAN to be entered is that of the Fleet Management or Fleet Leasing Company (lessor). The Lessee /End User FAN is that of the ultimate user/customer. This procedure allows both the dealers and GM to accurately track orders and deliveries for its fleet customers.

CHEVROLET, BUICK AND GMC PASSENGER CARS AND LIGHT DUTY TRUCKS

2011 Chevrolet, Buick and GMC owners are covered by a New Vehicle Limited Warranty and services that include the following:

Bumper-To-Bumper Coverage

- The 3-year/36,000-mile (whichever comes first) limited warranty covers repairs for all Chevrolet and GMC vehicles, including labor and parts, to correct any defect in materials or workmanship occurring during the warranty period¹
- A 4-year/50,000-mile (whichever comes first) limited warranty covers repairs for Buick vehicles, including labor and parts, to correct any defect in materials or workmanship occurring during the warranty period¹
- The 6.6L Duramax Diesel engine is covered for 5 years or 100,000 miles, whichever comes first¹
- Hybrid vehicles have separate component specific coverage¹

Courtesy Transportation

- If your vehicle requires warranty repairs during the 5-year/100,000-mile coverage period, alternate transportation and/or reimbursement of certain transportation expenses are available under the Courtesy Transportation Program². Several transportation options are available
- Courtesy Transportation is not part of or included in the coverage provided by the New Vehicle Limited Warranty.
 It excludes vehicles in daily and long-term rental service.
 General Motors and General Motors of Canada Limited reserve the right to make any changes or discontinue the Courtesy Transportation program at any time without notification

Roadside Assistance

 GM is proud to offer the response, security, and convenience of GM's 24-hour Roadside Assistance Program for a period of 5 years or 100,000 miles, whichever comes first. Consult your dealer for details³

THE BEST COVERAGE IN AMERICA

100,000 MILE

5-YEAR TRANSFERABLE POWERTRAIN LIMITED WARRANTY 1

100,000 MILE

5 YEARS OF COURTESY TRANSPORTATION PROGRAM 1,2

100,000 MILE

5 YEARS OF ROADSIDE ASSISTANCE PROGRAM 1,3

In addition to the standard 3-year/36,000-mile (whichever comes first) New Vehicle Limited Warranty, all 2011 GM passenger cars, light duty trucks or vans come with a 5-year/100,000-mile (whichever comes first) Powertrain Limited Warranty¹ that:

- has a \$0 deductible
- is transferable to another owner at no charge

Plus, 5 years/100,000 miles (whichever comes first) of Courtesy Transportation and Roadside Assistance. 1, 2, 3

CADILLAC OWNER PRIVILEGES

Ownership of a Cadillac encompasses the highest standard of privileges and benefits in addition to the renowned Cadillac Gold Key Delivery System, as listed below

24-Hour Customer Assistance

Contact Cadillac by calling the Customer Assistance
 Center at 1-800-458-8006, or through our website at
 www.cadillac.com
 Our trained professionals are available
 to assist with any question or concern — 24 hours a day,
 365 days a year

Cadillac Roadside Service

- Cadillac is proud to offer the response, security, and convenience of Cadillac's 24-Hour Roadside Service Program for a period of 5 years or 100,000 miles, whichever comes first^{1,3}
- Contact Cadillac Roadside Assistance at 1-800-882-1112

Trip-Interruption Protection

 Trip-Interruption Benefits and Assistance: If your trip is interrupted due to a warranty failure, incidental expenses may be reimbursed during the 5 year/100,000 miles (160 000 km) Powertrain warranty period. Items considered are hotel, meals, and rental car¹. Consult your dealer for details

Warranty Protection

- The Cadillac Bumper-To-Bumper new vehicle limited warranty covers the vehicle for 4 years/50,000 miles, whichever comes first, with no deductible
- Sheet metal panels are covered against corrosion and rust-through as follows:
- Corrosion: Body sheet metal panels are covered against rust for 4 years or 50,000 miles, whichever comes first
- Rust-Through: Any body sheet metal panel that rusts through, an actual hole in the sheet metal, is covered for up to 6 years, unlimited mileage
- Important: Cosmetic or surface corrosion, resulting from stone chips or scratches in the paint, for example, is not included in sheet metal coverage
- Consult your dealer for details

Gold Key Delivery

 The Sales Consultant will conduct a thorough inspection, then provide a complete tour of the new Cadillac and present a package of ownership materials

Tires: See tire manufacturer's information supplied with vehicle.

- 1. Consult your dealer for details.
- Courtesy Transportation is not part of or included in the coverage provided by the New Vehicle Limited Warranty. General Motors and General Motors of Canada Limited reserve the right to make any changes or discontinue the Courtesy Transportation program at any time without notification. (Excludes vehicles in daily and long-term rental service.)
- Roadside Assistance is not part of or included in the coverage provided by the New Vehicle Limited Warranty. General Motors and General Motors of Canada Limited reserve the right to make any changes or discontinue the Roadside Assistance program at any time without notification.

Warranty coverages are determined by the mileage of the vehicle and the number of months from the delivery date.

GM TECHNOLOGY

STABILITRAK®

Electronic stability control systems, such as GM's StabiliTrak, are becoming increasingly important on today's vehicles. StabiliTrak not only helps to enhance vehicle safety but also increases driver confidence and control.

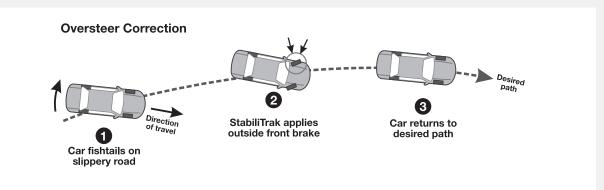
Electronic Stability Control goes by many names. It's called Active Handling on Corvette and StabiliTrak on most other GM vehicles. In all cases it provides the same benefits.

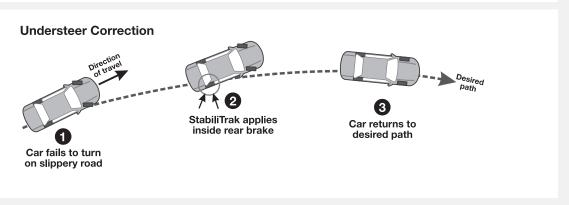
Key benefits include:

- Helping the driver to maintain control of the vehicle during certain low traction driving conditions such as ice, snow, gravel, wet pavement and uneven road surfaces
- Helping the driver to maintain control of the vehicle in emergency lane changes or avoidance maneuvers
- Helping the driver to avoid collisions
- Helping automatically no driver action to activate the system is required

The StabiliTrak system works by recognizing the start of an understeer or oversteer condition. Sensors detect the difference between the direction the driver is actually turning and the vehicle's response by "reading" the steering wheel position, the amount of sideways force in place, vehicle speed, and how the vehicle is turning.

When necessary, the system automatically applies precise amounts of brake pressure at individual wheels and reduces the engine torque to help the driver keep the vehicle on track. These brake and engine interventions help realign the vehicle's path with that being steered by the driver.





BRAKE ASSIST

Brake assist monitors the driver's use of the brake pedal, automatically sensing an attempt to stop the car as a result of panic. It then generates very high braking power, even when the driver is only pressing lightly on the brake pedal. When this is used together with antilock braking systems, it results in faster and safer braking.

Brake Assist detects circumstances in which emergency braking is required by measuring the speed with which the brake pedal is depressed. When panic braking is detected, the Brake Assist system automatically develops maximum brake boost in order to mitigate a driver's tendency to brake without enough force.

GRADE BRAKING

The automtic transmissions on Heavy Duty Pickups constantly monitor vehicle speed, acceleration, engine torque and brake pedal use. The transmission control module detects a downhill condition and automatically implements a shift schedule that effectively utilizes the engine and transmission to slow the vehicle and, in turn, reduce wear on the traditional braking system. The method used to slow the vehicle is by automatically preselecting the next lower gear range.



ADVANCED ENGINE TECHNOLOGY

Good fuel economy comes from GM advanced engine technology. GM Powertrain's current lineup reinforces GM's commitment to reducing emissions and improving the efficiency and performance of its internal combustion engines, automatic transmissions and hybrid systems.

Fuel-saving engine technology options include diesel power with the Duramax 6.6L V8 Turbo, innovative direct injection (see right), Active Fuel Management[™], Variable Valve Actuation and Variable Valve Timing (VVT).

In addition to improving engine efficiency, GM has a broad portfolio of advanced six-speed automatic transmissions to increase overall powertrain performance. GM six-speed automatic transmissions use a wide gear ratio spread to improve both performance and fuel economy over traditional four-speed automatics.



SPARK IGNITION DIRECT INJECTION (SIDI)

GM continuously strives to achieve maximum engine performance and efficiency from every droplet of fuel. Direct injection has been used successfully in diesel engines for many years. The application of this technology to gasoline engines is termed Spark Ignition Direct Injection (SIDI).



With direct injection, the fuel is injected directly into the cylinders. Vaporization of the fuel within the cylinder lowers the temperature of the air and fuel mixture which reduces engine knock. Less knock allows increased compression ratio, which in turn increases peak engine power and improves overall fuel efficiency.

GM direct injection engines include:

- Ecotec 2.0L turbo 4-cylinder
- Ecotec 2.4L 4-cylinder
- 3.0L V6
- 3.6L V6



CHEVY VOLT LAUNCH TARGETED FOR 2010

The Extended-Range Electric Vehicle that is redefining the automotive world is no longer just a rumor. In fact, its propulsion system is so revolutionary, it's unlike any other vehicle or electric car that's ever been introduced.

Chevy Volt is designed to move more than 75 percent of America's daily commuters without a single drop of gas.* That means for someone who drives less than 40 miles per day, Chevy Volt will use zero gasoline and produce zero tailoipe emissions.**

Chevy Volt. Fully charged 2010.

- * Source Vol. 3, Issue 4, Oct. 2003 Omnistats U.S. Dept. of Transportation, Bureau of Transportation Statistics.
- ** Assumes fully charged battery. Actual range may vary depending on driving habits and conditions. Vehicle features and performance capabilities subject to change without notice.



GENERAL MOTORS — DRIVING CHANGE WITH ADVANCED TECHNOLOGIES AND ALTERNATIVE FLIFLS

As you consider the possibility of adding alternative fuel vehicles to your fleet, consider GM's leadership role in developing vehicles capable of using alternative fuel sources.

Consider these GM facts:

- Wide availability of E85 Ethanol capabilities
- GM's Duramax diesel engines are bio-diesel compatible

E85 ETHANOL

FlexFuel vehicles are helping provide a choice

Energy demands have increased the focus on reducing our dependence on petroleum. You should have the ability to choose an alternative. GM provides that choice by offering many different FlexFuel vehicle models that can run on gasoline, E85 or any combination of the two. With more than 4 million FlexFuel vehicles on the road in the United States, and many more to come, GM is enabling the potential of ethanol to meet our nation's increasing energy needs — today and tomorrow.

Why should we choose to fuel with E85?

E85 ethanol is a mostly renewable biofuel that consists of 85% ethanol and 15% gasoline. It can be made from biomaterial like U.S.-grown crops and waste; and it's cleaner-burning, which can help lower greenhouse gases.



What's next for E85?

E85 is already one of the best near-term solutions, and its potential is just starting to be realized. Studies show that by 2030 ethanol can replace up to 35% of U.S. petroleum use. Prospects are looking bright as breakthroughs in ethanol technology are happening every day. Ever dream that one day garbage could fuel your vehicle?

Where is it?

Because GM FlexFuel vehicles can run on E85, you can choose the fuel that's best for you at more than 1,900 E85 service stations nationwide. That number is growing. Go to www.gmfleet.com/afv to see if there is a station near you.

2011 GM VEHICLES WITH FLEXFUEL CAPABILITY

See specific vehicles sheets for engine availability.

Buick	Lucerne
	Regal
Cadillac	Escalade
	Escalade ESV
	Escalade EXT
Chevrolet	Avalanche
	Caprice PPV
	Equinox
	Express
	HHR
	Impala/Impala Police
	Malibu
	Silverado
	Suburban
	Tahoe/Tahoe Police
GMC	Savana
	Sierra
	Terrain
	Yukon/Yukon Denali

B20 BIODIESEL

Starting in 2011, all GM Duramax 6.6L Turbo Diesel engines will have biodiesel capability standard. That means fuel-grade biodiesel (B20 or up to 20% biodiesel) — produced to strict industry standards — can be used.

GM Heavy-Duty pickups and full-size vans with the Duramax 6.6L turbo diesel V8 comply with regulations that require the reduction of nitrogen oxide and hydrocarbons by more than 50%, and particulate matter by 90%. Advanced technology and the use of Ultra-Low Sulfur Diesel fuel are combined to deliver the power and torque demanded by commercial customers.

2011 GM VEHICLES WITH BIODIESEL CAPABILITY

See specific vehicles sheets for engine availability.

Chevrolet	Silverado HD Express
GMC	Sierra HD Savana

For more information, please visit our website at www.gmfleet.com/afv.

With more than 4 million FlexFuel vehicles on the road, GM is the leader in E85 technology.



Yukon XL/Yukon XL Denali

HYBRID VEHICLES INTRODUCTION

HYBRID VEHICLES HELP GM IMPROVE FUEL ECONOMY, REDUCE EMISSIONS

With improved fuel efficiency and fewer emissions, GM hybrids are helping to fulfill many fleet requirements.

These full-size Hybrid models use a patented, two-mode, full-hybrid technology that is optimized for both city and highway driving, for a significant fuel consumption improvement over non-hybrid versions. For example, the Silverado 1500 2WD Hybrid offers 40% better city, and 29% better combined mileage than the comparable non-hybrid model.

GM's Two-Mode Hybrid system operates on engine power, electric power, or a combination of both. A sophisticated control module determines the amount of power required at a given moment and seamlessly selects the appropriate operating mode. The system uses regenerative braking to recapture energy naturally lost during braking and coasting so it can be used at a later time.

In Hybrid Mode 1, used mainly at low speeds with light loads, GM two-mode hybrids can operate using electric power alone, supplied by the onboard 300-volt battery. Mode 1 can also use just engine power or a combination of electric and engine power. Fuel consumption is reduced in stop-and-go traffic by operating on electric power alone when your vehicle is stopped, seamlessly restarting when you accelerate.

In Hybrid Mode 2, used as vehicle demands increase in both city and highway driving, electric power supplements the engine to improve fuel economy. Fuel consumption is reduced by providing some of the needed power from the battery, allowing the 6.0L V8 engine to run more efficiently.

A 300-volt battery pack is larger than a typical battery, but fits in without compromising passenger space. No plug-in is required.

2011 GM HYBRID VEHICLES

See specific vehicles sheets for details.

2010 EPA	
estimated MPG	
(city/highway)	

		(oity/ingiiway)
Cadillac	Escalade	21/22
Chevrolet	Silverado 1500	21/22
	Tahoe	21/22
GMC	Sierra 1500	21/22
	Yukon	21/22
	Yukon Denali	21/22



For details on these vehicles, please see the Hybrid section of this guide.



GM has the only hybrid pickup on the market — with 40% better city and 29% better combined fuel economy than the Tundra or F150.







REIMBURSEMENT PROGRAM WITH ONSTAR®

For seniors, people with disabilities, and their caregivers.











GIVING YOU THE ABILITY TO GET THERE AND THE CONFIDENCE TO GO.

Table of Contents

GET UP TO \$1,000, PLUS TWO ADDITIONAL YEARS OF STANDARD ONSTAR SERVICE AT NO ADDITIONAL COST!*



In today's world, the importance of freedom and mobility cannot be overstated. That's why GM Mobility and OnStar have teamed up to bring GM customers with unique transportation needs a special offer that will add greater mobility, security, and freedom to their lives.

Through the GM Mobility Reimbursement Program, customers who purchase or lease a new 2010 or 2011 Chevrolet, Buick, GMC or Cadillac vehicle can receive **up to \$1,000*** in reimbursement (\$1,200 on Chevy Express and GMC Savana) toward the cost of eligible adaptive equipment installed (or reinstalled) on their new vehicle.

In addition, customers of GM vehicles equipped with OnStar may also qualify for **two additional years*** **of standard OnStar service** at no additional cost.

TO GET AN APPLICATION OR TO LEARN MORE, VISIT US ONLINE AT GMMOBILITY.COM OR CALL 1-800-323-9935.

CHEVROLET

BUICK

GMC

CADILLAC

*Limit \$1,000 per vehicle (\$1,200 for Chevy Express and GMC Savana). See GM Mobility Reimbursement Program Application for complete program details, limitations, and eligibility. Some GM Mobility adaptive equipment may require a physician's validation. General Motors does not assume responsibility for the quality, safety, or efficiency of aftermarket adaptive equipment or installation and cannot guarantee that such modifications comply with all applicable safety standards. Except for OnStar TTY equipment and safety belt extenders, equipment available from General Motors (i.e., regular production options and GM Accessories) is not eligible for reimbursement. This includes, but is not limited to, assist steps/running boards. General Motors reserves the right to modify or terminate this program without notice. The marks of General Motors, its divisions, slogans, emblems, vehicle model names, vehicle body designs, and other marks appearing in this advertisement are the trademarks and/or service marks of General Motors, its subsidiaries, affiliates, or licensors. ©2010 General Motors. Buckle up, America!

Table of Contents

GM Mobility has teamed up with OnStar, a safety and security service, to make sure help is there when you need it most. Available on most GM models, OnStar features include:

- A link to Emergency Services
- Automatic Crash Response²
- Roadside Assistance³
- Remote Door Unlock4
- And more

For more information about OnStar, call 1-888-4ONSTAR or visit onstar.com.



- 1 Call 1-888-40NSTAR/1-888-466-7827 (TTY 1-877-248-2080) or visit onstar.com for details and system limitations.
- 2 OnStar acts as a link to existing emergency service providers. Visit onstar.com for vehicle availability, details and system limitations.
- 3 Roadside service provided by Cross Country.
- 4 Remote Door Unlock success varies with conditions. Services vary by model and model year.



10CRDMOBINS01



OnStar®¹ is the in-vehicle safety and security system created to help protect your drivers on the road.

PEACE OF MIND.

It's what you get when you have OnStar-equipped vehicles in your fleet. It's a good feeling to know that whatever your drivers encounter on the road, OnStar can be there to provide the human connection to the help they need. They only have to push one button to be connected to a highly trained Advisor. And if they are involved in a crash, OnStar can automatically connect to their vehicle. Whether your driver needs help in an emergency or directions to their next customer's location, we're just a button press away.

SAVE TIME AND MONEY.

OnStar can help you do both. With security services such as Remote Door Unlock and Roadside Assistance, we help your drivers get back on the road quickly. And Stolen Vehicle Assistance provides additional protection for your fleet investment.



NEW FOR 2011 MODELS! All 2011 MY OnStarequipped vehicles, except Cadillac, come with six months of Directions & Connections® standard. All Cadillac models come with one year of the Directions & Connections Plan.

OnStar is available on these 2011 models:



Avalanche
Aveo
Camaro
Colorado
Corvette
Cruze
Equinox
Express
HHR
Impala
Malibu
Silverado
Suburban
Tahoe

Traverse



Enclave LaCrosse Lucerne Regal

Acadia
Canyon
Savana
Sierra
Sierra Denali
Terrain
Yukon
Yukon Denali
Yukon XL



CTS DTS Escalade Escalade ESV Escalade EXT SRX STS

Visit onstar.com/fleet for details.

1 OnStar acts as a link to existing emergency service providers. Visit onstar.com for coverage map, details and system limitations. Visit onstar.com for vehicle availability, details, and system limitations. Services vary by model and conditions. ©2010 OnStar. All rights reserved.



New packaging for 2011 model year vehicles

Directions & Connections is now standard for six months on all 2011 model year vehicles (12 months on Cadillac).

OnStar Services

HOW TO FIND THE SERVICE PLAN THAT'S RIGHT FOR YOU.





After t	he first year, you can renew your OnStar¹ service for as low as \$18.95/month.	2500	Ca.
	Automatic Crash Response In a crash, built-in sensors can automatically alert an OnStar Advisor who is immediately connected into your car to see if you need help.	•	•
	Emergency Services One push of the red emergency button gives you a priority connection to an Advisor who can direct emergency service providers to you.	•	•
	Crisis Assist During severe weather and other natural disasters, OnStar can provide evacuation routes, shelter locations, updates and a connection to loved ones.	•	•
	Stolen Vehicle Assistance We use GPS technology to provide authorities with the exact location of your stolen vehicle to help recover it. On select '09 and newer vehicles, the Advisor can further assist authorities with Stolen Vehicle Slowdown® and send a remote signal to slow down a stolen vehicle.	•	•
	Remote Door Unlock If you're locked out, a quick call connects you to an Advisor, who can send a remote signal that usually unlocks your doors within minutes.	•	•
	Roadside Assistance If you're stranded or out of gas or if you have a flat tire, push the blue OnStar button and an Advisor can direct a nearby service provider to your exact location.	•	•
	Remote Horn and Lights If you can't locate your vehicle, an Advisor can help you find it by sending a remote signal to sound your horn and flash your lights.	•	•
N N	OnStar Turn-by-Turn Navigation Even when you kind of know the way, you can know for sure with voice-guided directions to your destination.		•
	Hands-Free Calling A wireless service built into OnStar-equipped vehicles, in case your cell phone is unavailable or out of range or has a low battery.	•	•
	Vehicle Diagnostics Every month, your vehicle can run automatic checks of your engine, transmission, antilock brakes and more, and email you the results.	•	•

OnStar Business Vehicle Manager

YOUR FLEET MANAGEMENT SOLUTION.

Each month, vehicles enrolled in OnStar Business Vehicle Manager (BVM) automatically send OnStar the current odometer reading, oil life, and any open recalls. Two consolidated reports (summary, detail by VIN) are sent to participating fleets each month. To receive BVM, fleets must order code RFA. RFA is a no-additional-charge option.

The benefits of BVM include:

- Timely and optimal maintenance
- Reduction of unnecessary maintenance costs
- Accurate vehicle mileage logs

OnStar Factory Option Packages For Fleet			
Package Description*	Option Code*	Package Price*	
One additional year of Safe & Sound (18-month total, 24-month total for Cadillac)	R8G	\$199	
Two additional years of Safe & Sound (30-month total, 36-month total for Cadillac)	R8W	\$359	
30 additional months of Safe & Sound (36-month total)	R8P	\$429	
One additional year of Directions & Connections (18-month total, 24-month total for Cadillac)	R8Y	\$299	
Two additional years of Directions & Connections (30-month total, 36-month total for Cadillac)	R8Z	\$549	
OnStar Business Vehicle Manager requires: Signed Fleet Master Agreement; and RFA CODE MUST BE ORDERED TO RECEIVE SERVICE.	RFA Requires UE1	N/C	

^{*}Plus tax. Prices/packages subject to change.





EVERYTHING WORTH LISTENING TO IS ON XM.



EXPERIENCE XM FOR 3 TRIAL MONTHS. PLUS, A PURCHASED SUBSCRIPTION CAN BE TRANSFERRED BETWEEN XM-EQUIPPED GM VEHICLES.

- Purchase GM fleet vehicles with factory-installed XM® and give your drivers the programming variety that will keep them happy and productive.
- XM brings you more of what you love with every imaginable kind of music, sports from all over the country, engaging news and talk, great comedy, instant traffic and weather (in 22 metro areas) and more.
- XM NavTraffic® works with the vehicle's navigation system to display construction, road closures and accidents so you can get to your destination faster. Learn more at xmnavtraffic.com.
- The Best of SIRIUS** includes every NFL game, every NASCAR® race, two dedicated Howard Stern channels, Martha Stewart, college sports and a lot more.
- Different price plans are available after the 3-month trial. Choose the one that's right for you.
- Get the full XM story at gm.xmradio.com.





















*Required XM Radio and XM NavTraffic subscriptions sold separately by XM after the first 90 days. Available only in the 48 contiguous United States and District of Columbia. Visit gm.xmradio.com for details. 2010 SIRIUS XM Radio Inc. SIRIUS, XM and all related marks and logos are trademarks of SIRIUS XM Radio Inc. and its subsidiaries. All other marks, channel names and logos are the property of their respective owners. All rights reserved. NASCAR® is a registered trademark of the National Association for Stock Car Auto Racing, Inc. NHL and the NHL Shield are registered trademarks of the National Hosby League. ®NHL 2010. All NHL logos and marks depicted herein and mark not be reproduced without prior written consent of NHL Enterprises, L.P., All rights reserved. @2010 NFL Properties LLC. All NFL-related trademarks of the National Football League, all other marks and logos are the property of their respective owners. All rights reserved. Major League Baseball trademarks and copyrights are used with permission of Major League Baseball Properties, Inc. Elvis Radio logo ® EPE Reg. U.S. Pat & TM off. Channels that may include frequent explicit language or mature programming are indicated with an XL on the channel lineup; call XM Listener Care at 1-800-XM-Radio for channel-blocking options and ask about our Family Friendly Packages. XM NavTraffic available only in select markets. For more information, see xmradio.com/navtraffic. @2010 General Motors. All rights reserved.

**Additional fee is \$4.04 per month and is prorated based on the days remaining in trial

CHEVY BUICK GMC CADILLAC



SMALL & COMPACT CAR

Chevrolet Aveo/Cruze/ Volt Dodge Caliber Ford Fiesta/Focus Honda Civic/Fit/Insight Hyundai Accent/Elantra Kia Rio/Soul/Forte Mazda3 MINI Cooper Mitsubishi Lancer Nissan Sentra/Versa/ Cube Scion tC/xD Subaru Impreza Suzuki Kizashi/SX4 Toyota Corolla/Matrix/ Yaris/Prius Volkswagen Beetle/ GTI/Jetta/Golf/EOS

MIDSIZE & LARGE

Buick LaCrosse Chevrolet Impala/ Malibu

Dodge Avenger/ Charger Ford Taurus/Fusion Honda Accord Hvundai Azera/Sonata/ Genesis Sedan Kia Optima Mazda6 Mercury Grand Marguis/ Milan Mitsubishi Galant Nissan Altima/Maxima Subaru Legacy/ Outback Toyota Avalon/Camry/ Venza Volkswagen Passat/CC

Chrysler 300/Sebring

LUXURY

Buick Lucerne/Regal Cadillac CTS/DTS/STS

Aston Martin Bentley Arnage/Azure/ Brooklands/Flying Spur/Mulsanne Acura RL/TL/TSX Audi A3/A4/A6/A8 BMW 1-, 3-, 5-, 7-Series Fisker Karma Hvundai Equus Infiniti G/M Jaguar XF/XJ Lexus ES/GS/IS/LS Lincoln Town Car/ MKZ/MKS Maserati Quattroporte Mavbach Mercedes-Benz CLK/ C-. CL-. CLS-. E-. S-Class Porsche Panamera Rolls Royce Saab 9-3/9-5 Volvo C30/S40/S60/ S80/V50/V70/C70

SPORT

Chevrolet Camaro/ Corvette Acura ZDX Aston Martin Audi TT/R8/A5/S4/S5 BMW Z4. 6-Series Dodge Challenger/Viper Ferrari Ford Mustana Hvundai Genesis Coupe Jaguar XK Lamborghini Lexus SC Lotus Elise/Exige/Evora Maserati GranTurismo Mazda MX-5 Miata/RX-8 Mercedes-Benz SI K/ SLR/SL-Class Mitsubishi Eclipse Nissan 370Z/GT-R Porsche 911/Boxster/ Cayman

SPORT UTILITY

Buick Enclave
Cadillac Escalade/SRX
Chevrolet Equinox/
Tahoe/Suburban/
Traverse
GMC Acadia/Terrain/
Yukon/Yukon XL

Ford Edge/Escape/ Expedition/ Expedition EL/ Explorer/Flex/ SportTrac Honda CR-V/Element/ Pilot/Crosstour Hyundai Santa Fe/ Tucson/Veracruz Infiniti EX/FX/QX Jeep Commander/ Compass/Grand Cherokee/Liberty/ Patriot/Wrangler Kia Sportage/Sorento/ Borrego Land Rover LR2/LR4/ Range Rover/ Range Rover Sport Lexus GX/LX/RX Lincoln MKX/MKT/ Navigator/ Navigator L Mazda CX-7/CX-9/ Tribute Mercedes-Benz G-. GL-. GLK-. M-. R-Class Mercury Mariner/ Mountaineer Mitsubishi Outlander/ Endeavor Nissan Armada/ Murano/Pathfinder/ Xterra/Roque Porsche Cavenne Subaru Tribeca/ Forester Suzuki Grand Vitara

Tovota 4Runner/

FJ Cruiser/Highlander/ Land Cruiser/RAV4/

Seguoia/4Runner

Volvo XC60/XC70/XC90

VW Touareg/Tiguan/

Routan

Acura MDX/RDX/ZDX

Dodge Journey/Nitro

Audi Q5/Q7

BMW X3/X5/X6

MPV

Chevrolet HHR

Kia Rondo Mazda5 Scion xB

MEDIUM PICKUPS

Chevrolet Colorado GMC Canyon Dodge Dakota Ford Ranger Honda Ridgeline Nissan Frontier Suzuki Equator Toyota Tacoma

FULLSIZE PICKUPS

Cadillac Escalade EXT Chevrolet Avalanche/ Silverado 1500/ 2500HD/3500HD GMC Sierra 1500/ 2500HD/3500HD Dodge Ram 1500/ 2500/3500 Ford F-150 Ford SuperDuty F250/F350 Nissan Titan Toyota Tundra

PASSENGER VAN

Chevrolet Express GMC Savana

Chrysler Town &
Country
Dodge Caravan
Ford E-Series
Honda Odyssey
Kia Sedona
Toyota Sienna
Volkswagen Routan

CARGO VAN

Chevrolet Express GMC Savana Dodge Grand Caravan Ford F-Series

BUICK			
	FWD Crossover	AWD Crossover	
Enclave	4R14526	4V14526	
	FWD Sedan	AWD Sedan	
LaCrosse CX	4GE69	_	
LaCrosse CXL	4GM69	4GG69	
LaCrosse CXS	4GT69	-	
		Sedan	
Lucerne CX		4HP69	
Lucerne CXL		4HD69	
Lucerne Super		4HF69	
Regal CXL		Sedan 4GL69	
_		TOLOG	
CADILLAC	Sedan	Wogon	Cours
CTC 2 OL DWD		Wagon	Coupe
CTS 3.0L RWD CTS 3.0L AWD	6DM69	6DM35 6DG35	
	6DG69		
CTS 3.6L RWD	6DP69	6DP35	6DP47
CTS 3.6L AWD	6DH69	6DH35	6DH47
CTS-V	6DN69	-	6DN47
		Sedan	
DTS		6KD69	
DTS Funeral Coach		6KH69	
DTS Coachbuilder Limousine		6KJ69	
DTS Livery Package		6KD69	
2.0 =.101 J 1 uonugo			
	RWD	AWD	
Escalade	6C10706	6K10706	
Escalade Hybrid	6C10706	6K10706	
Escalade ESV	6C10906	6K10906	
Escalade EXT	-	6K10936	
	FWD	AWD	
SRX	6NG26	6NL26	
070.110	RWD	AWD	
STS V6	6DW29	6DW29	
CHEVROLET			
	RWD Full-Size Pickup	4WD Full-Size Pickup	
Avalanche	CC10936	CK10936	
	4-door	Aveo5	
Aveo LS	1TD69	1TD48	
Aveo 1LT	1TD69	1TD48	
Aveo 2LT	1TG69	1TG48	
		Coupe	
Camaro LS		1EE37	
Camaro 1LT		1EF37	
Camaro 2LT		1EH37	
Camaro 1SS		1ES37	
Camaro 2SS		1ET37	
	RWD Midsize Pickup	4WD Midsize Pickup	
Colorado Regular Cab	CS15403	CT15403	
Colorado Regular Cab	CS15403 CS15653		
Colorado Extended Cab Colorado Crew Cab		CT15653	
	CS15643	CT15643	
Colorado Chassis Cab	CS15603	CT15603	
	Coupe	Convertible	Z06
Corvette	1YY07	1YY67	1YY87
Corvette ZR1	1YY87		

5-110	FWD Compact SUV	AWD Compact SUV	
Equinox LS	1LF26	1LG26	
Equinox LT	1LH26	1LK26	
Equinox LTZ	1LJ26	1LM26	
	Regular Wheelbase	Extended Wheelbase	
Express Passenger Van 1500 RWD	CG13406	_	
Express Passenger Van 1500 AWD	CH13406	_	
Express Passenger Van 2500 RWD	CG23406	_	
Express Passenger Van 3500 RWD	CG33406	CG33706	
Express Cargo Van 1500 RWD	CG13405	_	
Express Cargo Van 1500 AWD	CH13405	_	
Express Cargo Van 2500 RWD	CG23405	CG23705	
Express Cargo Van 3500 RWD	CG33405	CG33705	
	400 in unbankana	159-in, wheelhase	477 in subselless
Turning Cutouser Van	139-in. wheelbase	100 111100	177-in. wheelbas
Express Cutaway Van	CG33503	CG33803	CG33903
	Crossover	Panel	
HHR LS	1AT46	1AT26	
IHR LT	1AS46	1AS26	
		Sedan	
mpala LS		1WB19	
mpala LT		1WT19	
mpala LTZ		1WU19	
mpala Police		1WS19	
		Sedan	
Malibu LS		1ZG69	
Malibu 1LT		1ZH69	
Valibu 2LT		1ZJ69	
Malibu LTZ		1ZK69	
	RWD Full-Size Pickup	4WD Full-Size Pickup	
Silverado 1500 Regular Cab Standard Box	CC10703	CK10703	
Silverado 1500 Regular Cab Long Box	CC10903	CK10903	
Silverado 1500 Extended Cab Standard Box	CC10753	CK10753	
Silverado 1500 Extended Cab Long Box	CC10953	CK10953	
Silverado 1500 and Hybrid Crew Cab Short Box	CC10543	CK10543	
Silverado 2500HD Regular Cab Long Box	CC20903	CK20903	
Silverado 2500HD Extended Cab Standard Box	CC20753	CK20753	
Silverado 2500HD Extended Cab Long Box	CC20953	CK20953	
Silverado 2500HD Crew Cab Standard Box	CC20743	CK20743	
Silverado 2500HD Crew Cab Long Box	CC20943	CK20943	
Silverado 3500HD Regular Cab Long Box	CC30903	CK30903	
Silverado 3500HD Extended Cab Long Box	CC30953	CK30953	
Silverado 3500HD Crew Cab Standard Box	CC30743	CK30743	
Silverado 3500HD Crew Cab Long Box	CC30943	CK30943	
RW	/D Full-Size Chassis Cab	4WD Full-Size Chassis Cab	
Silverado 3500HD Regular Cab 60-in. CA	CC31003	CK31003	
Silverado 3500HD Regular Cab 84-in. CA	CC31403	CK31403	
Silverado 3500HD Crew Cab 59-in. CA	CC31043	CK31043	
	DWD Full Cine Halla.	AMD Full Cine Della.	
Tahoe and Tahoe Hybrid	RWD Full-Size Utility CC10706	4WD Full-Size Utility CK10706	
fahoe Police	CC10706	UN10700	
ande Police ahoe Special Services	0010700	CK10706	
	CC1000c	***************************************	
Suburban 1500 Suburban 2500	CC10906 CC20906	CK10906 CK20906	
DUDUI DAIT 2000	UUZU9Ub	UNZU9U0	
	FWD Crossover	AWD Crossover	
Fraverse Fraverse	CR14526	CV14526	

GMC			
	FWD Crossover	AWD Crossover	
Acadia	TR14526	TV14526	
	RWD Midsize Pickup	4WD Midsize Pickup	
Canyon Regular Cab	TS15403	TT15403	
Canvon Extended Cab	TS15653	TT15653	
Canyon Crew Cab	TS15643	TT15643	
Canyon Chassis Cab	TS15603	TT15603	
	Regular Wheelbase	Extended Wheelbase	
Savana Passenger Van 1500	TG13406	-	
Savana Passenger Van 1500	TH13406	_	
Savana Passenger Van 2500	TG23406	_	
Savana Passenger Van 3500	TG33406	TG33706	
Savana Cargo Van 1500	TG13405	-	
Savana Cargo Van 1500	TH13405		
Savana Cargo Van G2500 RWD	TG23405	TG23705	
Savana Cargo Van G3500 RWD	TG33405	TG33705	
· ·	400 '	450 '	477 '
0	139-in. wheelbase	159-in. wheelbase	177-in. wheelbas
Savana Cutaway Van	TG33503	TG33803	TG33903
	RWD Full-Size Pickup	4WD Full-Size Pickup	
Sierra 1500 Regular Cab Standard Box	TC10703	TK10703	
Sierra 1500 Regular Cab Long Box	TC10903	TK10903	
Sierra 1500 Extended Cab Standard Box	TC10753	TK10753	
Sierra 1500 Extended Cab Long Box	TC10953	TK10953	
Sierra 1500, Denali, Hybrid Crew Cab Short Box	TC10543	TK10543	
Sierra 2500HD Regular Cab Long Box	TC20903	TK20903	
Sierra 2500HD Extended Cab Standard Box	TC20753	TK20753	
Sierra 2500HD Extended Cab Long Box	TC20953	TK20953	
Sierra 2500HD Crew Cab Standard Box	TC20743	TK20743	
Sierra 2500HD Crew Cab Long Box	TC20943	TK20943	
Sierra 3500HD Regular Cab Long Box	TC30903	TK30903	
Sierra 3500HD Extended Cab Long Box	TC30953	TK30953	
Sierra 3500HD Crew Cab Standard Box	TC30743	TK30743	
Sierra 3500HD Crew Cab Long Box	TC30943	TK30943	
RI	VD Full-Size Chassis Cab	4WD Full-Size Chassis Cab	
Sierra 3500HD Regular Cab 60-in. CA	TC31003	TK31003	
Sierra 3500HD Regular Cab 84-in. CA	TC31403	TK31403	
Sierra 3500HD Crew Cab 59-in. CA	TC31043	TK31043	
	TWD Compact CIIV	AWD Compact CITY	
Terrain SLE-1	FWD Compact SUV TLF26	AWD Compact SUV TLG26	
Terrain SLE-1 Terrain SLE-2 and SLT-1	TLH26	TLK26	
Terrain SLT-2			
ICHAIN SLI-Z	TLJ26	TLM26	
	2WD Full-Size Utility	4WD Full-Size Utility	
Yukon and Yukon Hybrid	TC10706	TK10706	
Yukon Denali	TC10706	TK10706	
Yukon XL 1500	TC10906	TK10906	
Yukon XL Denali 1500	TC10906	TK10906	
Yukon XL 2500	TC20906	TK20906	
Yukon XL Denali 2500	TC20906	TK20906	

These are EPA-estimated gasoline mileage figures for 2010. NL = Not listed. For the latest information, go to fueleconomy.gov.

Model	Engine	City	Highway
BUICK			
Enclave	3.6L V6 FWD	17	24
	3.6L V6 AWD	16	22
LaCrosse	3.0L V6 FWD	17	26
	3.0L V6 AWD	16	25
	3.6L V6	17	27
Lucerne	3.9L V6	17	26
	4.6L V8	15	22

CADILLAC			
CTS	3.0L V6 RWD	18	27
	3.0L V6 AWD	18	26
	3.6L V6 Manual RWD	16	25
	3.6L V6 Auto RWD	18	27
	3.6L V6 AWD	18	27
Wagon	3.0L V6 RWD	18	27
	3.0L V6 AWD	18	26
	3.6L V6 RWD	18	26
	3.6L V6 AWD	18	26
CTS-V	6.2L V8 Manual SC	14	19
	6.2L V8 Auto SC	12	18
DTS	4.6L V8 275 hp	15	23
	4.6L V8 292 hp	15	22
Escalade	6.2L V8 RWD	12	16
	6.2L V8 AWD	12	15
Hybrid	6.0L V8	21	22
ESV	6.2L V8 RWD	12	16
SRX	3.0L V6 FWD	18	25
J.L.X	3.0L V6 AWD	17	23
OTO	O CL VC DWD	10	07
STS	3.6L V6 RWD	18	27
	3.6L V6 AWD	18	27
	4.6L V8 RWD	15	24
	4.6L V8 AWD	15	22

Model	Engine	City	Highway
CHEVROLET			
Avalanche	5.3L V8 2WD	15	21
	6.2L V8 2WD	12	19
Aveo/Aveo5	1.6L 4-cyl. Manual	27	35
	1.6L 4-Cyl. Auto	25	34
Camaro	3.6L V6 Manual	17	29
	3.6L V6 Auto	18	29
	6.2L V8 Manual	16	24
	6.2L V8 Auto	16	25
Cobalt	2.2L 4-cyl. Manual	25	35
	2.2L 4-cyl. Auto	24	33
	2.0L 4-cyl. Turbo Manual	22	30
XFE	2.2L 4-cyl. Manual	25	37
Colorado	2.9L 4-cyl. 2WD Manual/Auto	18	25
	2.9L 4-cyl. 4WD Manual	18	24
	2.9L 4-cyl. 4WD Auto	17	23
	3.7L 5-cyl. 2WD/4WD	17	23
	5.3L V8 2WD	15	20
	5.3L V8 4WD	14	19
Crew Cab	2.9L 4-cyl. 2WD Manual/Auto	18	25
	3.7L 5-cyl. 2WD	17	23
	3.7L 5-cyl. 4WD	16	21
	5.3L V8 2WD	15	20
Chassis Cab	3.7L 5-cyl. 2WD	15	20
	3.7L 5-cyl. 4WD	16	21
	5.3L V8 4WD	14	19
Corvette	6.2L V8 Manual	16	26
	6.2L V8 Auto	15	25
	7.0L V8 Manual	15	24
	6.2L V8 SC Manual	14	20
Equinox	2.4L 4-cyl. FWD	22	32
-	2.4L 4-cyl. AWD	20	29
	3.0L V6 FWD	17	25
	3.0L V6 AWD	17	24

Model	Engine	City	Highway
Express	5.3L V8 2WD	13	17
	5.3L V8 AWD	13	17
Cargo	4.3L V6 2WD	15	20
	5.3L V8 2WD	13	18
	5.3L V8 AWD	13	17
Cutaway	5.3L V8 2WD	13	17
	5.3L V8 AWD	13	17
HHR	2.2L 4-cyl. Manual	22	32
	2.2L 4-cyl. Auto	22	30
	2.4L 4-cyl. Manual	22	30
	2.4L 4-cyl. Auto	22	30
	2.0L 4-cyl. Turbo Manual	21	29
	2.0L 4-cyl. Turbo Auto	19	29
Impala	3.5L V6	18	29
•	3.9L V6	17	27
Malibu	2.4L 4-cyl.	22	33
	3.5L V6	19	29
	3.6L V6	17	26
Silverado 1500	4.3L V6 2WD	15	20
011101440 1000	4.3L V6 4WD	14	18
	4.8L V8 2WD	14	19
	4.8L V8 4WD	13	18
	5.3L V8 2WD	15	21
	5.3L V8 4WD	15	21
	6.2L V8 2WD	13	19
	6.2L V8 4WD	12	19
Hybrid	6.0L V8 2WD	21	22
TIYDITU	6.0L V8 4WD	21	22
XFE	5.3L V8 2WD	15	22
Suburban	5.3L V8 2WD	15	21
Junuinali	6.2L V8 2WD	12	19
	0.2L V8 ZWD	12	19
Tahoe	5.3L V8 2WD	15	21
	5.3L V8 4WD	15	21
Hybrid	6.0L V8 2WD	21	22
	6.0L V8 4WD	21	22
Traverse	3.6L V6 2WD	17	24
	3.6L V6 AWD	16	23

Model	Engine	City	Highwa
GMC			
Acadia	3.6L V6 2WD	17	24
	3.6L V6 AWD	16	23
Canyon	2.9L 4-cyl. 2WD Manual/Auto	18	25
	2.9L 4-cyl. 4WD Manual	18	24
	2.9L 4-cyl. 4WD Auto	17	23
	3.7L 5-cyl. 2WD/4WD	17	23
	5.3L V8 2WD	15	20
	5.3L V8 4WD	14	19
Crew Cab	2.9L 4-cyl. 2WD Manual/Auto	18	25
	3.7L 5-cyl. 2WD	17	23
	3.7L 5-cyl. 4WD	16	21
Chassis Cab	3.7L 5-cyl. 2WD	15	20
	3.7L 5-cyl. 4WD	16	21
	5.3L V8 4WD	14	19
Savana	5.3L V8 2WD	13	17
	5.3L V8 AWD	13	17
Cargo	4.3L V6 2WD	15	20
	5.3L V8 2WD	13	18
	5.3L V8 AWD	13	17
Cutaway	5.3L V8 2WD	13	17
	5.3L V8 AWD	13	17
Sierra 1500	4.3L V6 2WD	15	20
5.6.1.4.1000	4.3L V6 4WD	14	18
	4.8L V8 2WD	14	19
	4.8L V8 4WD	13	18
	5.3L V8 2WD	15	21
	5.3L V8 4WD	15	21
	6.2L V8 2WD	13	19
	6.2L V8 4WD	12	19
Hybrid	6.0L V8 2WD	21	22
,	6.0L V8 4WD	21	22
XFE	5.3L V8 2WD	15	22

Model	Engine	City	Highway
Yukon	5.3L V8 2WD	15	21
	5.3L V8 4WD	15	21
Hybrid	6.0L V8 2WD	21	22
	6.0L V8 4WD	21	22
Yukon XL	5.3L V8 2WD	15	21
	6.2L V8 2WD	14	20
	6.2L V8 4WD	14	20
Yukon Denali	6.2L V8 AWD	13	20

PASSENGER CAR ASSEMBLY PLANT ASSIGNMENT

Assembly Location	Division	Brand
Bowling Green	CHEVROLET	CORVETTE
Detroit/Hamtramck	BUICK CADILLAC CHEVROLET	LUCERNE DTS VOLT
Fairfax	CHEVROLET BUICK	MALIBU LACROSSE
Lansing Grand River	CADILLAC CADILLAC	STS CTS
Lordstown	CHEVROLET	CRUZE
Oshawa 1	CHEVROLET	CAMARO
Oshawa 2	CHEVROLET	IMPALA
Russelsheim	BUICK	REGAL
San Luis Potosi	CHEVROLET	AVE0

TRUCK ASSEMBLY PLANT ASSIGNMENT

Assembly Location	Division	Brand
Arlington	CHEVROLET	TAHOE SUBURBAN
	GMC	YUKON YUKON XL
	CADILLAC	ESCALADE ESCALADE ESV
Flint	CHEVROLET GMC	SILVERADO SIERRA
Fort Wayne	CHEVROLET GMC	SILVERADO SIERRA
Lansing Delta Township	BUICK CHEVROLET GMC	ENCLAVE TRAVERSE ACADIA

Division	Brand
CHEVROLET	HHR
CADILLAC	SRX
CHEVROLET	COLORADO
GMC	CANYON
CHEVROLET CADILLAC GMC	AVALANCHE SILVERADO ESCALADE EXT SIERRA
CHEVROLET	EXPRESS
GMC	SAVANA
CHEVROLET	EQUINOX
GMC	TERRAIN
	CHEVROLET CADILLAC CHEVROLET GMC CHEVROLET CADILLAC GMC CHEVROLET GMC CHEVROLET



OVERVIEW

Aveo — Chevrolet's entry-level vehicle — is available in the 4-door sedan model or the Aveo5 hatchback model. Both models comfortably seat five, and include plenty of extra features. The Aveo5 interior, with the cargo flexibility of a hatchback, includes up to 37.2 cubic feet of cargo space.4 The fuel-efficient Ecotec 1.6L DOHC engine offers EPA-estimated miles per gallon of 27 city and 35 highway with the manual transmission. Aveo includes standard OnStar® 6-months Directions & Connections Plan² with Turn-by-Turn Navigation⁸ and available XM[®] Radio,³ features that are usually expected in larger, more expensive cars.

NEW FOR 2011

- Cabin air filtration on LT model
- OnStar® 6-months Directions & Connections Plan² with Turn-by-Turn Navigation⁸ (fleet delete available)

MODEL AVAILABILITY

	Aveo 4-door	Aveos Hatchback
LS	1TD69	1TD48
1LT	1TD69	1TD48
2LT	1TG69	1TG48

SPECIFICATIONS (inches unless otherwise stated)

For important legal disclosures, click here to go to last page.

of Lon load long (menes unless otherwise stated)			
Wheelbase	97.6	97.6	
Length	169.7	154.3	
Width	67.3	66.1	
Height	59.3	59.3	
Seating f/r	2/3	2/3	
Head room f/r	39.3/37.4	39.3/37.6	
Shoulder room f/r	53.6/52.8	53.6/52.8	
Leg room f/r	41.3/35.4	41.3/35.4	
Max. cargo vol.4 (cubic feet)	12.4	37.2	
Approx. fuel capacity (gallons)	12	12	

SELECTED STANDARD FEATURES

Safety and Security

- Advanced dual-stage front air bags with Passenger Sensing System¹
- Side-impact air bags¹ for driver and front passenger
- 3-point safety belts, all positions, with front seat height adjustment
- Child security rear door locks
- LATCH (Lower Anchors and Top tethers for CHildren) system
- Daytime Running Lamps
- OnStar® 6-months Directions & Connections Plan² with Turn-by-Turn Navigation⁸ (fleet delete available)
- Tire Pressure Monitoring System⁹

Interior

- Reclining cloth front bucket seats with driver height adjustment
- 60/40 split-folding rear seat; flip-and-fold on Aveo5
- Floor console
- Full instrumentation including tachometer
- Tilt adjustable steering column
- Padded visors with vanity mirrors
- 12-volt power outlet

- AM/FM stereo with digital clock and auxiliary input jack
- Air conditioning (LT)
- Rear-window defogger
- Carpeted floor mats (LT)
- Rear cargo shade (Aveo5)

Mechanical

- Front-wheel drive
- Ecotec II 1.6L DOHC 16-valve 4-cylinder engine with 108 hp and 105 lb.-ft. of torque
- Oil Life Monitoring System
- Electronic throttle control
- 95-amp alternator
- 5-speed manual transmission
- Power front disc/rear drum brakes
- Independent front/semiindependent rear suspension
- Power rack-and-pinion steering
- Stainless steel exhaust system

Exterior

- Variable intermittent front windshield wipers
- Fold-away rearview mirrors
- P185/60R14 all-season tires
- Full bolt-on wheelcovers

SELECTED OPTIONAL FEATURES

- Antilock brake system
- · Leatherette seating surfaces
- Leather-wrapped steering wheel
- Driver Convenience Package includes Driver Information Center and steering wheelmounted audio controls (LT)
- Air conditioning provisions and kit for dealer install (LS)
- Cruise control
- Power and Convenience Package includes Remote Keyless Entry, power door locks, power trunk release, power windows, content theft-deterrent system, power outside mirrors
- Power sunroof
- Audio: CD/MP3 player, 6-speaker premium sound system, XM® Radio³ 3-month trial
- Oil pan heater
- 4-speed automatic transmission with hold control mode
- Front fog lamps
- 15-inch steel or aluminum wheels
- P185/55R15 all-season tires
- Rear spoiler





AVAILABLE EXTERIOR COLORS¹⁵









OVERVIEW

The all-new 2011 Chevrolet Cruze (coming Fall 2010) delivers many features and details that challenge preconceived notions about what a compact car can be in North America. It also confirms Chevrolet's commitment to building refined vehicles using new, small-displacement, four-cylinder engines. Cruze brings a progressive, globally influenced design complemented by quietness, quality and attention to detail.

MODEL AVAILABILITY

	Sedan
Cruze LS	TBD
Cruze LT	TBD
Cruze LTZ	TBD


SPECIFICATIONS (inches unless otherwise stated)

of Lott to the (menes difference)	
Wheelbase	105.7
Length	181.0
Width	70.7
Height	58.1
Seating f/r (max.)	2/3
Head room f/r	39.3/37.9
Shoulder room f/r	54.7/53.9
Leg room f/r	42.3/35.4
Max. trunk vol.4 (cubic feet)	15.4 (with mini-spare)
Approx. fuel capacity (gallons)	15

Cruze offers many features including standard OnStar®2 for 6 months and available XM Radio³, USB port¹8, Bluetooth¹7 and Pioneer sound system.









Safety and Security

- Ten standard airbags¹ including front, front and rear side-impact, head curtain side-impact and front knee
- OnStar® 6-months Directions & Connections Plan² with Turn-by-Turn Navigation®
- Daytime Running Lamps and automatic headlamps
- Tire Pressure Monitoring System⁹
- StabiliTrak® stability enhancement system with traction control and rollover mitigation

Interior

- Front bucket seats with integrated center stack design
- 60/40 split-folding rear seatbacks with fold-down center armrest
- Air conditioning
- Upper instrument panel storage bin
- 3-gauge instrument cluster with Driver Information Center
- Ice Blue LED backlighting
- Remote Keyless Entry

- Power door locks
- Power windows with express-down
- AM/FM stereo with 6 speakers and auxiliary input jack
- 2 auxiliary power outlets

Mechanical

- Front-wheel drive
- 1.8L I-4 engine with 136 hp (LS)
- 1.4L Turbocharged I-4 engine with 138 hp (LT and LTZ)
- 6-speed manual transmission
- Power front disc/rear drum antilock brakes
- Front independent MacPherson and rear Z-link torsion beam suspension
- Electric power rack-and-pinion steering

Exterior

- Accoustic laminated windshield
- 16-inch steel wheels
- P215/50R16 low-rolling resistance tires

SELECTED OPTIONAL FEATURES


- Packages: Connectivity, Connectivity+, Convenience, Convenience+, Appearance
- Audio: USB port¹⁸, XM Radio,³
 Bluetooth[®] wireless technology
 for select phones,¹⁷ Pioneer audio
 system, DVD-basednavigation
 system,¹¹ steering wheel controls
- Seats: leather seating surfaces, heated, 6-way power driver
- Leather-wrapped steering wheel
- Automatic climate control
- Cruise control
- Remote Vehicle Starter System
- Floor mats
- 6-speed automatic transmission
- 16-, 17- or 18-inch aluminum wheels
- Power outside heated rearview mirrors
- Rear park assist
- Sunroof
- · Rear decklid spoiler



Featuring a 1.4L Ecotec turbocharged engine with variable valve timing, the Cruze Eco is designed to be the most fuel-efficient model in the lineup, offering an estimated 40 mpg on the highway (based on GM testing, official EPA estimate not yet available) with the standard six-speed manual transmission.

Specific Eco features enhance its aerodynamics, minimize weight and reduce rolling resistance. The Cruze Eco will be available in the fourth quarter of 2010.

AVAILABLE EXTERIOR COLORS¹⁵





OVERVIEW

The LaCrosse is an entirely modern luxury sedan that combines sculpted design, a luxurious interior, personal technologies and responsive performance. Many features are standard, offering fleet customers a premium midsize sedan that only Buick can provide.

NEW FOR 2011

- 2.4L DOHC 4-cylinder engine with 182 horsepower and 172 lb.-ft. of torque is standard on CX and CXL FWD
- 6-speed automatic transmission with Driver Shift Control standard
- Front performance suspension on CXS
- Variable-ratio electric power steering standard
- Tire repair kit standard
- Rear decklid body-color spoiler standard

MODEL AVAILABILITY

	Sedan
LaCrosse CX	4GB69
LaCrosse CXL FWD	4GM69
LaCrosse CXL AWD	4GG69
LaCrosse CXS	4GT69

SPECIFICATIONS (inches unless otherwise stated)

Ci Zoni io i i i i i i i i i i i i i i i i i	
Wheelbase	111.7
Length	196.9
Width	73.1
Height	59.2
Seating f/r (max.)	2/3
Head room f/r	38.0/37.3
Shoulder room f/r	57.4/56.0
Leg room f/r	41.7/40.5
Max. trunk vol.4 (cubic feet)	13.3 (CX,CL), 12.8 (CXS)
Approx. fuel capacity (gallons)	18 (19 with AWD)

SELECTED STANDARD FEATURES

Safety and Security

- Dual-stage front and head curtain side-impact air bags with Passenger Sensing System¹
- 3-point safety belts, all positions
- Rear child security locks
- OnStar® 6-months Directions & Connections Plan² with Turn-by-Turn Navigation®
- PASS-Key III theft-deterrent system
- Content theft alarm
- Daytime Running Lamps and Twilight Sentinel®
- Tire Pressure Monitoring System⁹
- StabiliTrak® stability enhancement system with full-function traction control
- Antilock brake system with intelligent assist

Interior

- QuietTuning™
- Front bucket seats with 8-way power driver seat
- Floor console
- Single-zone automatic climate control and air filtration system
- Ice Blue ambient lighting
- Cruise control

Full instrumentation including tachometer. Driver Information

- Center, compass
 Remote Keyless Entry
- Tilt/telescoping adjustable steering column
- Programmable power door locks
- AM/FM stereo with CD, XM® Radio³
 3-month trial and digital clock

Mechanical

- Front-wheel drive
- 2.4L 4-cyl. engine with 182 hp (CX, CXL FWD)
- 3.6L V6 with 280 hp (CXL AWD, CXS)
- 6-speed automatic transmission
- Power 4-wheel disc brakes
- 4-wheel independent suspension
- Power electric rack-and-pinion steering

Exterior

- Intermittent front windshield wipers with flat blades
- Power, heated rearview mirrors
- P245/50R17 all-season tires and tire repair kit
- Rear spoiler

SELECTED OPTIONAL FEATURES

- Rear seat-mounted thorax air bags¹
- Comfort and Convenience Package #1 includes dual-zone automatic climate control, inside rearview auto-dimming mirror, Bluetooth® wireless technology for select phones¹7, driver 4-way power lumbar, remote vehicle starter system, front passenger 8-way power seat, Universal Home Remote (CX)
- Comfort and Convenience Package #2 includes Ultrasonic Rear Parking Assist, memory settings and outside heated power-adjustable mirrors with turn signals, ground illumination and driver-side memory (CXL)
- Driver Confidence Package includes Head-Up Display, Side Blind Zone Alert, Xenon HID headlamps
- Rearview camera system
- · Leather-appointed seating
- Heated front seats
- Oversized power sunroof
- All-wheel drive
- 17-,18- or 19-inch aluminum wheels



Shown with optional equipment

AVAILABLE EXTERIOR COLORS¹⁵



GBN White Diamond Tricoat¹⁰
GHA Mocha Steel Metallic







OVERVIEW

Chevrolet Impala remains a favorite for fleet buyers. It has large car room, utility and value, with premium quality features and attention to detail. Impala's available flip-and-fold-flat rear seat provides a variety of uses for passengers and/or cargo.

NEW FOR 2011

- 1FL and 2FL Fleet Equipment Groups allow buyers to order fleet models with excellent value
- Single-zone manual air conditioning standard on 1LS and 1FL
- Body-color bodyside moldings standard
- OnStar® 6-monthsDirections & Connections Plan² with Turn-by-Turn Navigation³ standard on retail models

MODEL AVAILABILITY

	Seuan
Impala LS	1WB19
Impala LT	1WT19
Impala LTZ	1WU19

SPECIFICATIONS (inches unless otherwise stated)

Wheelbase	110.5
Length	200.4
Width	72.9
Height	58.7
Seating f/r (max.)	3/3
Head room f/r	39.4/37.8
Shoulder room f/r	58.7/58.6
Leg room f/r	42.3/37.6
Max. cargo vol.4 (cubic feet)	18.6
Approx. fuel capacity (gallons)	17







Safety and Security

- Dual-stage front, side-impact and head curtain side-impact air bags with Passenger Sensing System¹
- 3-point safety belts, all positions (except front center)
- LATCH (Lower Anchors and Top tethers for CHildren) system
- · Rear door child security locks
- PASS-Key III+ theft-deterrent system
- Daytime Running Lamps and automatic lamp control
- Tire Pressure Monitoring System9

Interior

- Front bucket seats
- 6-way power driver seat with ratcheting lumbar control
- Manual climate control with air filtration
- Cruise control
- Programmable power door locks
- Full instrumentation including Driver Information Center
- Remote Keyless Entry
- Tilt adjustable steering column
- Visor vanity mirrors
- Power windows
- AM/FM stereo with CD and digital clock

Mechanical

- Front-wheel drive
- 3.5L VVT V6 with 211 hp and FlexFuel¹³ capability (LS, LT)
- 3.9L VVT V6 with 230 hp and FlexFuel¹³ capability (LTZ)
- 4-speed automatic transmission
- Oil Life Monitoring System
- StabiliTrak® stability enhancement system
- Power 4-wheel disc antilock brake system with traction control
- 4-wheel independent suspension
- Power rack-and-pinion steering
- Battery rundown protection and retained accessory power

Exterior

- Power outside rearview mirrors
- P225/60R16 all-season tires (fleet);
 P225/55R17 all-season tires (retail)
- 16-inch steel wheels (fleet); 17-inch fascia spoke wheels (retail)

SELECTED OPTIONAL FEATURES

- OnStar® 6-months Directions & Connections Plan² with Turn-by-Turn Navigation® (fleet)
- Dual-zone climate control
- Audio: Auxiliary input jack, Bose premium 8-speaker system, Bluetooth® wireless technology for select phones,¹⁷ steering wheel controls, XM® Radio³ with a 3-month trial (fleet)
- Remote Vehicle Starter System
- Seats: Leather-appointed seating, split-bench front seats, flip-andfold-flat rear seat, 8-way driver adjustment, heated front seats
- Universal Home Remote
- Luxury Edition Package (LT only)
- 17- and 18-inch aluminum wheels
- Power sunroof



Impala's standard V6 engines have E85 FlexFuel capability that allows the vehicle to run on either gasoline or E85 — a blend of 85% ethanol and 15% gasoline or a combination of both. E85 is a cleaner-burning, mostly renewable fuel source that can be made from U.S.-grown organic materials. It helps reduce greenhouse gases and can enhance the nation's economy and energy independence. Visit gm.com/biofuels to see if there is an E85 station near you.

AVAILABLE EXTERIOR COLORS¹⁵





The Malibu excels in class, quality, confidence and control for the midsize segment. It has expressive styling, exciting powertrain combinations and technology advancements.

NEW FOR 2011

- 6-speed automatic transmission with TAPshift standard
- 17-inch ultra bright aluminum wheels available
- 18-inch Chrome Tech aluminum wheels available

MODEL AVAILABILITY

	Seaan
Malibu LS	1ZG69
Malibu 1LT	1ZH69
Malibu 2LT	1ZJ69
Malibu LTZ	1ZK69

SPECIFICATIONS (inches unless otherwise stated)

of Lon Torios diffess differ wise stated)		
Wheelbase	112.3	
Length	191.8	
Width	70.3	
Height	57.1	
Seating	2/3	
Head room f/r	39.4/37.2	
Shoulder room f/r	55.9/53.9	
Leg room f/r	42.2/37.6	
Max. cargo vol.4 (cubic feet)	15.1	
Approx. fuel capacity (gallons)	16	

SELECTED STANDARD FEATURES

Safety and Security

- Dual-stage front, side-impact and head curtain side-impact air bags with Passenger Sensing System¹
- LATCH (Lower Anchors and Top tethers for CHildren) system
- · Rear door child security locks
- OnStar® 6-months Directions & Connections Plan² with Turn-by-Turn Navigation® and Automatic Crash Response (fleet delete available on 1FL and 1LT)
- StabiliTrak® stability enhancement system with traction control
- PASS-Key III+ theft-deterrent system
- Daytime Running Lamps and automatic lamp control
- Tire Pressure Monitoring System⁹

Interior

- Front bucket seats with driver power lumbar control and power height adjustment
- Rear 60/40 split-folding seats
- Console with sliding armrest
- Driver Information Center
- Cruise control

T''' / '

- Tilt/telescoping adjustable steering column
- AM/FM stereo with CD/MP3, XM® Radio³ with a 3-month trial (fleet delete available 1FL, 1LT)
- Remote Keyless Entry
- Programmable power door locks

Mechanical

- Front-wheel drive
- 2.4L Ecotec 4-cylinder with 169 hp
- 6-speed automatic transmission with TAPshift manual control
- 4-wheel disc antilock brake system
- Independent front and rear suspension
- Variable-effort electric power steering assist

Exterior

- Intermittent front windshield wipers
- P215/55R17 touring tires
- Folding, power rearview mirror
- Acoustic laminated glass

SELECTED OPTIONAL FEATURES

- Seating options: 6- or 8-way power driver, leather seating surfaces, heated seats, UltraLux seating
- Automatic climate control
- Rear power center (110-volt AC 3-prong outlet)
- Audio options: USB port,¹⁸ Bose Premium Sound System, steering wheel controls
- Bluetooth® wireless technology for select phones¹7
- Rear window sunshade
- 3.6L VVT V6 with 252 hp
- FlexFuel capability for 2.4L engine¹³
- Power sunroof
- 17- and 18-inch aluminum wheels
- Remote Vehicle Starter System
- LED taillamps (LTZ)











Buick Lucerne is so well-equipped, very few choices are needed. Just pick a model – CX, CXL or Super; then choose an option package – Driver Confidence or Comfort & Convenience. Available safety features include Lane Departure Warning and Side Blind Zone Alert options.

NEW FOR 2011

- StabiliTrak® stability enhancement system standard
- Audio system with USB port¹⁸ standard
- Audio system with 6-inch touch screen navigation¹¹ available

MODEL AVAILABILITY

	Sedan
Lucerne CX	4HP69
Lucerne CXL	4HD69
Lucerne Super	4HF69

SPECIFICATIONS (inches unless otherwise stated)

Wheelbase	115.6
Length	203.2
Width	73.8
Height	58.0
Seating f/r (max.)	3/3
Head room f/r	39.5/37.7
Shoulder room f/r	58.0/57.0
Leg room f/r	42.5/41.4
Max. cargo vol.4 (cubic feet)	17.0
Approx. fuel capacity (gallons)	18

SELECTED STANDARD FEATURES

Safety and Security

- Dual-stage front air bags, sideimpact air bags and head curtain side-impact air bags¹
- 3-point safety belts
- · Rear child security door locks
- OnStar® 6-months Directions & Connections Plan² with Turn-by-Turn Navigation® (fleet delete available)
- PASS-Key III theft-deterrent system
- 4-channel StabiliTrak® stability enhancement system
- Tire Pressure Monitoring System⁹
- Daytime Running Lamps and Twilight Sentinel®

Interior

- QuietTuning™
- Front bucket seats with center storage/armrest
- 5-passenger seating
- Air conditioning with air filtration
- Cruise control
- Programmable power door locks
- Driver Information Center with compass
- Remote Keyless Entry

- Tilt adjustable steering column
- AM/FM stereo with USB port, ¹⁸ CD/MP3, 6 speakers, auxiliary input jack, XM® Radio³ with 3-month trial (fleet delete available)

Mechanical

- Front-wheel drive
- 3.9L V6 with FlexFuel¹³ capability (CX, CXL)
- 4.6L Northstar V8 (Super)
- 4-speed automatic transmission
- Power 4-wheel disc antilock brake system with Dynamic Rear Proportioning and full-function traction control
- 4-wheel independent suspension with automatic level control
- Power rack-and-pinion steering

Exterior

- Fog lamps with projector beam
- Intermittent front windshield wipers with flat blades
- Laminated front and rear side door glass
- Power heated rearview mirrors
- 17-inch aluminum wheels

SELECTED OPTIONAL FEATURES

- Seats: 8-way power front seats with 4-way lumbar, heated front outboard seats, heated and cooled front seats, memory, 6-passenger split-bench seat with fold-down inboard armrest, leather seating surfaces
- Dual-zone automatic climate control
- Heated steering wheel
- Audio: harman/kardon® premium audio system, navigation system¹¹
- XM® NavTraffic³
- Bluetooth® wireless technology for select phones¹7
- Magnetic Ride Control and Magnasteer variable-assist power steering (standard Super)
- Lane Departure Warning
- Side Blind Zone Alert
- Ultrasonic Rear Parking Assist
- Remote Vehicle Starter System
- 17- and 18-inch aluminum wheels



Shown with optional equipment

AVAILABLE EXTERIOR COLORS¹⁵






Table of Contents







The all-new 2011 Buick Regal sport sedan will be GM's only turbo-equipped midsize sedan entry. With modern, sleek design, it is driver-focused and a smart choice for the buyer. Regal will initially be offered in premium CXL trim only.

The 2.4L Ecotec direct injected engine is standard. A 2.0L Ecotec turbocharged version with 220 horsepower will be added later in the model year. The dynamic driving experience and intuitive personal technologies offer customers a premium sport sedan at a great value.

MODEL AVAILABILITY

	Sedan
Regal CXL	4GL69

SPECIFICATIONS (inches unless otherwise stated)

Wheelbase	107.8		
Length	190.2		
Width	73.1		
Height	58.4		
Seating f/r (max.)	2/3		
Head room f/r	38.8/36.8		
Shoulder room f/r	56.7/54.4		
Leg room f/r	42.1/37.3		
Max. trunk vol.⁴ (cubic feet)	14.2		
Approx. fuel capacity (gallons)	18		

Excellent
aerodynamic drag in
a beautiful package.
And nearly 108-inch
wheelbase helps
enable refined, wellbalance vehicle
dynamics.









Safety and Security

- Dual-stage front, side-impact and head curtain side-impact air bags with Passenger Sensing System¹
- 3-point safety belts, all positions
- Rear child security locks
- LATCH (Lower Anchors and Top tethers for CHildren) system
- OnStar® 6-months Directions & Connections Plan² with Turn-by-Turn Navigation®
- PASS-Key III theft-deterrent system
- Content theft alarm
- Daytime Running Lamps and automatic lamp control
- Tire Pressure Monitoring System⁹
- StabiliTrak® stability enhancement system with full-function traction control

Interior

- Front heated bucket seats with 8-way power driver seat and 4-way power lumbar control
- Leather-appointed seating
- Rear split-folding seat
- Floor console
- Dual-zone automatic climate control and air filtration system

- Cruise control
- Remote Keyless Entry
- Tilt/telescoping adjustable steering column
- Leather-wrapped steering wheel
- Programmable power door locks
- AM/FM stereo with CD/MP3, XM® Radio³ 3-month trial, digital clock, auxiliary jack input, USB port¹8
- Bluetooth® wireless technology for select phones¹7

Mechanical

- Front-wheel drive
- 2.4L L4 engine with direct injection and 255 hp
- 6-speed automatic transmission with Driver Shift Control
- Power 4-wheel disc antilock brakes
- 4-wheel independent suspension
- Power rack-and-pinion steering

Exterior

- Power, heated outside rearview mirrors
- Fog lamps
- P235/50R18 V-rated all-season tires
- 18-inch 13-spoke aluminum wheels

SELECTED OPTIONAL FEATURES

- Rear seat-mounted thorax air bags¹
- Audio: HDD-based navigation system, harmon/kardon® 320-watt 9-speaker premium system
- 120-volt power outlet
- Seats: 8-way power front passenger seat with 4-way lumbar control
- Power sunroof
- Ultrasonic Rear Parking Assist
- 2.0L Turbo Ecotec 4-cylinder engine with 220 horsepower and FlexRide personalized chassis control (late availability)



Regal offers an available Navigation¹¹ Radio that has a 40GB hard drive, uses a multifunction controller on the console and can play AM, FM, XM® CD, DVD and MP3.

Also available is a harmon/kardon® sound system with 9 speakers powered by 320 watts.













The 2011 CTS Coupe is the latest and most dramatic of the brand's series of new designs to reach production. It is a new luxury sports coupe designed to become the centerpiece of the brand's revised lineup.

The Coupe is a classic 2+2 layout bolstered with advanced technology, such as a rearview camera system and a performance-oriented suspension system coupled to rear-wheel or all-wheel drive.

FOR CTS SEDAN AND SPORT WAGON, SEE SEPARATE PAGE

MODEL AVAILABILITY

	Coupe
CTS 3.6L RWD	6DP47
CTS 3.6L AWD	6DH47
CTS-V	6DN47

SPECIFICATIONS (inches unless otherwise stated)

Citation (money amount of the oration)	
113.4	
188.5	
74.1	
55.9	
2/2	
36.9/34.6	
56.0/50.9	
42.4/35.0	
10.5	
18	

Diamond cut-style rear fascia complements the center outlet exhausts. Signature vertical lighting is highlighted with LED light pipes.







Coupe





Safety and Security

- Dual-stage, dual-depth front, sideimpact and head curtain sideimpact air bags with Passenger Sensing System¹
- OnStar® 1-year Directions & Connections Plan² with Turn-by-Turn Navigation⁸
- PASS-Key III theft-deterrent system
- Daytime Running Lamps and Twilight Sentinel[®]
- StabiliTrak® stability enhancement system
- Tire Pressure Monitoring System9

Interior

- Front bucket seats with driver 10-way power adjustment
- Rear split-folding seat
- Dual-zone automatic climate control with air filtration
- Cruise control
- Driver Information Center
- Remote Keyless Entry with Keyless Access and Remote Vehicle Start
- Auto-dimming rearview mirror
- Tilt/telescoping adjustable steering column

 AM/FM stereo with CD/MP3/DVD, XM® Radio³ with a 3-month trial, steering wheel controls, Bose speaker system, surround sound, hard drive

Mechanical

- · Rear-wheel drive
- 3.6L V6 DI DOHC VVT engine with 304 HP and 273 lb.-ft. torque
- 6-speed automatic transmission
- 4-wheel disc antilock system with electronic parking brake
- Limited slip differential
- Full-function traction control
- Independent 4-wheel suspension
- Power rack-and-pinion steering

Exterior

- Intermittent windshield wipers
- Halogen headlamps with wiper activation
- Folding, heated power rearview mirrors
- Ultrasonic Rear Parking Assist
- P235/50R18 V-rated all-season tires
- 18-inch premium multi-coat painted aluminum wheels

SELECTED OPTIONAL FEATURES

- All-wheel drive
- Seating options: 2-way power lumbar driver seat, heated seats, heated/ventilated seats, memory, Recaro performance seats (CTS-V)
- Universal Home Remote
- Audio options: touch-screen navigation,¹¹ Bluetooth[®] wireless technology for select phones¹⁷
- 6.2L VVT V8 with 556 hp (CTS-V)
- 6-speed manual transmission
- Performance Braking System
- Performance Suspension
- Power sunroof
- High Intensity Discharge (HID) headlamps and washers
- 19-inch aluminum wheels
- Rearview Camera System



The CTS Coupe offers classic hardtop styling with no conventional B-pillar. Touch-pad operation for the doors removes the need for conventional door handles, creating a technical, clean profile.







Sedan & Sport Wagon



OVERVIEW

Aggressive and elegant, expressive and sophisticated, the Cadillac CTS exudes a dramatic design presence. Added performance comes from the optional all-wheel-drive configuration and the CTS-V model. The CTS Sport Wagon model offers a generous cargo area of 58 cubic feet total volume.⁴

NEW FOR 2011

New Coupe model added. See separate description page

FOR CTS COUPE, SEE SEPARATE PAGE

MODEL AVAILABILITY

	Seuan	Sport wagon
CTS 3.0L RWD	6DM69	6DM35
CTS 3.0L AWD	6DG69	6DG35
CTS 3.6L RWD	6DP69	6DP35
CTS 3.6L AWD	6DH69	6DH35
CTS-V	6DN69	

SPECIFICATIONS (inches unless otherwise stated)

For important legal disclosures, click here to go to last page.

of Lon tortions (money among other wide stated)		
Wheelbase	113.4	113.4
Length	191.6	191.6
Width	72.5	72.6
Height	59.2	59.1
Seating	2/3	2/3
Head room f/r	38.8/37.2	38.8/37.2
Shoulder room f/r	56.7/54.7	56.7/56.3
Leg room f/r	42.2/35.9	42.4/35.9
Max. cargo vol.4 (cubic feet)	13.6	58.0
Approx. fuel capacity (gallons)	18	18

SELECTED STANDARD FEATURES

Safety and Security

- Dual-stage, dual-depth front, side-impact and head curtain side-impact air bags with Passenger Sensing System¹
- · Rear door child security locks
- OnStar® 1-year Directions & Connections Plan² with Turn-by-Turn Navigation®
- PASS-Key III theft-deterrent system
- Daytime Running Lamps and Twilight Sentinel®
- StabiliTrak® stability enhancement system
- Tire Pressure Monitoring System⁹

Interior

- Front bucket seats with driver 8-way power adjustment
- Rear seat center armrest pass-through
- Dual-zone automatic climate control with air filtration
- Cruise control
- Remote Keyless Entry
- Auto-dimming rearview mirror
- Programmable power door locks

- Tilt/telescoping adjustable steering column
- AM/FM stereo with CD/MP3, XM® Radio³ with a 3-month trial, steering wheel controls, Bose speaker system

Mechanical

- Rear-wheel drive
- 3.0L V6 SIDI DOHC VVT engine with 270 hp and 223 lb.-ft. torque
- 6-speed manual transmission
- 4-wheel disc antilock system with electronic parking brake
- Full-function traction control
- Independent 4-wheel suspension
- Power rack-and-pinion steering

Exterior

- Intermittent windshield wipers
- Halogen headlamps with wiper activation
- Folding, heated power rearview mirrors
- P235/55R17 H-rated all-season tires
- 17-inch painted aluminum wheels

SELECTED OPTIONAL FEATURES

- All-wheel drive
- Seating options: 10-way power driver seat with power lumbar, rear split folding seats, heated seats, heated/ventilated seats, memory, Recaro seats
- Universal Home Remote
- Audio options: 6-disc CD changer, touch-screen navigation,¹¹ audio DVD player and hard drive, 5.1 Surround Sound, Bluetooth[®] wireless technology for select phones¹⁷
- 3.6L VVT Direct Injection V6
- 6.2L VVT V8 with 556 hp (CTS-V)
- 6-speed automatic transmission
- Performance Braking System
- Sport and Performance Handling Suspensions
- Ultrasonic Rear Parking Assist
- Rearview Camera System
- Passive Entry System with Remote Vehicle Starter System
- Ultraview power sunroof
- High Intensity Discharge (HID) headlamps and washers
- 17-, 18- and 19-inch aluminum wheels

Shown with optional equipment









Cadillac DTS is a front-wheel-drive prestige luxury sedan with distinctive upscale features and outstanding performance. It is a modern expression of Cadillac's heritage for spacious, dramatically designed luxury sedans with advanced technology.

A unique Platinum Collection is offered with many distinctive exterior, interior and safety features.

FOR PROFESSIONAL VEHICLES – LIVERY, LIMOUSINE AND FUNERAL COACH – SEE SPECIALTY VEHICLES PAGE

MODEL AVAILABILITY

ətuali
6KD69
erwise stated)
115.6
207.6
74.8
57.6
3/3
39.2/38.6
60.0/59.2
42.5/41.6
18.8
18

For important legal disclosures, click here to go to last page.

SELECTED STANDARD FEATURES

Safety and Security

- Dual-stage front air bags, seatmounted thorax side-impact air bags and head curtain side-impact air bags¹ for driver and front passenger with Passenger Sensing System
- Rear child security door locks
- OnStar® 1-year Directions & Connections Plan² with Turn-by-Turn Navigation® and Destination Download
- PASS-Key III+ theft-deterrent system
- Tire Pressure Monitoring System⁹
- Daytime Running Lamps and Twilight Sentinel®
- StabiliTrak® stability enhancement system with Brake Assist

Interior

- Front bucket seats with center console, leather seating surfaces, 8-way power, 4-way power lumbar control
- Dual-zone automatic climate control

- Driver Information Center
- Remote Keyless Entry
- Adaptive Remote Starter System
- Electrochromic inside rearview mirror with compass
- AM/FM stereo with CD/MP3, RDS, XM® Radio³ with a 3-month trial

Mechanical

- Front-wheel drive
- 4.6L V8 Northstar with 275 hp
- 4-speed automatic transmission
- Power 4-wheel disc antilock brake system
- 4-wheel independent suspension with automatic level control
- Full-function traction control
- Magnasteer variable-assist, power rack-and-pinion steering

Exterior

- Xenon HID headlamps
- Fog and cornering lamps
- Power heated rearview mirrors with turn signals
- P235/55R17 all-season tires
- Aluminum wheels

SELECTED OPTIONAL FEATURES


- Lane Departure Warning
- Side Blind Zone Alert
- Seating options: 40/20/40 splitbench seats with column shift and fold-down inboard armrest; heated rear outboard seats; heated and cooled front seats; massaging seats
- Memory Package
- Tri-zone automatic climate control
- Heated steering wheel
- Adaptive Cruise Control
- Power rear window sunshade
- Universal Home Remote
- Audio options: 6-disc CD changer, navigation, 11 Bose premium speaker system
- XM® NavTraffic³
- 4.6L DOHC V8 Northstar with 292 hp
- Magnetic Ride Control
- Performance Algorithm Shifting
- Front and rear Ultrasonic Parking Assist
- IntelliBeam automatic low/high beam headlamps
- Power sunroof

GIM





AVAILABLE EXTERIOR COLORS¹⁵



Vanilla Latte Metallic

ncha2





Cadillac's luxury performance sedan is offered with a V6 engine in rear-wheel-drive and all-wheel-drive models. The 302-horsepower 3.6L direct injected V6 engine has exceptional power and fuel economy (2010 EPA-estimated 18 city/27 highway).

The STS Platinum delivers distinctive luxury nuances, such as 18-inch wheels, leather-wrapped interior, an Alcantara[™] headliner and exclusive Platinum badging.

MODEL AVAILABILITY

	Sedan
STS V6 RWD/AWD	6DW29

SPECIFICATIONS (inches unless otherwise stated)

For important legal disclosures, click here to go to last page.

the local local local discussion and the local		
Wheelbase	116.4	
Length	196.7	
Width	72.6	
Height	57.6	
Seating f/r	2/3	
Head room f/r	38.7/37.9	
Shoulder room f/r	58.6/57.4	
Leg room f/r	42.6/38.3	
Max. cargo vol.4 (cubic feet)	13.8	
Approx. fuel capacity (gallons)	17	

SELECTED STANDARD FEATURES

Safety and Security

- Dual-stage dual-depth front, side-impact thorax and head curtain side-impact air bags with Passenger Sensing System¹
- 3-point safety belts, all positions
- LATCH (Lower Anchors and Top tethers for CHildren) system
- Child security rear door locks
- OnStar® 1-year Directions & Connections Plan² with Turn-by-Turn Navigation®
- StabiliTrak® stability enhancement system
- PASS-Key III theft-deterrent system
- Daytime Running Lamps and Twilight Sentinel®
- Tire Pressure Monitoring System⁹

Interior

- Front bucket seats with 8-way power, leather seating surfaces
- Floor console with armrest, storage
- Keyless ignition
- Dual-zone automatic climate control
- Full instrumentation including Driver Information Center

• Programmable power door locks

- Electrochromic rearview mirror with compass
- Steering wheel-mounted controls
- Power tilt/telescoping adjustable steering column
- AM/FM stereo with CD, XM® Radio³ 3-month trial and Bose system

Mechanical

- Rear- or all-wheel drive
- 3.6L VVT Direct Injection V6 with 302 hp
- 6-speed automatic transmission with Driver Shift Control
- Power 4-wheel disc antilock brake system with Brake Assist
- 4-wheel independent suspension
- Full-function traction control
- Power, speed-sensitive steering

Exterior


- Adaptive Remote Start and Keyless Access
- P235/50R17 V-rated all-season tires
- 17-inch aluminum wheels
- Ultrasonic Rear Parking Assist

SELECTED OPTIONAL FEATURES

- Adaptive Cruise Control with Head-Up Display
- Seat options: heated front and rear, heated and ventilated front
- Memory Package
- Universal Home Remote
- Audio: 6-disc CD changer, navigation,¹¹ Bose 5.1 Studio Surround System, Bluetooth® wireless technology for select phones¹⁷
- Automatic level control
- Limited slip differential
- IntelliBeam automatic low/high beam control headlamps
- Xenon headlamps with washers
- 18-inch aluminum wheels
- Power sunroof
- Lane Departure Warning
- Side Blind Zone Alert













The Camaro has the performance and image that Camaro fans demand, plus advanced technology and safety features that enhance the driving experience. Three trim levels are available, with choices of a V6 or a V8 engine and a 6-speed manual or a automatic transmission. The range of powertrain options allows Camaro to be equipped for the performance-oriented customer or for a customer who wants a good looking ride with responsive handling and unmistakable style.

NEW FOR 2011

- OnStar® 6-months Directions & Connections Plan² with Turn-by-Turn Navigation⁸
- Camaro Convertible ordering starts late 4th quarter 2010. It will be available with both V6 and V8 engines – a convertible with the dynamics of a coupe

MODEL AVAILABILITY

	Coupe
LS Coupe	1EE37
1LT Coupe	1EF37
2LT Coupe	1EH37
1SS Coupe	1ES37
2SS Coupe	1ET37

SPECIFICATIONS (inches unless otherwise stated)

of Lon Ioan long (inches unless otherwise stated)		
Wheelbase	112.3	
Length	190.4	
Width	75.5	
Height	54.2	
Seating f/r	2/2	
Head room f/r	37.4/35.3	
Shoulder room f/r	56.9/42.5	
Leg room f/r	42.4/29.9	
Max. cargo vol.⁴ (cubic feet)	11.3	
Approx. fuel capacity (gallons)	19	

SELECTED STANDARD FEATURES

Safety and Security

- 6 air bags: dual-stage frontal with Passenger Sensing System, side-impact for driver and front passenger, head-curtain sideimpact
- LATCH (Lower Anchors and Top tethers for CHildren) system
- OnStar® 6-months Directions & Connections Plan² with Turn-by-Turn Navigation®
- PASS-Key III theft-deterrent system
- StabiliTrak® electronic stability control system with traction control
- Davtime Running Lamps
- Tire Pressure Monitoring System⁹

Interior

- Front sport bucket seats with power recline
- Folding rear seat with trunk pass-through
- Single-zone manual air conditioning with pollen filter
- AM/FM/CD/MP3 audio system with music navigator, Graphic Information Display, auxiliary

input jack, outside temperature display, XM® Radio³ with a 3-month trial

- Tilt/telescopic steering column
- Driver Information Center
- Power windows with express up/down
- Remote keyless entry
- Cruise control

Mechanical

- Rear-wheel drive
- 3.6L DI VVT V6 engine with 304 hp and 273 lb.-ft. torque (LS, LT)
- 6.2L V8 engine with 400 hp and 395 lb.-ft. torque (SS)
- 6-speed manual transmission with limited slip differential
- 4-wheel disc antilock brakes
- Variable-ratio power steering

Exterior

- Exhaust tips: 3-in. on LT and LS, 3.75-in. on SS
- Fog lamps (LT and SS only)
- Outside power-adjustable, bodycolor mirrors (2LT and 2SS add heated and driver side auto dimming features)

SELECTED OPTIONAL FEATURES

- 6-speed automatic transmission with TAPshift®
- Leather-appointed, heated front seating surfaces
- Express-open and venting sunroof
- Convenience and Connectivity
 Package includes Bluetooth® wireless technology for select phones,¹¹ wireless Personal
 Device Interface Module (PDIM), USB port,¹® steering wheel mounted audio controls, leatherwrapped steering wheel and shift knob, Ultrasonic Rear Parking
- RS Package includes 20-inch¹⁴ x 8-inch front and 20-inch x 9-inch rear flangeless, painted aluminum wheels with Midnight Silver finish, body-color roof ditch molding, high intensity discharge headlamps and RS unique tail lamps
- Boston Acoustics premium
 9-speaker audio system





Table of Contents

AVAILABLE EXTERIOR COLORS¹⁵



GCO Rally Yellow¹º
GCR Inferno Orange Metallic¹º



Chevrolet Corvette is the American performance icon, a world-class high-performance sports car.

NEW FOR 2011

- Z06 Ultimate Performance Package
- Z06 Carbon Fiber Package
- Z06 Carbon Special Edition Package (limited availability)
- 5-spoke machined-face or chrome aluminum wheels for Coupe and Convertible
- Headlamp color substitutes body-color headlamps for contrasting color
- Steering wheel paddles can be used in Drive or Sport with automatic transmission
- Improved manual shifts with carbon cone synchronization
- Revised seat headrests

MODEL AVAILABILITY

	Coupe	Convertible	Hatchback Coupe
Corvette	1YY07	1YY67	-
Corvette Grand Sport	1YG07	1YG67	
Corvette Z06	1YY87		
Corvette ZR1			1YY87
SPECIFICATIONS (inches unless otherwise stated)			
Wheelbase	105.7	105.7	105.7
Length	174.6 (Z06 175.6) 174.6	176.2
Width	72.6 (Z06 75.9)	72.6	75.9
Height	49.0	49.1	49.0
Seating	2	2	2
Head room	37.9	37.9	38
Shoulder room	55.3	55.3	55.0
Leg room	43.1	43.1	43.0
Max. cargo vol.⁴ (cubic feet)	22.4	11.0	22.0
Approx. fuel capacity (gallons)	18	18	18

For important legal disclosures, click here to go to last page.

SELECTED STANDARD FEATURES

Safety and Security

- Dual-stage frontal and sideimpact air bags with Passenger Sensing System¹
- OnStar® 6-months Directions & Connections Plan² with Turn-by-Turn Navigation®
- Active Handling traction and stability enhancement system
- Tire Pressure Monitoring System⁹
- Daytime Running Lamps and automatic lamp control

Interior

- Front bucket seats, 6-way power adjuster, leather seating surfaces
- Dual-zone automatic climate control, air filtration system
- Keyless access
- Driver Information Center
- Cruise control
- Tilt adjustable steering column
- AM/FM stereo with CD/MP3 player, steering wheel controls, XM® Radio³ with a 3-month trial
- Audio input jack
- Auto-dimming mirrors with compass
- Power programmable door locks

Mechanical

- Rear-wheel drive
- 6.2L 430-hp V8 engine
- 7.0L 505-hp V8 on Z06
- 6.2L Supercharged 638-hp V8 on ZR1
- 6-speed manual transmission
- Power 4-wheel disc antilock brake system
- 4-wheel independent suspension
- Full-function traction control
- Variable-ratio speed-sensitive power rack-and-pinion steering

Exterior

- Xenon High-Intensity Discharge projector headlamps
- Integral fog lamps
- Auto-dimming power heated outside mirrors
- P245/40ZR18 front and P285/35ZR19 rear extended mobility tires
- Aluminum wheels
- Manual folding convertible top (Convertible)
- Removable body-color roof panel (Coupe)


SELECTED OPTIONAL FEATURES

- Head-Up Display
- Memory Package
- Perforated leather seating surfaces, heated seats, power passenger seat, power bolster, power lumbar
- Custom leather-wrapped interior
- Power telescoping adjustable steering column
- Universal Home Remote
- Audio options: 6-disc CD changer, Bose system, navigation,¹¹ USB port,¹⁸ steering wheel controls
- Bluetooth® wireless technology for select phones¹7
- 6-speed automatic transmission with paddle controls
- Performance Packages
- Dual-mode performance exhaust
- Magnetic Selective Ride Control
- Power folding convertible top (Convertible)
- Removable roof panels (Coupe)
- Forged polished aluminum wheels
- Corvette Museum Delivery





AVAILABLE EXTERIOR COLORS¹⁵





For more information, go to: gmfleet.com



The Buick Enclave is a luxury crossover SUV that is designed to be very quiet on the road. Its unique and beautifully crafted exterior is complemented by a luxurious interior that comfortably seats up to 8.

NEW FOR 2011

• 19-inch Chrome-Clad 9-spoke aluminum wheels available

MODEL AVAILABILITY

	Crossover
Enclave FWD	4R14526
Enclave AWD	4V14526

SPECIFICATIONS (inches unless otherwise stated)

For important legal disclosures, click here to go to last page.

of Lott to to (inches diffes otherwise stated)		
Wheelbase	118.9	
Length	201.8	
Width	79.0	
Height (without luggage rack)	72.5	
Seating (max.)	2/3/3	
Head room f/m/r	40.4/39.0/37.2	
Shoulder room f/m/r	62.0/61.4/57.4	
Leg room f/m/r	41.3/36.9/33.2	
Max. cargo vol.4 (cubic feet)	115.0	
Approx. fuel capacity (gallons)	22	
Max. towing capacity ⁷ (pounds)	4500	
Minimum ground clearance	8.4	

SELECTED STANDARD FEATURES

Safety and Security

- Dual-stage front and side-impact air bags with Passenger Sensing System¹
- Head curtain side-impact air bags¹ for all 3 rows with roll-over sensing
- Rear door child security locks
- OnStar® 6-months Directions & Connections Plan² with Turn-by-Turn Navigation®
- StabiliTrak® stability enhancement system
- PASS-Key III theft-deterrent system
- Daytime Running Lamps and automatic lamp control
- Tire Pressure Monitoring System9

Interior

- QuietTuning™
- Front reclining bucket seats
- 7-passenger seating with 2nd-row flat-folding Captain's Chairs and 3rd-row 60/40 split-bench seat
- Tri-zone automatic climate control
- Cruise control
- Power windows with driver and front passenger express up/down

- Tilt/telescoping adjustable steering column
- AM/FM stereo with CD/MP3, auxiliary audio jack, XM® Radio³ with a 3-month trial
- Bluetooth® wireless technology for select phones¹7
- Programmable power door locks

Mechanical

- Front- or all-wheel drive
- 3.6L V6 DI VVT with 288 hp and 270 lb.-ft. torque
- 6-speed automatic transmission
- 4-wheel disc antilock brake system with panic brake assist
- Independent 4-wheel suspension
- Variable-effort power steering

Exterior


- Intermittent front windshield wipers
- High-intensity discharge Xenon projector headlamps
- Projector fog lamps
- P255/60R19-108S all-season, blackwall Michelin tires
- 19-inch aluminum wheels
- Power liftgate with wiper/washer

SELECTED OPTIONAL FEATURES

- Seating options: 8-passenger seating with 2nd-row 60/40 splitbench, 4-way power passenger seat, leather seating surfaces, heated front seats, heated and cooled front seats, memory driver seat, 2nd row console
- Audio options: rear seat DVD entertainment system, navigation system,¹¹ Bose 5.1 system
- XM® NavTraffic³
- Trailering Provision Package
- Dual SkyScape 2-panel power sunroof, tilt-sliding front and fixed rear with power sunscreen
- 19- and 20-inch¹⁴ aluminum wheels
- Compact spare tire and jack (CX)
- Driver Confidence Package with remote vehicle starter system, ultrasonic rear parking assist and rearview camera
- Luxury Package including power folding outside rearview mirrors with turn signals and driver autodimming, articulating headlamps; power tilt/telescoping adjustable steering column; heated and cooled front seats











Escalade and the larger Escalade ESV combine power and strength with trademark Cadillac styling and technology. Inside, there is room to seat up to 8 people comfortably and carry all their cargo too.

FOR INFORMATION ON THE ESCALADE HYBRID (LIMITED **AVAILABILITY), SEE THE HYBRID SECTION.**

FOR INFORMATION ON THE ESCALADE EXT, SEE THE PICKUP SECTION.

MODEL AVAILABILITY

Escalade	Escalade ESV
6C10706	6C10906
6K10706	6K10906
ss otherwise stated)	
116.0	130.0
202.5	222.9
79.0	79.1
75.9	73.1
2/3/3	2/3/3
41.1/39.2/37.9	41.1/38.5/38.1
65.3/65.2/61.7	65.3/65.2/64.7
41.3/39.0/25.6	41.3/39.5/34.9
108.9	137.4
26	31
8300	7800
	6C10706 6K10706 ss otherwise stated) 116.0 202.5 79.0 75.9 2/3/3 41.1/39.2/37.9 65.3/65.2/61.7 41.3/39.0/25.6 108.9 26

For important legal disclosures, click here to go to last page.

SELECTED STANDARD FEATURES

Safety and Security

- Dual-stage front and side-impact air bags1
- Head curtain side-impact air bags¹ with rollover sensor
- StabiliTrak® stability enhancement system with Rollover Mitigation
- OnStar® 1-year Directions & Connections Plan² with Turn-by-Turn Navigation8
- Daytime Running Lamps and Twilight Sentinel®

Interior

- Front bucket seats with 14-way power, heated and cooled, leather seating surfaces and memory
- Middle-row reclining bucket seats, heated
- 50/50 removable 3rd-row seat
- Floor console with rear seat audio and climate controls
- · Auto-dimming mirror
- Driver Information Center
- Tri-zone automatic climate control
- Remote Vehicle Starter System
- Rearview camera system
- Power adjustable pedals
- XM[®] NavTraffic³

Eggalada ECV

 AM/FM stereo with CD/DVD/MP3, 6-disc CD changer, USB port,18 navigation radio, 11 Bose 5.1 system, rear audio controls,

XM® Radio3 with a 3-month trial

 Bluetooth® wireless technology for select phones17

Mechanical

- Vortec 6.2L VVT V8 with 403 hp, FlexFuel¹³ capability and Active Fuel Management
- 6-speed automatic transmission
- 4-wheel disc antilock brake system
- Automatic rear locking differential
- Automatic level control
- Road-sensing shock absorbers
- Full-function traction control
- Trailering equipment

Exterior

- Xenon HID headlamps
- P265/65R18 all-season tires.
- 18-inch aluminum wheels
- Power folding rearview mirrors with ground illumination, turn signals, curb-tilt, driver auto-dimming
- Ultrasonic Rear Parking Assist
- Rear power liftgate with liftglass

SELECTED OPTIONAL FEATURES

- Side Blind Zone Alert
- Middle-row 60/40 split-folding
- Second-row bench power release
- · Heated steering wheel
- Power sunroof
- Rear-seat DVD entertainment system
- Platinum Edition
- Magnetic Ride Control suspension
- IntelliBeam headlamps
- 22-inch aluminum wheels14
- Power-retractable assist steps
- Livery Package











The Cadillac SRX is a fresh and compelling crossover with technologies for increased efficiency and safety. It focuses on both the emotional and pragmatic sides of the luxury consumer. The SRX delivers performance and flexibility, with a distinctive package that combines smooth handling with ample cargo-carrying capacity. This creates a crossover vehicle that drives with excellent ride and handling.

MODEL AVAILABILITY

	Crossover
SRX FWD	6NG26
SRX AWD	6NL26

SPECIFICATIONS (inches unless otherwise stated)

of Lott to the (inches difference)		
110.5		
190.3		
75.2		
65.7		
2/3		
39.7/38.4		
58.3/56.3		
41.2/36.3		
61.2		
21		
3500		
	110.5 190.3 75.2 65.7 2/3 39.7/38.4 58.3/56.3 41.2/36.3 61.2 21	

SELECTED STANDARD FEATURES

Safety and Security

- Dual-stage frontal and sideimpact air and head curtain sideimpact air bags, includes
 Passenger Sensing System¹
- OnStar® 1-year Directions & Connections Plan² with Turn-by-Turn Navigation®
- StabiliTrak® stability enhancement system
- Theft-deterrent alarm system and PASS-Key III theft-deterrent system
- Daytime Running Lamps and Twilight Sentinel®
- Tire Pressure Monitoring System⁹

Interior

- Front reclining bucket seats with 8-way driver power adjuster
- 2nd-row adjustable 60/40 seat
- AM/FM stereo with CD/MP3, voice recognition, auxiliary jack, XM® Radio³ with a 3-month trial, Bluetooth® wireless technology for select phones,¹¹ Bose premium system
- Dual-zone automatic climate control

- Tilt/telescopic adjustable steering column
- Remote Vehicle Starter System
- Leather-wrapped steering-wheel with controls
- Programmable power door locks
- Cargo Management System
- Power adjustable pedals
- Universal Home Remote

Mechanical

- Front- or all-wheel drive
- 3.0L VVT V6 with 265 hp
- 6-speed automatic transmission
- Full-function traction control
- 4-wheel disc antilock brakes
- Power speed-sensitive steering
- 3500-lb. trailering provisions⁷

Exterior

- Intermittent front windshield wipers
- Power heated rearview mirrors
- P235/65R18 H-rated all-season tires
- Painted cast aluminum wheels
- UltraView power sunroof
- Rearview Camera System
- Power rear liftgate


SELECTED OPTIONAL FEATURES

- Seat options: heated rear outboard seats, ventilated driver and passenger seats
- Audio options: 2GB virtual CD player, Bose 5.1 Surround Sound, iPod® support, rear-seat DVD entertainment, touch-screen navigation¹¹
- Xenon high-intensity discharge headlamps
- 20-inch¹⁴ aluminum wheels
- Rainsense[™] windshield wipers
- Integral front fog lamps
- Front and rear parking assist





Table of Contents







The Chevrolet Equinox is a compact crossover that blends distinctive design with outstanding efficiency. It features an innovative interior with generous rear seat room and passenger/cargo versatility. It is available in LS, LT and LTZ trim, with available all-wheel drive. Two engines are offered, each with direct injection and variable valve timing technology.

NEW FOR 2011

- 3.0L DOHC SIDI V6 with FlexFuel capabilities available 13
- OnStar® 6-months Directions & Connections Plan² with Turn-by-Turn Navigation8 (fleet delete available)

MODEL AVAILABILITY

	Crossover	
Equinox FWD LS	1LF26	
Equinox AWD LS	1LG26	
Equinox FWD LT	1LH26	
Equinox AWD LT	1LK26	
Equinox FWD LTZ	1LJ26	
Equinox AWD LTZ	1LM26	

SPECIFICATIONS (inches unless otherwise stated)

of Lon Ion Ions (inches u	iless utilei wise stateu)	
Wheelbase	112.5	
Length	187.8	
Width	72.5	
Height	69.3	
Seating f/r	2/3	
Head room f/r	40.9/39.2	
Shoulder room f/r	55.8/55.3	
Leg room f/r	41.2/39.9 max.	
Max. cargo vol.4 (cubic feet)	63.7	
Approx. fuel capacity (gallons)	18.8 (L4); 20.9 (V6)	
Max. towing capacity ⁷ (pounds)	3500 with V6	

SELECTED STANDARD FEATURES

Safety and Security

- Dual-stage frontal and sideimpact air bags for driver and right-front passenger and head curtain side-impact air bags for front and rear outboard seating positions, includes Passenger Sensing System¹
- LATCH (Lower Anchors and Top tethers for CHildren) system
- Rear door child security power locks
- StabiliTrak® stability enhancement system
- Theft-deterrent alarm system
- Daytime Running Lamps
- OnStar® 6-months Directions & Connections Plan² with Turn-by-Turn Navigation® (fleet delete available)
- Tire Pressure Monitoring System⁹

Interior

- Front reclining bucket seats with driver power lumbar and power height adjuster
- Multi-Flex sliding, reclining rear seat with 60/40 split seatback
- Floor console with armrest

- Air conditioning
- Cruise control
- Driver Information Center
- Remote Keyless Entry
- Tilt/telescoping steering column
- AM/FM stereo with CD/MP3, digital clock, auxiliary input jack, XM® Radio³ with a 3-month trial (fleet delete available)

Mechanical

- Front- or all-wheel drive
- 2.4L SIDI I-4 engine with 182 hp
- 6-speed automatic transmission
- 4-wheel disc antilock brake system
- 4-wheel independent suspension
- Variable-assist electric power steering

Exterior

- Intermittent front and rear wipers
- Folding, power rearview mirrors
- P225/65R17 all-season tires and
- Luggage rack side rails (LT, LTZ)
- Compact spare tire on steel wheel
- Rear liftgate

steel wheels

SELECTED OPTIONAL FEATURES

- 3.0L SIDI FlexFuel¹³ V6 engine with 264 hp includes variableassist hydraulic power steering
- Seat options: 8-way power driver seat, leather appointed seating, heated front seats
- Power sunroof
- Cargo Management System
- Audio options: Pioneer premium 8-speaker system, USB port, 18 steering wheel controls, navigation system, 11 DVD rear seat entertainment
- Bluetooth® wireless technology for select phones¹7
- Trailering equipment
- Front halogen fog lamps
- 17- and 18-inch aluminum wheels and 19-inch chrome clad aluminum wheels
- Luggage rack crossbars
- Remote Vehicle Starter System
- Power programmable rear liftgate with fixed glass
- Rear Parking Assist
- Inside rearview self-dimming mirror with rearview camera system





Table of Contents

AVAILABLE EXTERIOR COLORS¹⁵



Cardinal Red Metallic

Twilight Blue Metallic (new)

50





Chevrolet HHR has become a favorite of fleet buyers because of its large, configurable interior. Its economical 4-cylinder engine delivers best-in-class EPA-estimated fuel economy of 32 miles per gallon highway, providing a range of 512 highway miles from a full tank of gasoline. HHR Panel models make cargo less visible to passersby and provide an ideal exterior surface for displaying company logos.

NEW FOR 2011

 OnStar® 6-months Directions & Connections Plan² with Turn-by-Turn Navigation³ (fleet delete available)

MODEL AVAILABILITY

	Crossover
HHR LS	1AT46
HHR Panel LS	1AT26
HHR LT	1AS46

SPECIFICATIONS (inches unless otherwise stated)

(
Wheelbase	103.5
Length	176.2
Width	69.1
Height	63.1
Seating (maximum)	2/3
Head room (f/r)	39.6/39.0
Shoulder room (f/r)	53.5/52.7
Leg room (f/r)	40.6/39.5
Max. cargo vol.4 (cubic feet)	62.7
Approx. fuel capacity (gallons)	16
Max. towing capacity ⁷ (pounds)	1000
. , , , ,	

SELECTED STANDARD FEATURES

Safety and Security

- Dual-stage front and head curtain side-impact air bags with Passenger Sensing System¹
- PASS-Key III+ theft-deterrent system
- StabiliTrak® stability enhancement system and full-function traction control
- Tire Pressure Monitoring System⁹
- Davtime Running Lamps
- OnStar® 6-months Directions & Connections Plan² with Turn-by-Turn Navigation® (fleet delete available)

Interior

- Front bucket seats with flat-folding passenger seat
- 60/40 split-folding rear seat or rear cargo area (Panel)
- Air conditioning
- Cruise control
- Driver Information Center
- Two power outlets, plus one in the cargo area on Panel
- · Remote Keyless Entry
- 40-amp, 12-volt connector hidden in right rear panel

- AM/FM stereo with CD/MP3, auxiliary input jack, XM® Radio³ with a 3-month trial (fleet delete
- available)Tilt adjustable steering column
- Lockable cargo storage area under the rear floor (Panel)

Mechanical

- Front-wheel drive
- 2.2L Ecotec VVT DOHC 4-cylinder engine with FlexFuel capability¹³
- Oil Life Monitoring System
- 5-speed manual transmission
- Front disc/rear drum antilock brake system
- Independent front and semiindependent rear suspension
- Speed-sensitive electric steering

Exterior

- Power rearview mirrors
- P215/55R16 all-season tires
- Full bolt-on wheelcovers
- Side cargo doors with release on inside and remote fob (Panel)
- Rear liftgate with touch-pad opening
- Rear wiper

SELECTED OPTIONAL FEATURES

- Front seat options: power adjustment, leather seating surfaces, heated
- Power sunroof
- Audio options: USB port, ¹⁸ Pioneer premium speaker system, steering wheel-mounted controls
- Bluetooth® wireless technology for select phones¹7
- Carpeted floor mats (LS)
- · Commercial cargo net
- 2.4L Ecotec WT DOHC 4-cylinder engine with FlexFuel¹³ capability
- 4-speed automatic transmission with Remote Vehicle Starter System
- Fog lamps
- 17-inch aluminum wheels
- Bright Chrome Appearance Package
- Roof-mounted side rails
- Running boards
- Ladder rack
- Steel cargo partition system
- Slide-out cargo load floor

Shown with optional equipment







Chevrolet's full-size SUVs are offered in Tahoe and Suburban models. Styling, outstanding power and performance, and large interiors make them favorites for fleet and commercial work. 1FL mdoel available for fleet orders.

NEW FOR 2011

- Rear audio system controls standard on retail models
- Front bucket seats standard on retail models
- OnStar® 6-months Directions & Connections Plan² with Turn-by-Turn Navigation⁸ (fleet delete available)

FOR THE TAHOE HYBRID, SEE THE HYBRID SECTION.

MODEL AVAILABILITY	Tahoe	Suburban
Tahoe 2WD	CC10706	-
Tahoe 4WD	CK10706	-
Suburban 2WD ½-ton	-	CC10906
Suburban 4WD ½-ton	-	CK10906
Suburban 2WD ¾-ton	-	CC20906
Suburban 4WD ¾-ton	-	CK20906

SPECIFICATIONS (inches unless otherwise stated)

For important legal disclosures, click here to go to last page.

of Lon to the (inches unless otherwise stated)		
Wheelbase	116.0	130.0
Length	202.0	222.4
Width	79.0	79.1
Height	76.9	76.8
Seating f/m/r (maximum)	3/3/3	3/3/3
Head room f/m/r	41.1/39.2/37.9	41.1/38.5/38.1
Shoulder room f/m/r	65.3/65.2/61.7	65.3/65.2/64.7
Leg room f/m/r	41.3/39.0/25.6	41.3/39.5/34.9
Max. cargo vol.4 (cubic feet)	108.9	137.4
Approx. fuel capacity (gallons)	26	31(½-ton); 39 (¾-ton)
Max. towing capacity ⁷ (pounds)	8500	9600
Minimum ground clearance	9.1	9.1

SELECTED STANDARD FEATURES

Safety and Security

- Dual-stage front and side-impact air bags with Passenger Sensing System1
- Head curtain side-impact air bags1 with rollover sensor
- Tire Pressure Monitoring System⁹
- OnStar® 6-months Directions & Connections Plan² with Turn-by-Turn Navigation⁸ (fleet delete available)
- StabiliTrak® stability enhancement system with Proactive Roll Avoidance
- PASS-Kev III theft-deterrent system
- Daytime Running Lamps and automatic lamp control

Interior

- 1st row bucket seats (retail)
- 2nd-row 60/40 split-folding bench seat
- 3rd-row 50/50 split-folding bench seat
- Tri-zone climate control with rear auxiliary air conditioning
- Driver Information Center
- Remote Keyless Entry

- Tilt adjustable steering column
- AM/FM with CD/MP3, USB port,¹⁸ rear controls, XM® Radio3 with a 3-month trial (fleet delete available)
- Bluetooth® wireless technology for select phones¹⁷ (retail)

Mechanical

- Vortec 5.3L V8 SFI FlexFuel¹³ with Active Fuel Management (Tahoe, Suburban ½-ton)
- Vortec 6.0L V8 VVT FlexFuel¹³ (Suburban ¾-ton)
- 6-speed automatic transmission
- 4-wheel disc antilock brake system with hydroboost
- Single-speed transfer case (4WD)
- Trailering equipment

Exterior

- · Power, heated mirrors
- Assist steps
- P265/70R17 all-season tires
- Aluminum wheels (steel on 1FL)
- Luggage rack side rails
- Rear liftgate with liftglass, wiper/washer

SELECTED OPTIONAL FEATURES


- Seating options: 40/20/40 splitbench reclining front seats with lockable storage (standard on 1FL), 2nd-row buckets, leather seating surfaces, heated 1st and 2nd row. heated and cooled 1st row, power lumbar, memory
- Power release 2nd-row seats
- Power adjustable pedals
- · Audio options: Bose system, navigation system.11 rear-seat DVD
- XM® NavTraffic³
- Autoride suspension
- Z71 Off-Road Suspension
- Rear locking differential
- Autotrac 2-speed transfer case (4WD)
- Heavy-duty Trailering Package
- Integrated trailer brake controller
- 20-inch wheels14
- Outside mirror options
- Remote Vehicle Starter System
- Ultrasonic Rear Parking Assist
- · Rearview camera system
- Side Blind Zone Alert
- Power liftgate
- Fleet Package
- Police Tahoe Package
- Special Services Tahoe Package





AVAILABLE EXTERIOR COLORS¹⁵

(new)





The Chevrolet Traverse offers customers a vehicle that seats 7 or 8 passengers comfortably. Comfort and convenience features, and cargo flexibility, combine to provide value-for-money that Chevrolet customers expect. Traverse is available in both front-wheel and all-wheel drive.

MODEL AVAILABILITY

	Crossover
Traverse FWD	CR14526
Traverse AWD	CV14526

SPECIFICATIONS (inches unless otherwise stated)

Wheelbase	118.9
Length	205.0
Width	78.4
Height (without luggage rack)	70.4
Seating (max.)	2/3/3
Head room f/m/r	40.4/39.4/37.8
Shoulder room f/m/r	62.0/61.3/57.6
Leg room f/m/r	41.3/36.8/33.2
Max. cargo vol.4 (cubic feet)	116.4
Approx. fuel capacity (gallons)	22
Max. towing capacity ⁷ (pounds)	5200
Minimum ground clearance	7.2

SELECTED STANDARD FEATURES

Safety and Security

- Dual-stage front and side-impact air bags with Passenger Sensing System¹
- Head curtain side-impact air bags¹ for all 3 rows; includes rollover sensing
- · Rear door child security locks
- OnStar® 6-months Directions & Connections Plan² with Turn-by-Turn Navigation® (fleet delete available on LS, 1LT)
- StabiliTrak® stability enhancement system
- PASS-Key III theft-deterrent system
- Daytime Running Lamps and automatic lamp control
- Tire Pressure Monitoring System9

Interior

- Front reclining bucket seats
- 8-passenger seating with 2nd-row and 3rd-row 60/40 flat-folding split-bench seats
- Front and rear air conditioning
- 12 cupholders
- Driver Information Center
- Cruise control

- Power windows
- Tilt/telescoping adjustable steering column
- AM/FM stereo with CD/MP3,
 6 speakers
- XM® Radio³ with a 3-month trial (fleet delete available on LS, 1LT)
- Remote Keyless Entry
- Programmable power door locks
- Storage under rear cargo area

Mechanical

- Front- or all-wheel drive
- 3.6L VVT V6 SIDI with 281 hp and 266 lb.-ft. of torque (single exhaust)
- 6-speed automatic transmission
- 4-wheel disc antilock brakes
- Independent front and rear suspension
- Power steering

Exterior

- Intermittent front windshield wipers
- P245/70R17 all-season tires; tire inflator kit¹⁶
- Steel wheels with painted covers
- Liftgate with wiper/washer

SELECTED OPTIONAL FEATURES

- Seating options: 7-passenger seating with 2nd-row Captain's Chairs, 8-way power driver, leather seating surfaces, heated and cooled front seats, memory
- Audio options: navigation system,¹¹
 Bose 5.1 surround sound, rear-seat
 DVD entertainment center, rear seat audio, USB port¹⁸
- XM® NavTraffic3
- Bluetooth® wireless technology for select phones¹²
- Fleet Driver Convenience Package
- Universal Home Remote
- 3.6L VVT V6 SIDI with 288 hp (dual exhaust)
- Trailering equipment
- Variable-effort power steering
- Power sunroof with rear skylight
- Rearview camera system
- Outside heated rearview mirrors with turn signals and integral spotter mirror
- 18- and 20-inch¹⁴ aluminum wheels
- Spare tire, jack and equipment
- Power liftgate
- Remote Vehicle Starter System
- Ultrasonic Rear Parking Assist

Shown with optional equipment







Acadia is GMC's entry into the Medium Utility Crossover segment. It's a sleek, stylish crossover that can easily accommodate up to 8 passengers. Body-frame integral construction provides a rigid foundation for an impressively smooth ride.

NEW FOR 2011

• 8-way power driver seat with power lumbar and recline available

MODEL AVAILABILITY

	Grossover
Acadia FWD	TR14526
Acadia AWD	TV14526

SPECIFICATIONS (inches unless otherwise stated)

Wheelbase	118.9
Length	200.7
Width	78.2
Height (without luggage rack)	69.9
Max. seating f/m/r	2/3/3
Head room f/m/r	40.4/39.3/38.4
Shoulder room f/m/r	61.9/61.1/57.8
Leg room f/m/r	41.3/36.9/33.2
Max. cargo vol.4 (cubic feet)	116.9
Approx. fuel capacity (gallons)	22
Max. towing capacity ⁷ (pounds)	5200
Minimum ground clearance	7.4

SELECTED STANDARD FEATURES

Safety and Security

- Dual-stage front and side-impact air bags with Passenger Sensing System¹
- Head curtain side-impact air bags¹ for all 3 rows with roll-over sensing
- Rear door child security locks
- OnStar® 6-months Directions & Connections Plan² with Turn-by-Turn Navigation³ (fleet delete available)
- StabiliTrak® stability enhancement system with traction control
- PASS-Key III theft-deterrent system
- Daytime Running Lamps and automatic lamp control
- Tire Pressure Monitoring System9

Interior

- Front reclining bucket seats
- 8-passenger seating with 2nd-row 60/40 split-bench and 3rd-row 60/40 split-bench seat
- Front and rear climate control
- Tilt/telescoping adjustable steering column

- AM/FM stereo with CD/MP3,
- XM® Radio³ with a 3-month trial (fleet delete available on SL)
- · Rear-window defogger
- Remote Keyless Entry
- Programmable power door locks
- Cruise control

Mechanical

- Front- or all-wheel drive
- 3.6L V6 SIDI VVT with 288 hp and 270 lb.-ft torque
- 6-speed automatic transmission
- 4-wheel disc antilock brake system with panic brake assist
- Independent front and rear suspension
- Power steering

Exterior


- Intermittent front windshield wipers
- Dual halogen projector headlamps
- P255/65R18 all-season tires
- Painted aluminum wheels
- Roof rails
- Rear liftgate with wiper/washer

SELECTED OPTIONAL FEATURES

- Seating options: 7-passenger seating with 2nd-row Captain's Chairs, 8-way power driver, perforated leather seating, heated front seats, heated and cooled front seats, memory driver seat
- Tri-zone automatic climate control
- Household-style, 3-prong 115-volt power outlet
- Dual SkyScape 2-panel power sunroof
- Audio options: rear seat DVD entertainment system, steering wheel-mounted controls, touch-screen navigation system,¹¹ Bose premium speaker system
- Bluetooth® wireless technology for select phones¹7
- XM[®] NavTraffic³
- Trailering equipment
- Compact spare tire and jack
- HID headlamps
- Power liftgate
- Remote Vehicle Starter System
- Rearview camera system
- Ultrasonic Rear Parking Assist









The GMC Terrain is a compact crossover that blends distinctive design with outstanding efficiency. It features an innovative interior with generous rear seat room and passenger/cargo versatility. It is available in SLE and SLT trim, with available all-wheel drive. Two engines are offered, each with direct injection and variable valve timing technology.

NEW FOR 2011

- 3.0L SIDI V6 with FlexFuel¹³ capability available
- OnStar® 6-months Directions & Connections Plan² with Turn-by-Turn Navigation³ (fleet delete available)

MODEL AVAILABILITY

Crossover
TLF26
TLH26
TLG26
TLK26
TLJ26
TLM26

SPECIFICATIONS (inches unless otherwise stated)

For important legal disclosures, click here to go to last page.

CI LOII IOATIOITO (IIIOTICO CITICOO C	otiloi wioc otatoa)	
Wheelbase 112.5		
Length	185.3	
Width	72.8	
Height	66.3	
Seating f/r	2/3	
Head room f/r	39.8/39.2	
Shoulder room f/r	55.7/55.3	
Leg room f/r	41.2/39.9	
Max. cargo vol.4 (cubic feet)	63.9	
Approx. fuel capacity (gallons)	18 (I4); 20 (V6)	
Max. towing capacity ⁷ (pounds)	1500 (I4); 3500 (V6)	

SELECTED STANDARD FEATURES

Safety and Security

- Dual-stage frontal and sideimpact air bags for driver and right-front passenger and head curtain side-impact air bags for front and rear outboard seating positions, includes Passenger Sensing System¹
- LATCH (Lower Anchors and Top tethers for CHildren) system
- Rear door child security locks
- StabiliTrak® stability enhancement system and traction control
- Daytime Running Lamps
- OnStar® 6-months Directions & Connections Plan² with Turn-by-Turn Navigation³ (fleet delete available)
- Tire Pressure Monitoring System⁹

Interior

- Front reclining bucket seats with driver power lumbar and power height adjuster
- Multi-flex sliding, reclining rear seat with 60/40 split seatback
- Floor console with armrest
- Air conditioning

Cruise control

- Driver Information Center with compass
- Remote Keyless Entry
- Tilt/telescoping steering column
- AM/FM stereo with CD/MP3, USB port,¹⁸ digital clock, auxiliary input jack, XM[®] Radio³ with a 3-month trial (fleet delete available)
- Inside rearview self-dimming mirror with rearview camera

Mechanical

- Front-wheel drive
- 2.4L SIDI I-4 engine with 182 hp
- 6-speed automatic transmission
- 4-wheel disc antilock brake system
- 4-wheel independent suspension
- Variable-assist electric power steering

Exterior

- Front halogen fog lamps
- Intermittent front and rear wipers
- Folding, power rearview mirrors
- P225/65R17 all-season tires and painted aluminum wheels
- Rear liftgate

SELECTED OPTIONAL FEATURES

- 3.0L SIDI V6 FlexFuel¹³ engine with 264 hp includes variableassist hydraulic power steering
- All-wheel drive
- Seat options: 8-way power driver seat, leather appointed seating, heated front seats
- Memory Package
- Cargo Package
- Power sunroof
- Audio options: Pioneer premium 8-speaker system, steering wheel controls, navigation system,¹¹ DVD rear seat entertainment
- Bluetooth® wireless technology for select phones¹7
- Trailering equipment
- 18-machined aluminum wheels
- 19-inch chrome clad aluminum wheels
- Luggage rack crossbars
- Remote Vehicle Starter System
- Power programmable rear liftgate with fixed glass
- Rear parking assist







YUKON/YUKON XL/DENALI



OVERVIEW

The GMC Yukon and Yukon XL, plus the Denali, convey Professional Grade qualities with distinct designs and premium value. Two sizes are available with a wide range of capabilities.

NEW FOR 2011

- Rear audio system controls standard on retail models
- Front bucket seats standard on retail models
- OnStar® 6-months Directions & Connections Plan² with Turn-by-Turn Navigation³ (fleet delete available)

FOR THE YUKON HYBRID, SEE THE HYBRID SECTION.

MODEL AVAILABILITY

	Yukon	Yukon XL
Yukon 2WD/Yukon Denali 2WD	TC10706	-
Yukon 4WD/Yukon Denali AWD	TK10706	-
Yukon XL 2WD/Yukon XL Denali 2WD ½-to	n -	TC10906
Yukon XL 4WD/Yukon XL Denali AWD 1/2-to	n -	TK10906
Yukon XL 2WD ¾-ton	-	TC20906
Yukon XL 4WD ¾-ton	-	TK20906

SPECIFICATIONS (inches unless otherwise stated)

CI ZOII IOI IOI (IIIOIIIO GIIIO	o other wide otated	
Wheelbase	116.0	130.0
Length	202.0	222.4
Width	79.0	79.1
Height	76.9	76.8
Seating f/m/r (maximum)	3/3/3	3/3/3
Head room f/m/r	41.1/39.2/37.9	41.1/38.5/38.1
Shoulder room f/m/r	65.3/65.2/61.7	65.3/65.2/64.7
Leg room f/m/r	41.3/39.0/25.6	41.3/39.5/34.9
Max. cargo vol.4 (cubic feet)	108.9	137.4
Approx. fuel capacity (gallons)	26	31(1/2-ton); 39 (3/4-ton)
Max. towing capacity ⁷ (pounds)	8500	9600
Minimum ground clearance	9.0	9.1

SELECTED STANDARD FEATURES

Safety and Security

- Dual-stage front and side-impact air bags with Passenger Sensing System¹
- Head curtain side-impact air bags¹ with rollover sensor
- LATCH (Lower Anchors and Top tethers for CHildren) system
- Tire Pressure Monitoring System9
- OnStar® 6-months Directions & Connections Plan² with Turn-by-Turn Navigation³ (fleet delete available)
- StabiliTrak® stability enhancement system with Proactive Roll Avoidance
- PASS-Key III theft-deterrent system
- Daytime Running Lamps and automatic lamp control

Interior

- Front bucket seats (retail)
- 2nd-row 60/40 split-folding bench seat
- 3rd-row 50/50 split-folding bench seat
- Remote Keyless Entry and Vehicle Starter System

- Tri-zone climate control
- Power adjustable pedals
- AM/FM with CD/MP3, USB port,¹⁸ rear audio
- Bluetooth® wireless technology for select phones and XM® Radio³ with a 3-month trial (fleet delete available)

Mechanical

- Vortec 5.3L V8 SFI FlexFuel¹³ with Active Fuel Management (Yukon, Yukon XL ½-ton)
- 6-speed automatic transmission
- 4-wheel disc antilock brake system
- Rear locking differential
- Single speed transfer case (4WD)
- Trailering equipment

Exterior

- Assist steps
- Ultrasonic Rear Parking Assist
- Rearview camera system
- P265/70R17 all-season tires
- Luggage rack side rails (fleet delete available)
- Rear liftgate with liftglass, wiper/washer

SELECTED OPTIONAL FEATURES

- Seating options: 40/20/40 splitbench reclining front seats with lockable storage (standard on 1SA), 2nd-row bucket seats, leather seating surfaces, heated 1st and 2nd row, power lumbar, memory
- Power release 2nd-row seats
- Audio options: touch-screen navigation system, ¹¹ Bose system, rear seat DVD entertainment
- XM® NavTraffic³
- Vortec 6.0L V8 VVT FlexFuel¹³ (standard Yukon XL ¾-ton)
- Vortec 6.2L V8 with 403 hp (standard Denali)
- Autotrac 2-speed transfer case (4WD)
- Autoride suspension
- Z71 Off-Road Suspension
- Heavy-Duty Trailering Package
- 20-in. wheels14
- Outside mirror options: power folding, turn signal, curb-tilt, driver auto-dimming
- Side Blind Zone Alert
- Fleet Package
- Power liftgate

Shown with optional equipment

Shown with optional equipment







The Chevrolet Volt is an electric vehicle with extended-range capability. It is designed to drive up to 40 miles (assumes fully charged battery) on electricity without using gasoline or producing tailpipe emissions. When the Volt's lithium-ion battery is depleted, an engine/generator seamlessly operates to extend the total driving range to about 300 miles. Production begins late this year.

Please visit Chevy.com/Volt or ChevroletVoltAge.com for more information.











PRELIMINARY SPECIFICATIONS

Overview	
Body style/driveline:	Five-door, front-wheel-drive sedan
Description:	Electric vehicle with extended-range capability
Assembly location:	Hamtramck Assembly, Hamtramck, Mich.
Battery manufacturing location:	Brownstown Township, Mich.
Performance	
Top speed (kph):	100
EV range (city):	Up to 40 miles * (based on EPA city cycle); actual mileage may vary depending on driving habits/conditions, weather and battery age
Extended range:	300 miles on a full tank of gasoline
Battery System	
Type:	Lithium-ion
Energy:	16 kWh

Power (kW/hp):	111/150
Torque (lbft. /Nm):	273/370
Charging Times	
120 V:	About 8 hours (actual charge times may vary)
240 V:	About 3 hours (actual charge times may vary)
Chassis/Suspension	
Front:	Independent McPherson struts
Rear:	Compound crank twist axle
Steering type:	Electric power assist
Brakes	
Type:	Four-wheel disc, fully regenerative to
	maximize energy capture
Wheels/Tires	
Wheel size and type:	17-inch forged aluminum
Tires:	Specially developed low rolling-
	resistance

444/450

Electric Drive Unit

DIMENSIONS

Exterior (in.)		
Wheelbase:	105.7	
Length:	177.0	
Width:	70.8	
Height:	56.3	
Interior		
Seating capacity (front / rear):	4	
Capacities		
Cargo volume4 (cu.ft.):	10.6	

^{*} Assumes fully charged battery. Actual range depends on driving habits, weather conditions, terrain and the operation of electrical features in the vehicle. Vehicle features and performance capabilities subject to change without notice.

Please visit Chevy.com/Volt or ChevroletVoltAge.com for more information.



ESCALADE 2-MODE HYBRID



OVERVIEW

Escalade Hybrid combines power and strength with trademark Cadillac styling and technology. Inside, there is room to seat up to 8 people comfortably and carry all their cargo⁴ too. And an Escalade Hybrid model is available in both Hybrid and Platinum Hybrid models, 4WD and 2WD. Available at participating dealers.

FOR ESCALADE AND ESCALADE ESV MODELS, SEE SPORT UTILITY/CROSSOVER SECTION.

FOR ESCALADE EXT, SEE FULL-SIZE PICKUP SECTION.

MODEL AVAILABILITY

	Full-Size SUV
Escalade 2WD Hybrid	6C10706
Escalade 4WD Hybrid	6K10706

SPECIFICATIONS (inches unless otherwise stated)

(ourse rries states,
Wheelbase	116.0
Length	202.5
Width	79.0
Height	75.9
Seating (maximum)	2/3/3
Head room f/m/r	41.1/39.2/37.9
Shoulder room f/m/r	65.3/65.2/61.7
Leg room f/m/r	41.3/39.0/25.6
Max. cargo vol.4 (cubic feet)	108.9
Approx. fuel capacity (gallons)	26
Max. towing capacity ⁷ (pounds)	5900 (2WD)/5700 lb. (4WD)

SELECTED STANDARD FEATURES

Safety and Security

- Dual-stage front and side-impact air bags¹ with Passenger Sensing System
- Head curtain side-impact air bags¹ with rollover sensor
- StabiliTrak® stability enhancement system with Rollover Mitigation
- OnStar® 1-year Directions & Connections Plan² with Turn-by-Turn Navigation®
- Daytime Running Lamps and Twilight Sentinel®

Interior

- Front bucket seats with 14-way power, heated and cooled, leather seating surfaces and memory
- 2nd-row 60/40 split-folding heated seat
- 50/50 removable 3rd-row seat
- Floor console with rear seat audio and climate controls
- Auto-dimming mirror with outside temperature
- Driver Information Center
- Tri-zone automatic climate control
- Remote Vehicle Starter System

- Rearview camera system
- Power adjustable pedals
- AM/FM stereo with CD/DVD/MP3, navigation radio,¹¹ Bose 5.1 Studio Surround, rear audio controls, USB port,¹⁸ XM® Radio³ with a 3-month trial, XM® NavTraffic,³ Bluetooth® wireless techology for select phones¹⁷

Mechanical

- Vortec 6.0L with 332 hp (Hybrid)
- Strong hybrid automatic transmission
- 4-wheel disc antilock brake system
- Automatic rear locking differential
- Magnetic Ride Control suspension
- Full-function traction control
- Trailering equipment

Exterior

- Xenon HID headlamps
- P285/45R22 all-season tires
- 22-inch aluminum wheels¹⁴
- Power folding rearview mirrors with ground illumination, turn signals, curb-tilt, driver auto-dimming
- Ultrasonic Rear Parking Assist
- Rear power liftgate with liftglass

2-MODE HYBRID FEATURES

The 2-Mode is a patented hybrid technology with two modes optimized for city and highway driving.

- First mode: At low speed and light loads, the vehicle can operate by electric power or engine power or any combination
- Second mode: Primarily for highway speeds providing electric assist and full V8 power when needed. It integrates sophisticated electronic controls, Active Fuel Management™, cam phasing and late-intake valve closure for efficient engine operation
- 2-Mode system allows for more compact packaging because powerful electric motors are designed to fit within the space of a conventional automatic transmission
- 300-volt battery pack is larger than typical battery, but fits in without compromising passenger space. No plug-in is required



41U	Black Raven	GGW	Galaxy Gray Metallio
51U	Gold Mist Metallic	GGZ	Silver Lining Metalli
80U	Infrared Tintcoat ¹⁰	GHA	Mocha Steel Metalli (new)
98U	White Diamond Tricoa	at ¹⁰ GLF	Blue Frost Metallic ¹⁰ (new)
GAR	Black Ice Metallic ¹⁰		
GGU	Evolution Green Metallic ¹⁰ (new)		



SILVERADO 2-MODE HYBRID



OVERVIEW

The Chevrolet Silverado Hybrid (available at participating dealers) uses GM's patented 2-Mode Hybrid system and a powerful 6.0L gas V8 engine. The Silverado Hybrid delivers highly efficient performance while maintaining full-size pickup capability. It is available as a Crew Cab Short Box in 2WD or 4WD versions.

NEW FOR 2011

 OnStar® 6-months Directions & Connections Plan² with Turn-by-Turn Navigation³

FOR OTHER SILVERADO MODELS, SEE FULL-SIZE PICKUP SECTION.

MODEL AVAILABILITY

	Full-Size Pickup
Silverado Hybrid 2WD	CC10543
Silverado Hybrid 4WD	CK10543

SPECIFICATIONS (inches unless otherwise stated)

of Lott IoAl Iold (Illulies ulless o	uici wise stateu)
Wheelbase	143.5
Length	229.9
Width	80.0
Height	73.8
Seating f/r (maximim)	3/3
Head room f/r	41.5/40.6
Shoulder room f/r	65.2/65.2
Leg room f/r	41.3/38.7
Box length (feet)	5.7
Approx. fuel capacity (gallons)	26
GVWR⁵ (pounds)	7100 (2WD)/7300 (4WD)
Max. payload ⁶ (pounds)	1459 (2WD)/1418 (4WD)
Max. towing capacity ⁷ (pounds)	6100 (2WD)/5900 (4WD)

SELECTED STANDARD FEATURES

Safety and Security

- Frontal and side-impact air bags¹ with Passenger Sensing System
- Head curtain side-impact air bags¹
- Daytime Running Lamps and automatic lamp control
- StabiliTrak® stability enhancement system
- OnStar® 6-months Directions & Connections Plan² with Turn-by-Turn Navigation®

Interior

- · Reclining front split-bench seat
- Rear bench fold-up seat
- Tilt adjustable steering column
- Dual-zone climate control
- AM/FM stereo with CD/MP3, XM® Radio³ with a 3-month trial (fleet delete available)
- Bluetooth® wireless technology for select phones¹7
- Driver Information Center
- Power door locks and windows

Mechanical

Strong hybrid automatic transmission

- 4-wheel disc antilock brake system with regenerative braking
- · Locking rear axle differential
- Z85 independent front and multileaf rear suspension
- Trailering equipment

Exterior

- Tonneau cover
- Foldaway rearview mirrors
- EZ-Lift Tailgate Package
- P265/65R18 quiet-tuned tires
- 18-in. Chrome-Clad aluminum wheels

SELECTED OPTIONAL FEATURES

- Seating options: power, bucket seats, leather seating surfaces
- Power adjustable pedals
- Audio options: USB port,¹⁸ navigation system,¹¹ Bose audio
- XM® NavTraffic³
- Remote Vehicle Starter System (dealer-installed)
- Rearview camera system
- Ultrasonic Rear Parking Assist
- Fog lamps

2-MODE HYBRID FEATURES

The 2-Mode is a patented hybrid technology with two modes optimized for city and highway driving.

- First mode: At low speed and light loads, the vehicle can operate by electric power or engine power or any combination
- Second mode: Primarily for highway speeds providing electric assist and full V8 power when needed. It integrates sophisticated electronic controls, Active Fuel Management[™], cam phasing and late-intake valve closure for efficient engine operation
- 2-Mode system allows for more compact packaging because powerful electric motors are designed to fit within the space of a conventional automatic transmission
- 300-volt battery pack is larger than typical battery, but fits in without compromising passenger space. No plug-in is required



AVAILABLE EXTERIOR COLORS15



Table of Contents



THILE 2-MODE HYBRID



OVERVIEW

Tahoe Hybrid (available at participating dealers), with GM's unique 2-Mode Hybrid Technology, provides efficient performance – plus full-size towing and payload capability. Available with both 4WD and 2WD.

FOR OTHER TAHOE MODELS, SEE SPORT UTILITY/CROSSOVER SECTION.

NEW FOR 2011

- Municipal Package:
- Optional Single Power Distribution Center
- Optional Dual Power Distribution Center

MODEL AVAILABILITY

Full-Size SUV
CC10706
CK10706

SPECIFICATIONS (inches unless otherwise stated)

Ci Lon IoA Iono (monos umoso otno wise stated)		
Wheelbase	116.0	
Length	202.0	
Width	79.0	
Height	74.6	
Seating f/m/r (maximim)	2/3/3	
Head room f/m/r	41.1/34.1/37.9	
Shoulder room f/m/r	65.3/65.2/61.7	
Leg room f/m/r	41.3/39.0/25.6	
Max. cargo vol.4 (cubic feet)	108.9	
Approx. fuel capacity (gallons)	24	
Max. towing capacity ⁷ (pounds)	6200 (2WD)/5900 (4WD)	

SELECTED STANDARD FEATURES

Safety and Security

- Dual-stage front air bags¹ with Passenger Sensing System
- Head curtain side-impact air bags¹ with rollover sensor
- Tire Pressure Monitoring System9
- OnStar® 6-months Directions & Connections Plan² with Turn-by-Turn Navigation³
- StabiliTrak® stability enhancement system with Proactive Roll Avoidance and traction control
- PASS-Key III theft-deterrent system
- Daytime Running Lamps and automatic lamp control
- Rearview Camera System

Interior

- Front 6-way power heated bucket seats, leather seating surfaces
- 2nd-row 60/40 split-folding bench seat
- 3rd-row removable 50/50 splitbench seats
- Driver Information Center
- 6 auxiliary power outlets
- Remote Keyless Entry and Remote Vehicle Starter System

- AM/FM with CD/MP3, USB port,¹⁸
 XM® Radio³ with a 3-month trial,
 navigation system,¹¹ Bose speaker
 system, rear audio controls
- XM® NavTraffic³
- Bluetooth® wireless technology for select phones¹7

Mechanical

- Vortec 6.0L V8 SFI engine LIVC with Active Fuel Management™
- Hybrid Propulsion Electric with 300-volt Energy Storage System
- Strong hybrid automatic transmission
- 4-wheel disc antilock brake system with regenerative braking

Exterior

- Aluminum streamlined hood
- Dual-port grille with large air intake
- Streamlined fascias, running boards and wheel openings
- Power-folding, heated mirrors
- · Lightweight aero-efficient wheels
- Aluminum rear liftgate, wiper/washer
- Ultrasonic Rear Parking Assist

2-MODE HYBRID FEATURES

The 2-Mode is a patented hybrid technology with two modes optimized for city and highway driving.

- First mode: At low speed and light loads, the vehicle can operate by electric power or engine power or any combination
- Second mode: Primarily for highway speeds providing electric assist and full V8 power when needed. It integrates sophisticated electronic controls, Active Fuel Management[™], cam phasing and late-intake valve closure for efficient engine operation
- 2-Mode system allows for more compact packaging because powerful electric motors are designed to fit within the space of a conventional automatic transmission
- 300-volt battery pack is larger than typical battery, but fits in without compromising passenger space. No plug-in is required





AVAILABLE EXTERIOR COLORS¹⁵



For important legal disclosures, click here to go to last page



SIERRA 2-MODE HYBRID



OVERVIEW

The GMC Sierra Hybrid (available at participating dealers) uses GM's patented 2-Mode Hybrid system and a powerful 6.0L gas V8 engine. The Sierra Hybrid delivers highly efficient performance while maintaining full-size pickup capability. It is available as a Crew Cab Short Box in 2WD or 4WD versions.

NEW FOR 2011

 OnStar® 6-months Directions & Connections Plan² with Turn-by-Turn Navigation⁸

FOR OTHER SIERRA MODELS, SEE FULL-SIZE PICKUP SECTION.

MODEL AVAILABILITY

	Full-Size Pickup
Sierra Hybrid 2WD	TC10543
Sierra Hybrid 4WD	TK10543

SPECIFICATIONS (inches unless otherwise stated)

Circles dilicis dilicis stated)		
Wheelbase	143.5	
Length	229.9	
Width	80.0	
Height	73.8	
Seating f/r (maximim)	3/3	
Head room f/r	41.5/40.6	
Shoulder room f/r	65.2/65.2	
Leg room f/r	41.3/38.7	
Box length (feet)	5.7	
Approx. fuel capacity (gallons)	26	
GVWR⁵ (pounds)	7100 (2WD)/7300 (4WD)	
Max. payload ⁶ (pounds)	1459 (2WD)/1418 (4WD)	
Max. towing capacity ⁷ (pounds)	6100 (2WD)/5900 (4WD)	

SELECTED STANDARD FEATURES

Safety and Security

- Frontal and side-impact air bags¹ with Passenger Sensing System
- Head curtain side-impact air bags¹
- Daytime Running Lamps and automatic lamp control
- StabiliTrak® stability enhancement system
- OnStar® 6-months Directions & Connections Plan² with Turn-by-Turn Navigation®

Interior

- · Reclining front split-bench seat
- Rear bench fold-up seat
- Tilt adjustable steering column
- Cruise control
- Dual-zone climate control
- AM/FM stereo with CD/MP3, XM® Radio³ with a 3-month trial
- Bluetooth® wireless technology for select phones¹7
- Driver Information Center
- · Power door locks and windows

Mechanical

Strong hybrid automatic transmission

4-wheel disc antilock brake

· Locking rear axle differential

system with regenerative braking

- Z85 independent front and multileaf rear suspension
- Trailering equipment

Exterior

- Tonneau cover
- Foldaway rearview mirrors
- EZ-Lift Tailgate Package
- P265/65R18 quiet-tuned tires
- 18-in. Chrome-Clad aluminum wheels

SELECTED OPTIONAL FEATURES

- Seating options: power, bucket seats, leather seating surfaces
- Power adjustable pedals
- Audio options: USB port,¹⁸ navigation system,¹¹ Bose audio
- XM® NavTraffic³
- Remote Vehicle Starter System (dealer-installed)
- Rearview camera system
- Ultrasonic Rear Parking Assist
- Fog lamps

2-MODE HYBRID FEATURES

The 2-Mode is a patented hybrid technology with two modes optimized for city and highway driving.

- First mode: At low speed and light loads, the vehicle can operate by electric power or engine power or any combination
- Second mode: Primarily for highway speeds providing electric assist and full V8 power when needed. It integrates sophisticated electronic controls, Active Fuel Management[™], cam phasing and late-intake valve closure for efficient engine operation
- 2-Mode system allows for more compact packaging because powerful electric motors are designed to fit within the space of a conventional automatic transmission
- 300-volt battery pack is larger than typical battery, but fits in without compromising passenger space. No plug-in is required



AVAILABLE EXTERIOR COLORS¹⁵



GGW Storm Gray Metallic

GGZ Pure Silver Metallic



YUKON 2-MODE HYBRID



OVERVIEW

Yukon Hybrid (available at participating dealers), with GM's unique 2-Mode Hybrid Technology, provides fuel efficiency (2010 EPA-estimated 21 city/22 higway for 2WD) – plus full-size towing and payload capability.

Available in Yukon and Yukon Denali versions with either 4WD or 2WD.

FOR OTHER YUKON MODELS, SEE SPORT UTILITY/CROSSOVER SECTION.

MODEL AVAILABILITY

	Full-Size SUV
Yukon 4HY 2WD	TC10706
Yukon 4HY 4WD	TK10706
Yukon Denali 5HY 2WD	TC10706
Yukon Denali 5HY 4WD	TK10706

SPECIFICATIONS (inches unless otherwise stated)

of Lott to the (inches unioss	otrici wisc stated)
Wheelbase	116.0
Length	202.0
Width	79.0
Height	76.9
Seating f/m/r (maximim)	2/3/3
Head room f/m/r	41.1/34.1/37.9
Shoulder room f/m/r	65.3/65.2/61.7
Leg room f/m/r	41.3/39.0/25.6
Max. cargo vol.4 (cubic feet)	108.9
Approx. fuel capacity (gallons)	25
Max. towing capacity ⁷ (pounds)	6200 (2WD)/5900 (4WD)

SELECTED STANDARD FEATURES

Safety and Security

- Dual-stage front air bags¹ with Passenger Sensing System
- Head curtain side-impact air bags¹ with rollover sensor
- Tire Pressure Monitoring System⁹
- OnStar® 6-months Directions & Connections Plan² with Turn-by-Turn Navigation⁸
- StabiliTrak® stability enhancement system with Proactive Roll Avoidance and traction control
- PASS-Key III theft-deterrent system
- Daytime Running Lamps and automatic lamp control
- Rearview Camera System

Interior

- Front 6-way power heated bucket seats with leather seating surfaces
- 2nd-row 60/40 split-folding bench seat
- 3rd-row removable 50/50 splitbench seats
- Driver Information Center
- 6 auxiliary power outlets
- Remote Keyless Entry and Remote Vehicle Starter System

- AM/FM with CD/MP3, XM® Radio³ with a 3-month trial, navigation system,¹¹ Bose speaker system, rear audio controls
- XM® NavTraffic³
- Bluetooth® wireless technology for select phones¹7

Mechanical

- Vortec 6.0L V8 SFI engine LIVC with Active Fuel Management™
- Hybrid Propulsion Electric with 300-volt Energy Storage System
- Strong hybrid automatic transmission
- 4-wheel disc antilock brake system with regenerative braking

Exterior

- Lowered 10mm in the front
- · Aluminum streamlined hood
- Grille with large air intake
- Streamlined fascias, running boards and wheel openings
- Power-folding, heated mirrors
- · Lightweight aero-efficient wheels
- Aluminum rear liftgate, wiper/washer
- Ultrasonic Rear Parking Assist

2-MODE HYBRID FEATURES

The 2-Mode is a patented hybrid technology with two modes optimized for city and highway driving.

- First mode: At low speed and light loads, the vehicle can operate by electric power or engine power or any combination
- Second mode: Primarily for highway speeds providing electric assist and full V8 power when needed. It integrates sophisticated electronic controls, Active Fuel Management™, cam phasing and late-intake valve closure for efficient engine operation
- 2-Mode system allows for more compact packaging because powerful electric motors are designed to fit within the space of a conventional automatic transmission
- 300-volt battery pack is larger than typical battery, but fits in without compromising passenger space. No plug-in is required





AVAILABLE EXTERIOR COLORS15





Chevrolet Colorado's spacious interior, wide range of payload configurations and seating for up to six make it an outstanding choice for just about any commercial or personal need.

Engine Availability

- 2.9L DOHC L4 with 185 horsepower
- 3.7L DOHC L5 with 242 horsepower
- 5.3L V8 with 300 horsepower

NEW FOR 2011

• OnStar® 6-months Directions & Connections Plan² with Turn-by-Turn Navigation⁸ (fleet delete available)

SELECTED STANDARD FEATURES

Safety and Security

- Front air bags1 with Passenger Sensing System
- Head curtain side-impact air bags1
- StabiliTrak® stability enhancement system
- PASSlock theft-deterrent system
- Daytime Running Lamps and automatic lamp control
- OnStar® 6-months Directions & Connections Plan² with Turn-by-Turn Navigation⁸ (fleet delete available)
- Tire Pressure Monitoring System⁹

Table of Contents

Interior

- 60/40 split-bench front seat
- Air conditioning

- Driver Information Center
- Tilt adjustable steering column
- AM/FM stereo with digital clock

Mechanical

- 5-speed manual transmission
- Front disc/rear drum antilock brake system
- Insta-Trac 4-wheel drive (4WD)
- Front independent and rear leaf spring suspension

Exterior

- Intermittent windshield wipers
- Foldaway rearview mirrors
- 16-inch all-season tires
- Pickup box with 2-position tailgate and bedliner

SELECTED OPTIONAL FEATURES

- Seating options: front reclining bucket seats, leather seating surfaces, heated, 8-way driver power, 6-way front passenger power
- Inside rearview auto-dimming mirror with compass and outside temperature display included in Power Convenience Package
- Rear sliding window (not available on Regular Cab 1LT)
- Audio options: CD and MP3 players, XM® Radio3
- 4-speed automatic transmission
- Z71 Suspension
- Automatic locking rear differential
- 16- and 17-inch aluminum wheels
- Remote Keyless Entry



SPECIFICATIONS

Model	Box Length (feet)	Model Number/ Drivetrain	Wheelbase (inches)	GVWR ⁵ (pounds)	Maximum Payload ⁶ (pounds)	Maximum Trailer Weight ⁷ (pounds)	Seating
Regular Cab	6	CS15403/RWD	111.3	4850	1484	4000	3
	6	CT15403/4WD	111.3	5150	1465	4000	3
Extended Cab	6	CS15653/RWD	126.0	5000	1441	6000	5
	6	CT15653/4WD	126.0	5300	1422	6000	5
Crew Cab	5	CS15643/RWD	126.0	5000	1272	6000	6
	5	CT15643/4WD	126.0	5300	1230	6000	6

AVAILABLE EXTERIOR COLORS¹⁵



64





GMC Canyon delivers on Professional Grade with power, comfort, cargo room and a wide range of standard and optional features. It's the midsize pickup truck suited for fleet and commercial buyers.

Engine Availability

- 2.9L DOHC L4 with 185 horsepower
- 3.7L DOHC L5 with 242 horsepower
- 5.3L V8 with 300 horsepower

NEW FOR 2011

 OnStar® 6-months Directions & Connections Plan² with Turn-by-Turn Navigation³ (fleet delete available)

SELECTED STANDARD FEATURES

Safety and Security

- Front air bags¹ with Passenger Sensing System
- Head curtain side-impact air bags¹
- StabiliTrak® stability enhancement system
- PASSlock theft-deterrent system
- Daytime Running Lamps and automatic lamp control
- OnStar® 6-months Directions & Connections Plan² with Turn-by-Turn Navigation³ (fleet delete available)
- Tire Pressure Monitoring System9

Interior

- 60/40 split-bench front seat
- Air conditioning

- Driver Information Center
- Tilt adjustable steering column
- AM/FM stereo with digital clock

Mechanical

- 5-speed manual transmission
- Front disc/rear drum antilock brake system
- Insta-Trac 4-wheel drive (4WD)
- Front independent and rear leaf spring suspension

Exterior

- Intermittent windshield wipers
- Foldaway rearview mirrors
- 16-inch all-season tires
- Pickup box with 2-position tailgate and bedliner

SELECTED OPTIONAL FEATURES

- Seating options: front reclining bucket seats, leather seating surfaces, heated, power lumbar, 8-way driver power, 6-way front passenger power
- Inside rearview auto-dimming mirror with compass and outside temperature display included in Power Convenience Package
- Rear sliding window
- Audio options: CD and MP3 players, XM® Radio³
- 4-speed automatic transmission
- Z71 Suspension
- Automatic locking rear differential
- 16- and 17-inch aluminum wheels
- Remote Keyless Entry



SPECIFICATIONS

Model	Box Length (feet)	Model Number/ Drivetrain	Wheelbase (inches)	GVWR ⁵ (pounds)	Maximum Payload ⁶ (pounds)	Maximum Trailer Weight ⁷ (pounds)	Seating
Regular Cab	6	TS15403/RWD	111.3	4850	1484	4000	3
	6	TT15403/4WD	111.3	5150	1465	4000	3
Extended Cab	6	TS15653/RWD	126.0	5000	1441	6000	5
	6	TT15653/4WD	126.0	5300	1422	6000	5
Crew Cab	5	TS15643/RWD	126.0	5000	1272	6000	6
	5	TT15643/4WD	126.0	5300	1230	6000	6







Combining the best elements of a luxury SUV and versatile pickp truck, the Escalade EXT is easily recognized as a Cadillac. The Utility Enhancement System includes a Midgate® that changes from passenger to cargo capability.

Engine Availability

 Vortec 6.2L VVT V8 with 403 hp, FlexFuel¹³ capability and Active Fuel Management

SELECTED STANDARD FEATURES

Safety and Security

- Dual-stage front and side-impact air bags¹ with Passenger Sensing System
- Head curtain side-impact air bags¹ with rollover sensor
- StabiliTrak® stability enhancement system with Rollover Mitigation
- OnStar® 1-year Directions & Connections Plan² with Turn-by-Turn Navigation³
- Daytime Running Lamps and Twilight Sentinel®

Interior

- Front bucket seats with 14-way power, heated, leather seating surfaces and memory
- Heated and cooled front seats
- 60/40 split-bench rear seat
- Folding Midgate®
- Floor console
- Auto-dimming mirror with outside temperature display
- Driver Information Center
- Dual-zone automatic climate control
- Remote Vehicle Starter System
- Power adjustable pedals

- Rearview camera system
- AM/FM stereo with CD/DVD/MP3, USB port, ¹⁸ Bose 5.1 Studio Surround, rear audio controls, XM® Radio³ 3-month trial
- XM® NavTraffic3
- Bluetooth® wireless technology for select phones¹7

Mechanical

- 6-speed automatic transmission
- 4-wheel disc antilock brake system
- Automatic rear locking differential
- Road-sensing shock absorbers
- Full-function traction control
- Trailering equipment

Exterior

- Xenon HID headlamps
- P265/65R18 all-season tires
- 18-inch aluminum wheels
- Assist steps
- Utility Enhancement System with Midgate®
- Power folding rearview mirrors with ground illumination, turn signals, curb-tilt, driver autodimming
- Ultrasonic Rear Parking Assist

SELECTED OPTIONAL FEATURES

- Heated steering wheel
- Power sunroof
- Rear-seat DVD entertainment system
- IntelliBeam headlamps
- 22-inch aluminum wheels14
- Power-retractable assist steps
- Livery Package



SPECIFICATIONS

	Model	Model Number/ Drivetrain	Wheelbase (inches)	GVWR ⁵ (pounds)	Maximum Payload ⁶ (pounds)	Maximum Trailer Weight ⁷ (pounds)	Seating
Escalade EXT	AWD 1/2-ton	6K10706/AWD	130.0	7200	1150	7500	6





Avalanche combines the passenger comfort attributes of a full-size SUV with the cargo capabilities of a full-size pickup truck. Fleet customers will find these features, along with outstanding Chevrolet value, only with the Avalanche.

Engine Availability

• Vortec 5.3L 320 hp FlexFuel¹³ V8

NEW FOR 2011

- Front bucket seats standard
- Floor console standard
- · Luggage rack center and side rails standard
- Bluetooth® wireless technology for select phones¹⁷ standard
- Rear audio controls standard
- OnStar® 6-months Directions & Connections Plan² with Turn-by-Turn Navigation® (fleet delete available)

SELECTED STANDARD FEATURES

Safety and Security

- Dual-stage frontal and sideimpact air bags¹ with Passenger Sensing System
- Head curtain side-impact air bags¹ with rollover sensor
- Daytime Running Lamps and automatic lamp control
- OnStar® 6-months Directions & Connections Plan² with Turn-by-Turn Navigation⁸ (fleet delete available)
- StabiliTrak® stability enhancement system with Proactive Roll Avoidance

Interior

- Reclining bucket seats
- 60/40 split-bench flat-folding rear seat

- Dual-zone air conditioning
- AM/FM stereo with CD/MP3 player, USB port, 18 rear audio controls, XM® Radio3 with a 3-month trial (fleet delete available)
- Bluetooth® wireless technology for select phones¹7

Mechanical

- 6-speed automatic transmission
- 4-wheel disc antilock brake system
- · Autotrac 4-wheel drive

Exterior

- Stowable Midgate® to change from passenger to cargo space⁴
- Cargo cover; lockable top boxes
- Assist steps
- Aluminum wheels

SELECTED OPTIONAL FEATURES

- Seating options: 40/20/40 reclining split-bench seat with lockable storage, full-feature bucket seats, leather seating surfaces, heated seats, heated and cooled seats
- Automatic climate control
- Universal Home Remote
- Power adjustable pedals
- Power sunroof
- Audio options: navigation system,¹¹ Bose system, DVD rear seat entertainment system
- XM® NavTraffic3
- Locking rear differential
- Trailering Packages
- Outside mirror options: autodimming, power folding, curb-tilt, turn signals, ground illumination
- · Rearview camera system
- Remote Vehicle Starter System
- Power retractable assist steps
- Ultrasonic Rear Parking Assist



Shown with optional equipment

SPECIFICATIONS

	Model	Model Number/ Drivetrain	Wheelbase (inches)	GVWR ⁵ (pounds)	Maximum Payload ⁶ (pounds)	Maximum Trailer Weight ⁷ (pounds)	Seating
Avalanche	2WD 1/2-ton	CC10936/RWD	130.0	7000	1326	8100	6
	4WD 1/2-ton	CK10936/4WD	130.0	7200	1263	7400	6







Chevrolet Silverado continues to delight fleet owners with its comfort, capability and dependability. It was awarded Automotive Fleet's Truck of the Year for 2009.

Engine Availability

- Vortec 4.3L V6 with 195 horsepower
- Vortec 4.8L V8 with 302 horsepower and FlexFuel¹³
- Vortec 5.3L V8 with 315 horsepower, Active Fuel Management™ and FlexFuel13
- Vortec 6.2L V8 with 403 horsepower and FlexFuel¹³

NEW FOR 2011

 OnStar® 6-months Directions & Connections Plan² with Turn-by-Turn Navigation⁸ (fleet delete available)

FOR THE SILVERADO HYBRID, SEE THE HYBRID SECTION.

SELECTED STANDARD FEATURES

Safety and Security

- Frontal and side-impact air bags¹ with Passenger Sensing System
- Head curtain side-impact air bags¹
- Daytime Running Lamps and automatic lamp control
- StabiliTrak® stability enhancement system
- OnStar® 6-months Directions & Connections Plan² with Turn-by-Turn Navigation⁸ (fleet delete available)
- Tire Pressure Monitoring System⁹

Interior

- · Reclining front split-bench seat
- Rear bench fold-up seat (Extended and Crew Cab)

Shown with optional equipmen

• Tilt adjustable steering column

- Driver Information Center
- Air conditioning

Mechanical

- 4-speed automatic transmission
- Front disc/rear drum antilock brake system
- Independent front and multileaf rear suspension
- Power rack and pinion steering
- Heavy-duty battery with rundown protection

Exterior

- Intermittent windshield wipers
- Foldaway rearview mirrors
- P245/70R17 all-season tires
- 6-lug steel wheels with center caps

SELECTED OPTIONAL FEATURES

- Seating options: power, buckets, leather seating surfaces, heated
- Cruise control
- Power adjustable pedals
- Power rear sliding window
- Audio options: 6-disc CD changer, CD/MP3 player, USB port,18 navigation system, 11 Bose system, rear seat DVD entertainment system
- XM® NavTraffic³
- Bluetooth® wireless technology for select phones¹⁷
- 6-speed automatic transmission
- Autotrac 4WD
- Automatic locking rear differential
- Trailering packages
- Cargo management system
- · Outside mirror options: camper, power, heated, curb-tilt
- Aluminum wheels
- Remote Vehicle Starter System
- Rearview camera system
- EZ-Lift Tailgate Package
- Ultrasonic Rear Parking Assist
- Skid Plate Package
- Snow Plow Prep Package

For important legal disclosures, click here to go to last page.

SPECIFICATIONS

Model	Box Length (feet)	Model Number/ Drivetrain	Wheelbase (inches)	Maximum GVWR⁵ (pounds)	Maximum Payload ⁶ (pounds)	Max. Trailer Weight ⁷ (pounds)	Seating
Regular Cab	6.5	CC10703/RWD	119.0	6400	1957	9100	3
	6.5	CK10703/4WD	119.0	6400	1705	8900	3
	8.0	CC10903/RWD	133.0	6400	1818	10000	3
	8.0	CK10903/4WD	133.0	6400	1565	9800	3
Extended Cab	6.5	CC10753/RWD	143.5	6400	1476	10700	6
	6.5	CK10753/4WD	143.5	7000	1714	10400	6
	8.0	CC10953/RWD	157.5	6900	1636	9500	6
	8.0	CK10953/4WD	157.5	7000	1491	9200	6
Crew Cab	5.7	CC10543/RWD	143.5	6800	1690	10600	6
	5.7	CK10543/4WD	143.5	7000	1654	10400	6





SPECIFICATIONS Model **Box Length** Model Wheelbase Maximum Maximum Max. Trailer Seating Number/ **GVWR**⁵ Weight⁷ (feet) (inches) Payload6 Drivetrain (pounds) (pounds) (5th Wheel) (pounds) Regular Cab 8.0 CC20903/RWD 133.7 10000 4192 17800 8.0 CK20903/4WD 133.7 9900 3580 17500 3 (SRW/DRW) 8.0 CC30903/RWD 133.7 10400/12800 4592/6635 14500/14100 3 (SRW/DRW) 8.0 CK30903/4WD 133.7 10700/12800 4566/6308 17400/21700 3 **Extended Cab** 6.5 CC20753/RWD 144.2 10000 3506 17500 6 6.5 CK20753/4WD 144.2 10000 3222 17200 6 CC20953/RWD 158.2 3404 17400 8.0 10000 6 8.0 CK20953/4WD 158.2 10000 3130 16500 6 (SRW/DRW) 8.0 CC30953/RWD 158.2 11200/13000 4397/6332 17300/21500 6 (SRW/DRW) 8.0 CK30953/4WD 158.2 4420/6055 16900/21300 6 11600/13000 Crew Cab 6.5 CC20743/RWD 153.7 10000 3385 17400 6 153.7 6.5 CK20743/4WD 10000 3123 16700 6 CC20943/RWD 3292 8.0 167.7 10000 17200 6 8.0 CK20943/4WD 167.7 10000 3375 15600 6 (SRW) 6.5 4200 CC30743/RWD 153.7 11100 17200 6 (SRW) 4227 6.5 CK30743/4WD 153.7 11500 17000 6 11400/13000 4416/6223 (SRW/DRW) 8.0 CC30943/RWD 167.7 17300/21500 6 (SRW/DRW) 8.0 CK30943/4WD 167.7 11600/13000 4268/5905 16800/21100 6

OVERVIEW


The new 2011 Silverado HD is ready for enormous undertakings. It starts with an available Duramax 6.6L Turbo-Diesel V8 that generates more horsepower and torque, yet is more fuel-efficient than before (based on GM testing). To transfer all that power to the rear axle, the legendary Allison six-speed automatic transmission is available. And the foundation on which it all rests is an all new chassis — giving an improved ride and outstanding payload and towing capabilities.

Silverado. The most-dependable, longest-lasting full-size pickups on the road (dependability based on longevity: 1981-July 2009 full-size pickup registrations).

Engine Availability

- Vortec 6.0L V8 with 360 hp
- Duramax 6.6L Turbo Diesel V8 with 397 horsepower, 765 lb.-ft. of torque; B20-Diesel compatible

The high-strength, fully-boxed steel frame has torsional stiffness that's five times greater than before, helping Silverado HD haul more payload while improving ride quality. A new front suspension, with massive control arms and torsion bars, means every 4WD Silverado HD can accommodate a snow plow, when equipped with the available Snow Plow Prep Package.







Safety and Security

- Frontal air bags¹
- StabiliTrak® stability enhancement system
- Daytime Running Lamps and automatic lamp control
- Tire Pressure Monitoring System⁹ (not available with dual rear wheels)

Interior

- Reclining front 40/20/40 splitbench seat
- Rear bench fold-up seat (Extended and Crew Cab)
- Driver Information Center
- Air conditioning
- 2 power outlets
- Tilt-wheel adjustable steering column
- Front passenger assist handle
- AM/FM stereo with digital clock

Mechanical

- 6-speed automatic transmission
- 4-wheel disc antilock brake system
- Independent front and multileaf rear suspension
- Heavy-duty battery with rundown protection and retained accessory power
- External auxiliary transmission oil cooler
- Exernal engine oil cooler

Exterior

- Intermittent windshield wipers
- Foldaway rearview mirrors
- All-season or all-terrain tires
- 8-lug steel wheels with center caps
- Front frame-mounted recovery hooks
- Front and rear chrome bumpers
- Dual halogen headlamps
- · Dual cargo area lamps

SELECTED OPTIONAL FEATURES

- Side-impact and head curtain sideimpact air bags¹
- Seating options: power, buckets, leather seating surfaces, heated
- Power adjustable pedals
- Power rear sliding window
- Audio options: 6-disc CD changer, navigation system,¹¹ Bose system, DVD entertainment system
- OnStar® 6-months Directions & Connections Plan² with Turn-by-Turn Navigation®
- XM® NavTraffic³
- Bluetooth® wireless technology for select phones¹7
- Rearview camera system
- Allison 1000 6-speed automatic transmission (with Duramax)
- Z71 Suspension
- Electronic shift 4WD
- Automatic locking rear differential
- Trailering packages
- Outside mirror options: camper, power, heated, curb-tilt
- Remote Vehicle Starter System
- EZ-Lift Tailgate Package
- Ultrasonic Rear Parking Assist
- Skid Plate Package
- Snow Plow Prep Package



Confident trailering, on single-rear-wheel models, is helped with StabiliTrak and a new Trailer Sway Control (SRW models only) that senses trailer sway and automatically applies the truck's brakes and reduces engine power.

Additionally, the new exhaust brake system (requires available Duramax Diesel engine) works with the transmission, reducing the amount of conventional braking needed.





GMC Sierra continues its Professional Grade capability, along with a luxurious interior and broad lineup of body styles and powertrains.

Engine Availability

- Vortec 4.3L V6 with 195 horsepower
- Vortec 4.8L V8 with 302 horsepower with FlexFuel¹³
- Vortec 5.3L V8 with 315 horsepower, Active Fuel Management[™] and FlexFuel[™]
- Vortec 6.2L V8 with 403 horsepower and FlexFuel¹³

NEW FOR 2011

 OnStar® 6-months Directions & Connections Plan² with Turn-by-Turn Navigation³ (fleet delete available)

SELECTED STANDARD FEATURES

Safety and Security

- Frontal and side-impact air bags¹ with Passenger Sensing System
- Head curtain side-impact air bags¹
- Daytime Running Lamps and automatic lamp control
- StabiliTrak® stability enhancement system
- OnStar® 6-months Directions & Connections Plan² with Turn-by-Turn Navigation⁸ (fleet delete available)
- Tire Pressure Monitoring System⁹

Interior

• Reclining front split-bench seat

Table of Contents

 Rear bench fold-up seat (Extended and Crew Cab)

- AM/FM stereo
- Driver Information Center

Mechanical

- 4-speed automatic transmission
- Front disc/rear drum antilock brake system
- Independent front and multileaf rear suspension
- Heavy-duty battery with rundown protection

Exterior

- Intermittent windshield wipers
- Foldaway rearview mirrors
- P245/70R17 all-season tires
- 6-lug steel wheels with center caps

SELECTED OPTIONAL FEATURES

- Seating options: leather seating surfaces, heated, lumbar control
- Cruise control
- Power adjustable pedals
- Power rear sliding window
- Audio options: 6-disc CD changer, CD/MP3 player, USB port, ¹⁸ navigation system, ¹¹ Bose system, rear seat DVD entertainment system
- XM® NavTraffic³
- Bluetooth® wireless technology for select phones¹7
- 6-speed automatic transmission
- Autotrac 4WD
- Automatic locking rear differential
- Trailering packages
- All-Terrain Package
- · Cargo management system
- Outside mirror options: camper, heated, curb-tilt, turn signals
- Aluminum wheels
- Remote Vehicle Starter System
- EZ-Lift Tailgate Package
- Ultrasonic Rear Parking Assist
- Rearview camera system
- Skid Plate Package
- Snow Plow Prep Package

FOR THE SIERRA HYBRID, SEE THE HYBRID SECTION.

SPECIFICATIONS

Model	Box Length (feet)	Model Number/ Drivetrain	Wheelbase (inches)	Maximum GVWR⁵ (pounds)	Maximum Payload ⁶ (pounds)	Max. Trailer Weight ⁷ (pounds)	Seating
Regular Cab	6.5	TC10703/RWD	119.0	6400	1957	9100	3
	6.5	TK10703/4WD	119.0	6400	1705	8900	3
	8.0	TC10903/RWD	133.0	6400	1818	10000	3
	8.0	TK10903/4WD	133.0	6400	1565	9800	3
Extended Cab	6.5	TC10753/RWD	143.5	6400	1476	10700	6
	6.5	TK10753/4WD	143.5	7000	1714	10400	6
	8.0	TC10953/RWD	157.5	6900	1636	9500	6
	8.0	TK10953/4WD	157.5	7000	1491	9200	6
Crew Cab	5.7	TC10543/RWD	143.5	6800	1690	10600	6
	5.7	TK10543/4WD	143.5	7000	1654	10400	6









The new 2011 Sierra HD is ready for enormous undertakings. It starts with an available Duramax 6.6L Turbo-Diesel V8 that generates more horsepower and torque, yet is more fuel-efficient than before (based on GM testing). To transfer all that power to the rear axle, the legendary Allison six-speed automatic transmission is available. And the foundation on which it all rests is an all new chassis — giving an improved ride and outstanding payload and towing capabilities. For 2011, Sierra HD continues to be Professional Grade.

Engine Availability

- Vortec 6.0L V8 with 360 hp
- Duramax 6.6L Turbo Diesel V8 with 397 horsepower, 765 lb.-ft. of torque; B20-Diesel compatible

SPECIFICATIONS Model	Box Length (feet)	Model Number/ Drivetrain	Wheelbase (inches)	Maximum GVWR ⁵ (pounds)	Maximum Payload ⁶ (pounds)	Max. Trailer Weight ⁷ (5th Wheel) (pounds)	Seating	
Regular Cab	8.0	TC20903/RWD	133.7	10000	4192	17800	3	_
	8.0	TK20903/4WD	133.7	9900	3580	17500	3	_
(SRW/DRW)	8.0	TC30903/RWD	133.7	10400/12800	4592/6635	14500/14100	3	
(SRW/DRW)	8.0	TK30903/4WD	133.7	10700/12800	4566/6308	17400/21700	3	Π
Extended Cab	6.5	TC20753/RWD	144.2	10000	3506	17500	6	Т
	6.5	TK20753/4WD	144.2	10000	3222	17200	6	Т
	8.0	TC20953/RWD	158.2	10000	3404	17400	6	
	8.0	TK20953/4WD	158.2	10000	3130	16500	6	Т
(SRW/DRW)	8.0	TC30953/RWD	158.2	11200/13000	4397/6332	17300/21500	6	
(SRW/DRW)	8.0	TK30953/4WD	158.2	11600/13000	4420/6055	16900/21300	6	
Crew Cab	6.5	TC20743/RWD	153.7	10000	3385	17400	6	Т
	6.5	TK20743/4WD	153.7	10000	3123	16700	6	
	8.0	TC20943/RWD	167.7	10000	3292	17200	6	
	8.0	TK20943/4WD	167.7	10000	3375	15600	6	Т
(SRW)	6.5	TC30743/RWD	153.7	11100	4200	17200	6	
(SRW)	6.5	TK30743/4WD	153.7	11500	4227	17000	6	
(SRW/DRW)	8.0	TC30943/RWD	167.7	11400/13000	4416/6223	17300/21500	6	
(SRW/DRW)	8.0	TK30943/4WD	167.7	11600/13000	4268/5905	16800/21110	6	

The high-strength, fully-boxed steel frame has torsional stiffness that's five times greater than before, helping Sierra HD haul more payload while improving ride quality. A new front suspension, with massive control arms and torsion bars, means every 4WD Sierra HD can accommodate a snow plow, when equipped with the available Snow Plow Prep Package.





===== 2500HD/3500HD





SELECTED STANDARD FEATURES

Safety and Security

- Frontal air bags¹
- StabiliTrak® stability enhancement system
- Daytime Running Lamps and automatic lamp control
- Tire Pressure Monitoring System9 (not available with dual rear wheels)

Interior

- Reclining front 40/20/40 splitbench seat
- · Rear bench fold-up seat (Extended and Crew Cab)
- Driver Information Center
- Air conditioning
- 2 power outlets
- · Tilt-wheel adjustable steering
- Front passenger assist handle
- AM/FM stereo with digital clock

Mechanical

- 6-speed automatic transmission
- 4-wheel disc antilock brake system
- Independent front and multileaf rear suspension
- Heavy-duty battery with rundown protection and retained accessory power
- External auxiliary transmission oil cooler
- Exernal engine oil cooler

Exterior

- Intermittent windshield wipers
- Foldaway rearview mirrors
- All-season or all-terrain tires
- 8-lug steel wheels with center caps
- Front frame-mounted recovery hooks
- Front and rear chrome bumpers
- Dual halogen headlamps
- Dual cargo area lamps

SELECTED OPTIONAL FEATURES

- Side-impact and head curtain sideimpact air bags1
- Seating options: power, buckets, leather seating surfaces, heated
- Power adjustable pedals
- Audio options: 6-disc CD changer, navigation system, 11 Bose system, DVD entertainment system
- OnStar® 6-months Directions & Connections Plan² with Turn-by-Turn Navigation8
- XM® NavTraffic³
- Bluetooth[®] wireless technology for select phones17
- Rearview camera system
- Allison 1000 6-speed automatic transmission (w/available Duramax)
- Z71 Suspension
- Electronic shift 4WD
- · Automatic locking rear differential
- Trailering packages
- Outside mirror options: camper, power, heated, curb-tilt
- Remote Vehicle Starter System
- EZ-Lift Tailgate Package
- Ultrasonic Rear Parking Assist
- Pickup box delete
- Skid Plate Package
- Snow Plow Prep Package

Table of Contents

Confident trailering on single-rear-wheel models is helped with StabiliTrak and a new Trailer Sway Control (SRW models only) that senses trailer sway and automatically applies the truck's brakes and reduces engine power. Additionally, the new exhaust brake system (requires available Duramax Diesel engine) works with the transmission. reducing the amount of conventional braking needed.





GMC SIERRA DENALI



OVERVIEW

The Sierra Denali features a stunning combination of advanced engineering and luxurious interior appointments. The exterior includes the distinctive Denali grille and 20-inch¹⁴ chrome aluminum wheels. The high-output engine delivers 403 horsepower.

Engine Availability

• Vortec 6.2L V8 with 403 horsepower and 417 lb.-ft. of torque; includes FlexFuel13 capability

NEW FOR 2011

• Inside rearview mirror with available rear camera display when Navigation radio is not ordered

FOR SIERRA DENALI 2500HD. SEE SIERRA 2500HD/3500HD.

SPECIFICATIONS

Model	Box Length (feet)	Model Number/ Drivetrain	Wheelbase (inches)	GVWR ⁵ (pounds)	Maximum Payload ⁶ (pounds)	Maximum Trailer Weight ⁷ (pounds)	Seating
Crew Cab	5.7	TC10543/RWD	143.5	6800	1619	8600	5
	5.7	TK10543/AWD	143.5	7000	1592	9300	5

SELECTED STANDARD FEATURES

Safety and Security

- Frontal, side-impact and head curtain side-impact air bags¹ with rollover sensor
- Daytime Running Lamps with automatic lamp control
- StabiliTrak[®] stability enhancement system
- OnStar® 6-months Directions & Connections Plan² with Turn-by-Turn Navigation8
- Tire Pressure Monitoring System⁹

Interior

- Full-feature leather-appointed front bucket seats, console
- Power adjustable pedals
- AM/FM stereo with MP3/6-disc CD player, USB port,18 Bose system, XM® Radio3 with a 3-month trial, steering wheel controls
- Bluetooth® wireless technology for select phones17
- Compass, outside temperature
- Driver Information Center
- Dual-zone automatic climate control

Mechanical

- 6-speed automatic transmission with Tow/Haul mode
- 2WD or automatic all-wheel-drive system
- 4-wheel disc antilock brake system
- Locking rear differential
- Heavy-duty trailering equipment

Exterior

- Heated, power-fold rearview mirrors with turn signals, ground illumination, curb-tilt
- P275/55R20 all-season tires
- Chrome aluminum wheels
- Remote Vehicle Starter System
- Ultrasonic Rear Parking Assist
- EZ-Lift Tailgate Package

SELECTED OPTIONAL FEATURES

- Heated steering wheel
- Audio options: navigation system,11 rear seat DVD entertainment system
- XM® NavTraffic³
- Rearview camera system
- Heated and cooled front seats
- Power sunroof
- · Power sliding rear window









Chevrolet Colorado Chassis Cab gives commercial truck buyers a solid platform to meet their vocational needs. Instead of a pickup box, the chassis cab model allows specific boxes or platforms to be installed by a third-party source.

Engine Availability

• 3.7L DOHC L5 with 242 horsepower and 242 lb.-ft. of torque

NEW FOR 2011

• OnStar® 6-months Directions & Connections Plan² with Turn-by-Turn Navigation³ (fleet delete available)

Equipment from independent suppliers is not covered by the GM New Vehicle Limited Warranty. GM is not responsible for the safety or quality of independent supplier alterations.

SPECIFICATIONS

Model	Drivetrain	Model Number	Wheelbase (inches)	GVWR ⁵ (pounds)	Maximum Payload ⁶ (pounds)	Seating	
Regular Cab	RWD	CS15603	126.0	5500	2179	3	
	4WD	CT15603	126.0	5500	1982	3	

SELECTED STANDARD FEATURES

Safety and Security

- Front air bags¹ with Passenger Sensing System
- Head curtain side-impact air bags¹
- 3-point safety belts, all positions except front center
- PASSlock theft-deterrent system
- StabiliTrak® stability enhancement system
- OnStar® 6-month Directions & Connections Plan² with Turn-by-Turn Navigation® (fleet delete available)
- Daytime Running Lamps and automatic lamp control
- Tire Pressure Monitoring System⁹

Interior

- 60/40 split-bench cloth front seat
- Air conditioning
- Driver Information Center
- Tilt adjustable steering column
- AM/FM stereo with digital clock

Mechanical

- 4-speed automatic transmission
- Front disc/rear drum antilock brake system
- Front independent and rear leaf spring suspension
- Z71 Off-Road Suspension

Exterior

- 2 front frame-mounted recovery hooks
- P235/75R16 all-season tires

SELECTED OPTIONAL FEATURES

- Vinyl seat trim
- Full-width rubberized vinyl floor covering
- Audio options: CD and MP3 players, XM[®] Radio³
- Power Convenience Package with power windows, power door locks, power outside mirrors, Remote Keyless Entry, and inside rearview autodimming mirror with compass and temperature display
- Automatic locking rear differential
- Fog lamps
- Rear sliding window
- Solar-Ray deep-tinted window glass
- Elongated fuel filler neck









SPECIFICATIONS

Model	Drivetrain	Model Number	Wheelbase (inches)	Maximum GVWR⁵ (pounds)	Maximum Payload ⁶ (pounds)	Maximum Trailer Weight ⁷ (pounds)	Seating
Regular Cab	RWD	CC31003	137.5	13200	7293	NA	3
	4WD	CK31003	137.5	13200	6999	NA	3
	RWD	CC31403	162.0	13200	7205	NA	3
	4WD	CK31403	162.0	13200	6894	NA	3
Crew Cab	RWD	CC31043	171.5	13200	6750	NA	6
	4WD	CK31043	171.5	13200	6434	NA	6

Equipment from independent suppliers is not covered by the GM New Vehicle Limited Warranty. GM is not responsible for the safety or quality of independent supplier alterations.

OVERVIEW

The new 2011 Silverado 3500HD chassis cab trucks deliver outstanding capability, efficiency and refinement – including an increased $GVWR^5$ of up to 13,200 pounds and a GCWR of up to 27,500 pounds on.

All models feature a new, stronger independent front suspension with a front axle weight rating that increases up to 25 percent, which expands the range of upfit capabilities – including a new Ambulance Prep Package – and enables snow plow use on all 4WD models. Also new for chassis cabs are 2WD and 4WD crew cab configurations.

Engine Availability

- Vortec 6.0L V8 with 322 horsepower and 380 lb.-ft. of torque
- Duramax 6.6L Turbo Diesel V8 with 335 horsepower, 685 lb.-ft. of torque; B20-Diesel compatible

A completely redesigned independent front suspension system offers up to a 25 percent greater front axle weight rating – up to 6,000 pounds (2,721 kg) front gross axle weight rating (FGAWR) – so a snow plow can be used on all 4WD cab configurations with the available Snow Plow Prep Package. Silverado's signature short-long arm/torsion bar front suspension design is retained, but now features new, forged steel upper control arms that are stronger and lighter than their predecessors.







SELECTED STANDARD FEATURES

Safety and Security

- Frontal air bags¹ with passenger side deactivation switch
- Daytime Running Lamps and automatic lamp control
- OnStar® 6-month Directions & Connections Plan² with Turn-by-Turn Navigation8

Interior

- Reclining front 40/20/40 splitbench seat
- Rear 60/40 split-bench fold-up seat Exterior (Crew Cab)
- Driver Information Center
- Air conditioning
- 2 power outlets
- Tilt-wheel adjustable steering column
- Front passenger assist handle
- AM/FM stereo with digital clock

Mechanical

- 6-speed automatic transmission
- 4-wheel disc antilock brake system
- Independent front and multileaf rear suspension
- · Heavy-duty battery with rundown protection and retained accessory power
- External auxiliary transmission oil cooler
- Exernal engine oil cooler

- Intermittent windshield wipers
- Foldaway rearview mirrors
- LT235/80R17E highway tires
- 8-lug steel wheels with center caps
- Front frame-mounted recovery hooks
- Front chrome bumper
- Dual halogen headlamps
- Smoked amber roof lamps

SELECTED OPTIONAL FEATURES

- Seating options: power, buckets. cloth seating surfaces
- Power adjustable pedals
- Power rear sliding window
- Audio options: CD/MP3 player, XM® Radio,3 USB port,18 6-disc CD changer, navigation system, 11 Bose system
- XM® NavTraffic³
- Bluetooth® wireless technology for select phones17
- Allison 1000 6-speed automatic transmission (with available Duramax)
- Electronic shift 4WD
- Automatic locking rear differential
- Exhaust brake (with available Duramax)
- Power Take Off
- Larger fuel tanks
- Outside mirror options: camper, power, heated
- Remote Vehicle Starter System
- Skid Plate Package
- Snow Plow Prep Package

Silverado HD trucks are offered with a new version of the 6.6L Duramax turbo diesel engine that is more powerful, more efficient, compatible with B20 biodiesel and delivers up to 63 percent lower NOx emissions. It is also enhanced for greater durability.

Power ratings are 335 horsepower at 3,100 rpm and 685 lb.-ft. of torque at 1,600 rpm.







GMC Canyon Chassis Cab gives commercial truck buyers a solid platform to meet their vocational needs. Instead of a pickup box, the chassis cab model allows specific boxes or platforms to be installed by a third-party source.

Engine Availability

• 3.7L DOHC L5 with 242 horsepower and 242 lb.-ft. of torque

NEW FOR 2011

• OnStar® 6-months Directions & Connections Plan² with Turn-by-Turn Navigation³ (fleet delete available)

Equipment from independent suppliers is not covered by the GM New Vehicle Limited Warranty. GM is not responsible for the safety or quality of independent supplier alterations.

SPECIFICATIONS

Model	Drivetrain	Model Number	Wheelbase (inches)	GVWR ⁵ (pounds)	Maximum Payload ⁶ (pounds)	Seating	
Regular Cab	RWD	TS15603	126.0	5500	2179	3	
	4WD	TT15603	126.0	5500	1982	3	

SELECTED STANDARD FEATURES

Safety and Security

- Front air bags¹ with Passenger Sensing System
- Head curtain side-impact air bags¹
- 3-point safety belts, all positions except front center
- PASSlock theft-deterrent system
- StabiliTrak® stability enhancement system
- OnStar® 6-month Directions & Connections Plan² with Turn-by-Turn Navigation® (fleet delete available)
- Daytime Running Lamps and automatic lamp control
- Tire Pressure Monitoring System⁹

Interior

- 60/40 split-bench cloth front seat
- Air conditioning
- Driver Information Center
- Tilt adjustable steering column
- AM/FM stereo with digital clock

Mechanical

- 4-speed automatic transmission
- Front disc/rear drum antilock brake system
- Front independent and rear leaf spring suspension
- Z71 Off-Road Suspension

Exterior

- 2 front frame-mounted recovery hooks
- P235/75R16 all-season tires

SELECTED OPTIONAL FEATURES

- Vinyl seat trim
- Full-width rubberized vinyl floor covering
- Audio options: CD and MP3 players, XM[®] Radio³
- Power Convenience Package with power windows, power door locks, power outside mirrors, Remote Keyless Entry, and inside rearview autodimming mirror with compass and temperature display
- Automatic locking rear differential
- Fog lamps
- Solar-Ray deep-tinted window glass
- Elongated fuel filler neck











SMC SIERRA 3500HD CHASSIS CAB



SPECIFICATIONS

Model	Drivetrain	Model Number	Wheelbase (inches)	Maximum GVWR ⁵ (pounds)	Maximum Payload ⁶ (pounds)	Maximum Trailer Weight ⁷ (pounds)	Seating
Regular Cab	RWD	TC31003	137.5	13200	7293	NA	3
	4WD	TK31003	137.5	13200	6999	NA	3
	RWD	TC31403	162.0	13200	7205	NA	3
	4WD	TK31403	162.0	13200	6894	NA	3
Crew Cab	RWD	TC31043	171.5	13200	6750	NA	6
	4WD	TK31043	171.5	13200	6434	NA	6

Equipment from independent suppliers is not covered by the GM New Vehicle Limited Warranty. GM is not responsible for the safety or quality of independent supplier alterations.

OVERVIEW

The new 2011 Sierra 3500HD chassis cab trucks deliver outstanding capability, efficiency and refinement – including an increased GVWR⁵ of up to 13,200 pounds and a GCWR of up to 27,500 pounds.

All models feature a new, stronger independent front suspension with a front axle weight rating that increases up to 25 percent, which expands the range of upfit capabilities - including a new ambulance prep package - and enables snow plow use on all 4WD models. Also new for chassis cabs are 2WD and 4WD crew cab configurations.

Engine Availability

- Vortec 6.0L V8 with 322 horsepower and 380 lb.-ft. of torque
- Duramax 6.6L Turbo Diesel V8 with 335 horsepower, 685 lb.-ft. of torque; B20-Diesel compatible


A completely redesigned independent front suspension system offers up to a 25 percent greater front axle weight rating up to 6,000 pounds (2,721 kg) front gross axle weight rating (FGAWR) - so a snow plow can be used on all 4WD cab configurations with the available Snow Plow Prep Package. Sierra's signature short-long arm/torsion bar front suspension design is retained, but now features new, forged steel upper control arms that are stronger and lighter than their predecessors.







SMC SIERRA 3500HD CHASSIS CAB





Safety and Security

- Frontal air bags¹ with passenger side deactivation switch
- Daytime Running Lamps and automatic lamp control
- OnStar® 6-month Directions & Connections Plan² with Turn-by-Turn Navigation8

Interior

- Reclining front 40/20/40 splitbench seat
- Rear 60/40 split-bench fold-up seat Exterior (Crew Cab)
- Driver Information Center
- Air conditioning
- 2 power outlets
- Tilt-wheel adjustable steering column
- Front passenger assist handle
- AM/FM stereo with digital clock

Mechanical

- 6-speed automatic transmission
- 4-wheel disc antilock brake system
- Independent front and multileaf rear suspension
- · Heavy-duty battery with rundown protection and retained accessory power
- External auxiliary transmission oil cooler
- Exernal engine oil cooler

- Intermittent windshield wipers
- Foldaway rearview mirrors
- LT235/80R17E highway tires
- 8-lug steel wheels with center caps
- Front frame-mounted recovery hooks
- Front chrome bumper
- Dual halogen headlamps
- Smoked amber roof lamps

SELECTED OPTIONAL FEATURES

- Seating options: power, buckets, cloth seating surfaces
- Power adjustable pedals
- Power rear sliding window
- Audio options: CD/MP3 player, XM® Radio,3 USB port,18 6-disc CD changer, navigation system, 11 Bose system
- XM® NavTraffic³
- Bluetooth® wireless technology for select phones¹⁷
- Allison 1000 6-speed automatic transmission (with available Duramax)
- Electronic shift 4WD
- Automatic locking rear differential
- Exhaust brake (with available Duramax)
- Power Take Off
- Larger fuel tanks
- Outside mirror options: camper, power, heated
- Remote Vehicle Starter System
- Skid Plate Package
- Snow Plow Prep Package



Sierra HD trucks are offered with a new version of the 6.6L Duramax turbo diesel engine that is more powerful, more efficient, compatible with B20 biodiesel and delivers up to 63 percent lower NOx emissions. It is also enhanced for greater durability.

Power ratings are 335 horsepower at 3,100 rpm and 685 lb.-ft. of torque at 1,600 rpm.







Chevrolet Express Passenger Vans have many features aimed at keeping this popular people mover at the forefront of the fleet and commercial market.

NEW FOR 2011

- Audio options available now include USB port¹⁸ and XM[®] Radio³
- Bluetooth® wireless technology for select phones¹⁷ available
- OnStar® 6-month Directions & Connections Plan² with Turn-by-Turn
- Vortec 4.8L FlexFuel¹³ V8 standard on 2500 models
- Duramax 6.6L V8 Turbo Diesel with 260 horsepower available with 9900-lb. GVWR5
- Auxiliary heat generator available with Duramax engine
- Front winter cover available with Duramax engine

MODEL AVAILABILITY

Regular Wheelbase	Extended Wheelbase
CG13406	-
CH13406	_
CG23406	-
CG33406	CG33706
	Wheelbase CG13406 CH13406 CG23406

SPECIFICATIONS (inches unless otherwise stated)						
Wheelbase	135.0	155.0				
Length	224.1	244.1				
Width	79.4	79.4				
Height	81.6	82.0				
Seating (maximum)	2/3/3/4	2/3/3/3/4				
Head room	40.2/38.5/38.6/38.1	40.2/38.5/38.6/38.1/38.1				
Shoulder room	68.8/68.9/63.5/68.3	68.8/68.9/63.5/68.3/62.7				
Leg room	41.3/34.8/37.6/39.8	41.3/34.8/37.6/39.8/36.4				
Max. cargo vol.4						
(cubic feet with seats remove	ed) 217.3	252.6				
Approx. fuel capacity (gallons	s) 31	31				

SELECTED STANDARD FEATURES

Safety and Security

- Frontal air bags¹ with Passenger Sensing System (deactivation switch only on 2500 and 3500)
- Head curtain side-impact air bags1 (first 3 rows)
- Enhanced technology glass for 4th and 5th rows (12- and 15-passenger seating)
- StabiliTrak® stability enhancement system
- OnStar® 6-month Directions & Connections Plan² with Turn-by-Turn Navigation8
- PASS-Key III theft-deterrent system
- Daytime Running Lamps with automatic headlamps
- Tire Pressure Monitoring System9

Interior

- Front high-back, reclining bucket
- 8-passenger seating (1500)
- 12-passenger seating (2500 and 3500)
- Console with storage, 3 cupholders, 2 power outlets
- Full-length black rubberized-vinyl floor covering
- Air conditioning

Mechanical

- Vortec 5.3L FlexFuel¹³ V8 with 310 hp and 334 lb.-ft. torque (1500)
- Vortec 4.8L FlexFuel¹³ V8 with 279 hp and 295 lb.-ft. torque (2500)
- Vortec 6.0L FlexFuel¹³ V8 with 323 hp and 373 lb.-ft. torque (3500)
- Oil Life Monitoring System
- 4-speed automatic transmission with Tow/Haul mode (1500)
- 6-speed automatic transmission with Tow/Haul mode (2500/3500)
- Independent front suspension
- 4-wheel disc antilock brake system
- Power steering
- Battery with rundown protection and retained accessory power

Exterior

- Halogen headlamps
- Intermittent front windshield wipers
- Swing-out 60/40 passenger-side door
- Swing-out rear doors
- Manual rearview mirrors
- Stainless steel exhaust system

SELECTED OPTIONAL FEATURES

- Seating options: driver and front passenger power adjustment, cloth seats, 15-passenger seating
- Cruise control
- Compass and outside temperature display
- Power windows and door locks
- Rear air conditioning/heater
- Full floor color-keyed carpeting
- Audio options: CD player, CD/MP3 player, USB port,18 XM® Radio,3 steering wheel controls
- Bluetooth® wireless technology for select phones17
- Duramax 6.6L V8 Turbo Diesel with 250 hp and 460 lb.-ft. torque
- Trailering equipment
- · Sliding passenger-side door
- Remote Keyless Entry
- Outside heated, power, folding mirrors with turn signals
- Remote Vehicle Starter System includes Remote Keyless Entry, two transmitters with remote panic buttons



AVAILABLE EXTERIOR COLORS¹⁵



Victory Red Sheer Silver Metallic

Equipment from independent suppliers is not covered by the GM New Vehicle Limited Warranty. GM is not responsible for the safety or quality of independent supplier alterations.



SAVANA



OVERVIEW

GMC Savana Passenger Vans have many features aimed at keeping this Professional Grade people mover at the forefront of the fleet and commercial market.

NEW FOR 2011

- Audio options available now include USB port¹⁸ and XM[®] Radio³
- Bluetooth® wireless technology for select phones¹⁷ available
- OnStar® 6-month Directions & Connections Plan² with Turn-by-Turn
- Vortec 4.8L FlexFuel¹³ V8 standard on 2500 models
- Duramax 6.6L V8 Turbo Diesel with 260 horsepower available with 9900-lb. GVWR5
- Auxiliary heat generator available with Duramax engine
- Front winter cover available with Duramax engine

MODEL AVAILABILITY

	Regular Wheelbase	Extended Wheelbase
G1500 RWD	TG13406	-
G1500 AWD	TH13406	-
G2500 RWD	TG23406	_
G3500 RWD	TG33406	TG33706

For important legal disclosures, click here to go to last page.

SPECIFICATIONS (inches unless otherwise stated)						
135.0	155.0					
224.1	244.1					
79.4	79.4					
81.6	82.0					
2/3/3/4	2/3/3/3/4					
40.2/38.5/38.6/38.1	40.2/38.5/38.6/38.1/38.1					
68.8/68.9/63.5/68.3	68.8/68.9/63.5/68.3/62.7					
41.3/34.8/37.6/39.8	41.3/34.8/37.6/39.8/36.4					
ed) 217.3	252.6					
s) 31	31					
	135.0 224.1 79.4 81.6 2/3/3/4 40.2/38.5/38.6/38.1 68.8/68.9/63.5/68.3 41.3/34.8/37.6/39.8 ed) 217.3					

SELECTED STANDARD FEATURES

Safety and Security

- Frontal air bags¹ with Passenger Sensing System (deactivation switch only on 2500 and 3500)
- Head curtain side-impact air bags1 (first 3 rows)
- Enhanced technology glass for 4th and 5th rows (12- and 15-passen- • Oil Life Monitoring System ger seating)
- StabiliTrak® stability enhancement system
- OnStar® 6-month Directions & Connections Plan² with Turn-by-Turn Navigation8
- PASS-Key III theft-deterrent sytem
- Daytime Running Lamps with automatic headlamps
- Tire Pressure Monitoring System⁹

Interior

- Front high-back, reclining bucket
- 8-passenger seating (1500)
- 12-passenger seating (2500 and 3500)
- Console with storage, 3 cupholders, 2 power outlets
- Full-length black rubberized-vinyl floor covering
- Air conditioning

Mechanical

- Vortec 5.3L FlexFuel¹³ V8; 310 hp and 334 lb.-ft. torque (1500)
- Vortec 4.8L FlexFuel¹³ V8; 279 hp and 295 lb.-ft. torque (2500)
- Vortec 6.0L FlexFuel¹³ V8; 323 hp and 373 lb.-ft. torque (3500)
- 4-speed automatic transmission with Tow/Haul mode (1500)
- 6-speed automatic transmission with Tow/Haul mode (2500/3500)
- Independent front suspension
- 4-wheel disc antilock brake system
- Power steering
- Battery with rundown protection and retained accessory power

Exterior

- Halogen headlamps
- Intermittent front windshield wipers
- Swing-out 60/40 passenger-side door
- Swing-out rear doors
- Manual rearview mirrors
- Stainless steel exhaust system


SELECTED OPTIONAL FEATURES

- Seating options: driver and front passenger power adjustment, cloth seats, 15-passenger seating
- Cruise control
- Compass and outside temperature display
- Power windows and door locks
- Rear air conditioning/heater
- Full floor color-keyed carpeting
- Audio options: CD player, CD/MP3 player, USB port,18 XM® Radio,3 steering wheel controls
- Bluetooth® wireless technology for select phones17
- Duramax 6.6L V8 Turbo Diesel with 250 hp and 460 lb.-ft. torque
- Trailering equipment
- · Sliding passenger-side door
- Remote Keyless Entry
- · Outside heated, power, folding mirrors with turn signals
- Remote Vehicle Starter System includes Remote Keyless Entry, two transmitters with remote panic buttons





AVAILABLE EXTERIOR COLORS¹⁵





Equipment from independent suppliers is not covered by the GM New Vehicle Limited Warranty. GM is not responsible for the safety or quality of independent supplier alterations.

For more information, go to: gmfleet.com





Chevrolet Express is the ideal choice for full-size cargo van buyers, delivering a wide variety of engines, rear-wheel or all-wheel drive and a left-hand-side hinged entry/load door for ready access. Remote release side panels and special lighting are available for workload capability.

NEW FOR 2011

- Audio options available now include USB port¹⁸ and XM[®] Radio³
- Bluetooth® wireless technology for select phones¹⁷ available
- OnStar® 6-month Directions & Connections Plan² with Turn-by-Turn Navigation³
- LGH 2010 Diesel emission engine

MODEL AVAILABILITY

	Regular Wheelbase	Extended Wheelbase
G1500 RWD	CG13405	_
G1500 AWD	CH13405	-
G2500 RWD	CG23405	CG23705
G3500 RWD	CG33405	CG33705

SPECIFICATIONS (inches unless otherwise stated)

SELUII IUMI IUMO (IIIUIES UIIIES	s utilei wise stateu)	
Wheelbase	135.0	155.0
Length	224.1	244.1
Width	79.4	79.4
Height	81.6	82.0
Seating	2	2
Head room	40.2	40.2
Shoulder room	68.8	68.8
Leg room	41.3	41.3
Max. cargo vol.4		
(cubic feet with seats removed)	267.3	316.8
Approx. fuel capacity (gallons)	31	31
Max. towing capacity ⁷ (pounds)	10000	10000

SELECTED STANDARD FEATURES

Safety and Security

- Frontal air bags¹ with passengerside deactivation switch (2500 and 3500 models only)
- PASS-Key III theft-deterrent system
- OnStar® 6-month Directions & Connections Plan² with Turn-by-Turn Navigation®
- Daytime Running Lamps with automatic headlamps
- Tire Pressure Monitoring System9

Interior

- Front high-back, reclining bucket seats
- Console with storage, 3 cupholders, 2 power outlets
- Front passenger assist handle
- Full-length black rubberized-vinyl floor covering
- Protective inner door panels

Mechanical

- Vortec 4.3L V6 with 195 hp and 260 lb.-ft. torque (1500 RWD model)
- Vortec 4.8L FlexFuel¹³ V8 with

280 hp and 295 lb.-ft. torque (2500 and 3500 models)

- Vortec 5.3L FlexFuel¹³ V8 with 310 hp and 334 lb.-ft. torque (1500 AWD model)
- Oil Life Monitoring System
- 4-speed automatic transmission with Tow/Haul mode on the instrument panel (1500)
- 6-speed automatic transmission with Tow/Haul mode (2500/3500)
- Independent front suspension
- 4-wheel disc antilock brake system
- Battery with rundown protection and retained accessory power

Exterior

- Halogen headlamps
- Intermittent front windshield wipers
- Swing-out 60/40 passenger-side door
- Swing-out rear doors
- Manual rearview mirrors
- P245/70R17 all-season tires (1500 model)
- Stainless steel exhaust system

Equipment from independent suppliers is not covered by the GM New Vehicle Limited Warranty. GM is not responsible for the safety or quality of independent supplier alterations.

SELECTED OPTIONAL FEATURES

- Head curtain side-impact air bags¹ for driver and front passenger
- Seating options: driver power adjustment, cloth seats
- Tilt adjustable steering column with cruise control
- Rear air conditioning/heater
- Audio: AM/FM stereo, CD player, USB port, 18 XM® Radio3
- Bluetooth® wireless technology for select phones¹⁷
- Vortec 6.0L FlexFuel¹³ V8 with 300 hp and 373 lb.-ft. torque
- Duramax 6.6L Turbo Diesel V8 with 250 hp and 460 lb.-ft. torque
- Rear locking differential
- Trailering equipment
- Swing-out 60/40 driver-side door
- Sliding passenger-side door
- Express Access remote release side panels, enhanced lighting
- Outside heated, power, folding mirrors with turn signals
- Remote Vehicle Starter System
- Ambulance Prep Package
- Hotel Shuttle Package

. .

AVAILABLE EXTERIOR COLORS¹⁵



74U Victory Red

GGZ Sheer Silver Metallic¹⁰



SAVANA



OVERVIEW

GMC Savana is the ideal choice for full-size cargo van buyers, delivering a wide variety of engines, rear-wheel or all-wheel drive and a left-hand-side hinged entry/load door for ready access. Remote release side panels and special lighting are available for workload capability.

NEW FOR 2011

- Audio options available now include USB port¹⁸ and XM[®] Radio³
- Bluetooth® wireless technology for select phones¹⁷ available
- OnStar® 6-month Directions & Connections Plan² with Turn-by-Turn Navigation³
- LGH 2010 Diesel emission engine

MODEL AVAILABILITY

	Regular Wheelbase	Extended Wheelbase
G1500 RWD	TG13405	_
G1500 AWD	TH13405	-
G2500 RWD	TG23405	TG23705
G3500 RWD	TG33405	TG33705

SPECIFICATIONS (inches unless otherwise stated)

For important legal disclosures, click here to go to last page.

SE LUII IUAT IUNO (IIIUTES UTILES	olliel wise stateu)	
Wheelbase	135.0	155.0
Length	224.1	244.1
Width	79.4	79.4
Height	81.6	82.0
Seating	2	2
Head room	40.2	40.2
Shoulder room	68.8	68.8
Leg room	41.3	41.3
Max. cargo vol.⁴		
(cubic feet with seats removed)	267.3	316.8
Approx. fuel capacity (gallons)	31	31
Max. towing capacity ⁷ (pounds)	10000	10000

SELECTED STANDARD FEATURES

Safety and Security

- Frontal air bags¹ with passengerside deactivation switch (2500 and 3500 models only)
- PASS-Key III theft-deterrent system
- OnStar® 6-month Directions & Connections Plan² with Turn-by-Turn Navigation®
- Daytime Running Lamps with automatic headlamps
- Tire Pressure Monitoring System9

Interior

- Front high-back, reclining bucket seats
- Console with storage, 3 cupholders,
 2 power outlets
- Front passenger assist handle
- Full-length black rubberized-vinyl floor covering (delete available)
- Protective inner door panels

Mechanical

 Vortec 4.3L V6 with 195 hp and 260 lb.-ft. torque (1500 RWD model)

- Vortec 4.8L FlexFuel¹³ V8 with 280 hp and 295 lb.-ft. torque (2500 and 3500 models)
- Vortec 5.3L FlexFuel¹³ V8 with 310 hp and 334 lb.-ft. torque (1500 AWD model)
- Oil Life Monitoring System
- 4-speed automatic transmission with Tow/Haul mode on the instrument panel (1500)
- 6-speed automatic transmission with Tow/Haul mode (2500/3500)
- Independent front suspension
- 4-wheel disc antilock brake system
- Battery with rundown protection and retained accessory power

Exterior

- Halogen headlamps
- Intermittent front windshield wipers
- Swing-out 60/40 passenger-side door
- Swing-out rear doors
- Manual rearview mirrors
- P245/70R17 all-season tires (1500 model)
- Stainless steel exhaust system

Equipment from independent suppliers is not covered by the GM New Vehicle Limited Warranty. GM is not responsible for the safety or quality of independent supplier alterations.

SELECTED OPTIONAL FEATURES

- Head curtain side-impact air bags¹ for driver and front passenger
- Seating options: driver power adjustment, cloth seats
- Tilt adjustable steering column with cruise control
- Rear air conditioning/heater
- Audio: AM/FM stereo, CD player, USB port, 18 XM® Radio3
- Bluetooth® wireless technology for select phones¹7
- Vortec 6.0L FlexFuel¹³ V8 with 300 hp and 373 lb.-ft. torque
- Duramax 6.6L Turbo Diesel V8 with 250 hp and 460 lb.-ft. torque
- Rear locking differential
- Trailering equipment
- Swing-out 60/40 driver-side door
- Sliding passenger-side door
- Express Access remote release side panels, enhanced lighting
- Outside heated, power, folding mirrors with turn signals
- Remote Vehicle Starter System
- Ambulance Prep Package
- Hotel Shuttle Package

. . .



AVAILABLE EXTERIOR COLORS¹⁵



74U Fire Red

GGZ Pure Silver Metallic¹⁰



Chevrolet Express Cutaway offers end-users and upfitters flexibility and durability with 3 available wheelbases, single or dual rear wheels and 3 engine choices.

NEW FOR 2011

- Audio options available now include USB port¹⁸ and XM[®] Radio³
- Bluetooth® wireless technology for select phones¹⁷ available
- OnStar® 6-month Directions & Connections Plan² with Turn-by-Turn Navigation³
- LGH 2010 Diesel emission engine

FOR EXPRESS 4500 CUTAWAY, SEE SEPARATE SHEET.

Equipment from independent suppliers is not covered by the GM New Vehicle Limited Warranty. GM is not responsible for the safety or quality of independent supplier alterations.

MODEL AVAILABILITY

	139-in.	159-in.	177-in.
	wheelbase	wheelbase	wheelbase
139-in. wheelbase	G33503		_
159-in. wheelbase	_	G33803	_
177-in. wheelbase	_	_	G33903

SPECIFICATIONS (inches unless otherwise stated

SPECIFICATIONS (inches unless of	otnerwis	se stated)	
Wheelbase	139.0	159.0	177.0
Length	246.7	266.7	284.8
Width	79.1	79.1	79.1
Height	82.9	82.9	82.9
Seating	2	2	2
Head room	40.2	40.2	40.2
Shoulder room	68.8	68.8	68.8
Leg room	41.3	41.3	41.3
Approx. fuel capacity standard (gallons)	33	33	33
GVWR ⁸ standard (pounds)	9900	10000	12300

SELECTED STANDARD FEATURES

Safety and Security

- Frontal air bags¹ with passengerside deactivation switch
- PASS-Key III theft-deterrent system
- OnStar® 6-month Directions & Connections Plan² with Turn-by-Turn Navigation®
- Daytime Running Lamps

Interior

- Front high-back, reclining bucket seats
- Console with storage, 3 cupholders, 2 power outlets
- Front passenger assist handle
- Driver Information Center
- Air conditioning
- Side window defoggers
- Black rubberized-vinyl floor covering

Mechanical

- Vortec 4.8L V8 with 280 hp and 295 lb.-ft. torque (139-inch wheelbase)
- Vortec 6.0L V8 with 323 hp and 373 lb.-ft. torque (159-inch and 177-inch wheelbase)
- Oil Life Monitoring System
- 6-speed automatic transmission with Tow/Haul mode on the instrument panel
- Independent front suspension
- Multi-leaf rear suspension
- Ladder-type frame
- 4-wheel disc antilock brake system
- Power steering
- Battery with rundown protection and retained accessory power

Exterior

- Halogen headlamps
- Intermittent front windshield wipers
- LT245/75R16 all-season tires
- Stainless steel exhaust system

SELECTED OPTIONAL FEATURES

- Cloth seats
- Cruise control
- Tilt adjustable steering column
- Power windows and door locks
- Remote Keyless Entry
- Remote Vehicle Starter System includes Remote Keyless Entry, two transmitters that have a remote panic button
- Audio: AM/FM stereo, CD player, CD/MP3 player, USB port, 18 XM® Radio3
- Bluetooth® wireless technology for select phones¹7
- Duramax 6.6L Turbo Diesel V8 with 250 hp and 460 lb.-ft. torque
- 57-gallon fuel tank (approx.)
- Rear locking differential
- · High idle switch
- Packages include Ambulance, RV, School Bus and Shuttle Bus
- Outside heated, power, folding mirrors with turn signals with single rear wheel only









The 4500 Cutaway delivers many medium duty benefits in a light, efficient package. Although it is not able to perform the entire range of tasks of all medium duty trucks, it may be able to meet many of your medium duty needs. The 4500 Cutaway is designed for medium duty capability, maximum efficiency and low operating cost.

NEW FOR 2011

- Audio options available now include USB port¹⁸ and XM[®] Radio³
- Bluetooth® wireless technology for select phones¹7 available
- OnStar® 6-month Directions & Connections Plan² with Turn-by-Turn Navigation®
- LGH 2010 Diesel emission engine

FOR EXPRESS 3500 CUTAWAY, SEE SEPARATE SHEET.

MODEL AVAILABILITY

	Express	
	4500	
159-in. wheelbase with C7I	G33803	
SPECIFICATIONS (inches unless otherv	rise stated)	
Wheelbase	159.0	
Length	266.7	
Width	79.1	
Height	82.9	
Seating	2	
Head room	40.2	
Shoulder room	68.8	
Leg room	41.3	
Approx. fuel capacity standard (gallons)	57	
GVWR [®] standard (pounds)	14200	

SELECTED STANDARD FEATURES

Safety and Security

- Frontal air bags¹ with passengerside deactivation switch
- PASS-Key III theft-deterrent system
- OnStar® 6-month Directions & Connections Plan² with Turn-by-Turn Navigation®
- Daytime Running Lamps

Interior

- Front high-back, reclining bucket seats
- Console with storage, 3 cupholders, 2 power outlets
- Front passenger assist handle
- Driver Information Center
- Air conditioning
- Rubberized-vinyl floor covering

Mechanical

- Duramax 6.6L Turbo Diesel V8 with 250 hp and 460 lb.-ft. torque
- Vortec 6.0L V8 with 323 hp and 373 lb.-ft. torque
- Oil Life Monitoring System
- Heavy-duty 6-speed automatic transmission with Tow/Haul mode

- High capacity radiator cooling
- Enhanced prop shaft
- Independent front suspension
- Multi-leaf rear suspension with upgraded rear spring hangar bolt attachment
- High capacity rear spring assembly
- Reinforced rear axle housing, gears and tubes
- 3.73:1 ratio rear axle
- Parking brake assembly with thicker brake rotors
- Unique valving for shocks
- Ladder-type frame with assembly reinforcements added
- 4-wheel disc antilock brake system
- Power steering

Exterior

- Additional spot welds and structural adhesive added
- Intermittent front windshield wipers
- LT225/75R16E all-season tires
- Stainless steel exhaust system


SELECTED OPTIONAL FEATURES

- Cloth seats
- Cruise control
- Tilt adjustable steering column
- Power windows and door locks
- Remote Keyless Entry
- Remote Vehicle Starter System includes Remote Keyless Entry, two transmitters with remote panic buttons
- Audio: AM/FM stereo, CD player, CD/MP3 player, USB port, 18 XM® Radio3
- Bluetooth® wireless technology for select phones¹7
- High idle switch
- 57-gallon fuel tank (approx.)
- Ambulance Package (YF2)
- RV Package (YF1)
- School Bus Package (B3D)
- Shuttle Bus Package (ANC)

Equipment from independent suppliers is not covered by the GM New Vehicle Limited Warranty. GM is not responsible for the safety or quality of independent supplier alterations.



AVAILABLE EXTERIOR COLORS¹⁵



74U Victory Red

GGZ Sheer Silver Metallic¹⁰







GMC Savana Cutaway offers end users and upfitters flexibility and durability with 3 available wheelbases, single or dual rear wheels and 3 engine choices.

NEW FOR 2011

- Audio options available now include USB port¹⁸ and XM[®] Radio³
- Bluetooth® wireless technology for select phones¹⁷ available
- OnStar® 6-month Directions & Connections Plan² with Turn-by-Turn Navigation³
- LGH 2010 Diesel emission engine

FOR SAVANA 4500 CUTAWAY, SEE SEPARATE SHEET.

Equipment from independent suppliers is not covered by the GM New Vehicle Limited Warranty. GM is not responsible for the safety or quality of independent supplier alterations.

139-in.

177-in.

159-in.

MODEL AVAILABILITY

,	wheelbase	wheelbase	wheelbase
139-in. wheelbase	G33503		_
159-in. wheelbase	_	G33803	_
177-in. wheelbase	_	_	G33903
SPECIFICATIONS (inches unless	otherwise s	stated)	
Wheelbase	139.0	159.0	177.0
Length	246.7	266.7	284.8
Width	79.1	79.1	79.1
Height	82.9	82.9	82.9
Seating	2	2	2
Head room	40.2	40.2	40.2
Shoulder room	68.8	68.8	68.8
Leg room	41.3	41.3	41.3
Approx. fuel capacity standard (gallon	s) 33	33	33
GVWR ⁸ standard (pounds)	9900	10000	12300

SELECTED STANDARD FEATURES

Safety and Security

- Frontal air bags¹ with passengerside deactivation switch
- OnStar® 6-month Directions & Connections Plan² with Turn-by-Turn Navigation®
- PASS-Key III theft-deterrent system
- Daytime Running Lamps

Interior

- Front high-back, reclining bucket seats
- Console with storage, 3 cupholders, 2 power outlets
- Front passenger assist handle
- Driver Information Center
- Air conditioning
- Side window defoggers
- Black rubberized-vinyl floor covering

Mechanical

- Vortec 4.8L V8 with 280 hp and 295 lb.-ft. torque (139-inch wheelbase)
- Vortec 6.0L V8 with 323 hp and 373 lb.-ft. torque (159-inch and 177-inch wheelbase)
- Oil Life Monitoring System
- 6-speed automatic transmission with Tow/Haul mode on the instrument panel
- Independent front suspension
- Multi-leaf rear suspension
- Ladder-type frame
- 4-wheel disc antilock brake system
- Power steering
- Battery with rundown protection and retained accessory power


Exterior

- Halogen headlamps
- Intermittent front windshield wipers
- LT245/75R16 all-season tires
- Stainless steel exhaust system

SELECTED OPTIONAL FEATURES

- Cloth seats
- Cruise control
- Tilt adjustable steering column
- Power windows and door locks
- Remote Keyless Entry
- Remote Vehicle Starter System includes Remote Keyless Entry, two transmitters with remote panic buttons
- Audio: AM/FM stereo, CD player, CD/MP3 player, USB port, 18 XM® Radio3
- Bluetooth® wireless technology for select phones¹7
- Duramax 6.6L Turbo Diesel V8 with 250 hp and 460 lb.-ft. torque
- 57-gallon fuel tank (approx.)
- Rear locking differential
- High idle switch
- Packages include Ambulance, School Bus and Shuttle Bus
- Outside heated, power, folding mirrors with turn signals with single rear wheel only











The 4500 Cutaway delivers many medium duty benefits in a light, efficient package. Although it is not able to perform the entire range of tasks of all medium duty trucks, it may be able to meet many of your medium duty needs. The 4500 Cutaway is designed for medium duty capability, maximum efficiency and low operating cost.

NEW FOR 2011

- Audio options available now include USB port¹⁸ and XM[®] Radio³
- Bluetooth® wireless technology for select phones¹⁷ available
- OnStar® 6-month Directions & Connections Plan² with Turn-by-Turn Navigation³
- LGH 2010 Diesel emission engine

FOR SAVANA 3500 CUTAWAY, SEE SEPARATE SHEET.

MODEL AVAILABILITY

	Savana	
	4500	
159-in. wheelbase with C7I	G33803	
SPECIFICATIONS (inches unless otherw	ıise stated)	
Wheelbase	159.0	
Length	266.7	
Width	79.1	
Height	82.9	
Seating	2	
Head room	40.2	
Shoulder room	68.8	
Leg room	41.3	
Approx. fuel capacity standard (gallons)	57	
GVWR [®] standard (pounds)	14200	

SELECTED STANDARD FEATURES

Safety and Security

- Frontal air bags¹ with passengerside deactivation switch
- PASS-Key III theft-deterrent system
- OnStar® 6-month Directions & Connections Plan² with Turn-by-Turn Navigation®
- Daytime Running Lamps

Interior

- Front high-back, reclining bucket seats
- Console with storage, 3 cupholders, 2 power outlets
- Front passenger assist handle
- Driver Information Center
- Air conditioning
- Rubberized-vinyl floor covering

Mechanical

- Duramax 6.6L Turbo Diesel V8 with 250 hp and 460 lb.-ft. torque
- Vortec 6.0L V8 with 323 hp and 373 lb.-ft. torque
- Oil Life Monitoring System
- Heavy-duty 6-speed automatic transmission with Tow/Haul mode

High capacity radiator cooling

- Enhanced prop shaft
- Independent front suspension
- Multi-leaf rear suspension with upgraded rear spring hangar bolt attachment
- High capacity rear spring assembly
- Reinforced rear axle housing, gears and tubes
- 3.73:1 ratio rear axle
- Parking brake assembly with thicker brake rotors
- Unique valving for shocks
- Ladder-type frame with assembly reinforcements added
- 4-wheel disc antilock brake system
- Power steering

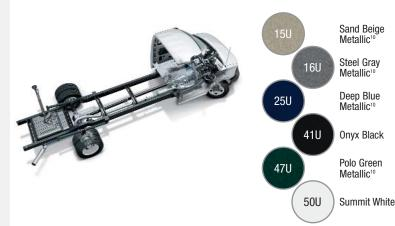
Exterior

- Additional spot welds and structural adhesive added
- Intermittent front windshield wipers
- LT225/75R16E all-season tires
- Stainless steel exhaust system

SELECTED OPTIONAL FEATURES

- Cloth seats
- Cruise control
- Tilt adjustable steering column
- Power windows, door locks
- Remote Keyless Entry
- Remote Vehicle Starter System includes Remote Keyless Entry, two transmitters with remote panic buttons
- Audio: AM/FM stereo, CD player, CD/MP3 player, USB port, ¹⁸ XM[®] Radio³
- Bluetooth® wireless technology for select phones¹7
- High idle switch
- 57-gallon fuel tank (approx.)
- Ambulance Package (YF2)
- RV Package (YF1)
- School Bus Package (B3D)
- Shuttle Bus Package (ANC)

Equipment from independent suppliers is not covered by the GM New Vehicle Limited Warranty. GM is not responsible for the safety or quality of independent supplier alterations.







PROFESSIONAL VEHICLES



DTS-L interior shown with optional equipment

OVERVIEW

From extraordinary performance and style to the latest advances in technology, Cadillac Professional Vehicles lead the way. Engineered exclusively for the professional vehicle market (livery, limousine, funeral and resort/hotel), Cadillac is the ultimate in luxury, prestige and innovation.

Backed by GM's extended (PVPP) coverage, professional vehicles meet industry demands with a 3-year/150,000-mile (whichever comes first) extended service agreement. Funeral Coaches have a 6-year/100,000-mile (whichever comes first) agreement. See dealer for details.

Equipment from independent suppliers is not covered by the GM New Vehicle Limited Warranty. GM is not responsible for the safety or quality of independent supplier alterations.

MODEL AVAILABILITY

	Sedan
DTS Livery Package	6KD69 (W20)
DTS-L Livery Package - Short Wheelbase Extension	6KD69 (W20 + W30)
DTS Coachbuilder Limousine	6KJ69 (V4U)
DTS Funeral Coach	6KH69 (B9Q)

SPECIFICATIONS (inches unless otherwise stated)

	W20 Livery
Wheelbase	115.6
Length	207.6
Width	74.8
Height	57.6
Seating f/r (maximum)	3/3
Head room f/r	39.2/38.6
Shoulder room f/r	60.0/59.2
Leg room f/r	42.5/41.6
Max. cargo vol.4 (cubic feet)	18.8
Approx. fuel capacity (gallons)	18

W30, V4U and B9Q are sold as incomplete vehicles to Cadillac Master Coachbuilders.

See www.provehicles.cadillac.com for details.



PROFESSIONAL VEHICLES



OnStar® 1-vear Directions & Connections Plan² with Turn-by-Turn Navigation⁸ now includes Destination Download that puts OnStar navigation into the available radio navigation system.

SELECTED STANDARD FEATURES

Safety and Security

- Dual-stage front air bags, 1 seatmounted thorax side-impact air bags¹ and Passenger Sensing System • AM/FM stereo with CD/MP3, RDS,
- Head curtain side-impact air bags¹ (W20 Livery Package)
- Rear child security door locks
- OnStar® 1-year Directions & Connections Plan² with Turn-by-Turn Navigation8
- PASS-Key III+ theft-deterrent system
- Tire Pressure Monitoring System⁹
- Daytime Running Lamps and Twilight Sentinel®

Interior

- Front split-bench seats, leather seating surfaces, 8-way power, 4-way power lumbar control
- Tri-zone automatic climate control (Funeral Coach dual-zone)
- Driver Information Center
- Remote Keyless Entry
- Adaptive Remote Vehicle Start (W20 Livery Package)
- Electrochromic inside rearview mirror with compass

- · Rear visor vanity mirrors (W20 Livery Package)
- Cruise control
- XM® Radio³ with a 3-month trial. 8 speakers (Funeral Coach -5 speakers)

Mechanical

- Front-wheel drive
- 4.6L V8 Northstar with 275 hp
- 4-speed automatic transmission
- Power 4-wheel disc antilock brake system
- 4-wheel independent suspension with automatic level control
- Full-function traction control
- Magnasteer variable-assist, power rack-and-pinion steering (W20 Livery Package)


Exterior

- Xenon HID headlamps
- Fog and cornering lamps
- Power heated rearview mirrors with turn signals
- P235/55R17 all-season tires and machined-finish aluminum wheels (W20 Livery Package)

SELECTED OPTIONAL FEATURES

- Seating options: rear 4-way power lumbar adjustment, heated rear outboard seats; heated and cooled front seats, height-adjustable rear seat headrests
- Genuine Burled Walnut Wood Trim
- Power rear window sunshade
- Navigation¹¹ radio
- Short wheelbase extension of up to 8 inches (requires W20)
- LT235/60R17E (heavy-duty tires for Funeral Coach and Limousine)
- Chrome aluminum wheels (W20 Livery Package)

AVAILABLE EXTERIOR COLORS¹⁵



Equipment from independent suppliers is not covered by the GM New Vehicle Limited Warranty. GM is not responsible for the safety or quality of independent supplier alterations.



CAPRICE POLICE PACKAGE



OVERVIEW

The all-new 2011 Chevrolet Caprice PPV was developed for police work. The result is a powerful, intelligent, rear-wheel drive, full-size police sedan. It offers highly competitive performance, interior roominess and a 5-year/100,000-mile limited powertrain warranty (whichever comes first). See dealer for details. Ready for ordering in Fall 2010, the Caprice PPV will hit the streets in early 2011.

FOR THE CAPRICE DETECTIVE PACKAGE (9C3), SEE SEPARATE SHEET.

Equipment from independent suppliers is not covered by the GM New Vehicle Limited Warranty. GM is not responsible for the safety or quality of independent supplier alterations.

MODEL AVAILABILITY

	Seuan	
Caprice Police (9C1)	1EW19-9C1	
SPECIFICATIONS (inches unless of	therwise stated)	
Wheelbase	118.5	
Length	204.2	
Width	74.8	
Height	58.7	
Seating f/r	2/3	
Head room f/r	38.7/37.6	
Shoulder room f/r	59.1/58.9	
Leg room f/r	42.2/43.2	
Max. cargo vol.4 (cubic feet)	17.4*	
Approx. fuel capacity (gallons)	19	
Ground clearance	5.6	

^{*}Includes optional full-size spare tire and auxiliary battery.

For important legal disclosures, click here to go to last page.

SELECTED STANDARD FEATURES

Safety and Security

- Dual-stage frontal air bags¹ with Passenger Sensing System; driver and front passenger seatmounted thorax side-impact air bags¹; outboard front only head curtain side-impact air bags¹
- PASS-Key III+ theft-deterrent system
- StabiliTrak® stability enhancement system with police performance mode

Interior

- Front cloth bucket seats sculpted for equipment belts with 10" between seats for equipment
- 6-way power driver seat
- Rear cloth bench seat
- Dual-zone climate control with air filtration
- Cruise control
- 160-mph certified speedometer and Multifunction Display
- Tilt/telescoping adjustable steering column
- Power windows with rear window lockout
- Auxiliary ground stud in trunk

- AM/FM stereo with CD/MP3 player
- 110-amp ignition-controlled main power supply (IP and trunk)

Mechanical

- Rear-wheel drive with limited-slip differential
- 6.0L V8 with 355 hp, Active Fuel Management and FlexFuel¹³ capability
- 6-speed automatic transmission
- Heavy-duty power 4-wheel disc antilock brake system
- Heavy-duty police suspension
- Power rack-and-pinion steering
- 170-amp high-output alternator
- 700 CCA battery with rundown protection
- Engine, transmission and power steering coolers

Exterior

- Power rearview mirrors
- P235/50R18 tires
- Heavy-duty 18-inch steel wheels with bolt-on center caps
- Trunk key lock cylinder
- Remote Keyless Entry

SELECTED OPTIONAL FEATURES

- Auxiliary battery (600 CCA)
- Head curtain side-impact air bag¹ for front and rear
- Headlamp and taillamp flashing system (includes flashing module and control wire)
- Heated outside rearview mirrors
- Spotlamps
- Remote Start with content theft alarm system
- Full-size spare tire
- Vinyl rear seat
- Heavy-duty vinyl flooring
- Grille lamps and siren speaker wiring
- Horn/siren circuit wiring
- Roof wiring with hole in roof (center or right)
- Inoperative inside rear door handles, locks and window switches
- · Common fleet keyed alike
- Daytime Running Lamps delete
- Automatic lamp control delete
- Carpeted floor mats
- Vinyl trunk mat

GGG

- 6-way power front passenger seat
- Speed limiter (130 mph)
- Wiring provision for headlamp and taillamp flashing



AVAILABLE EXTERIOR COLORS¹⁵



Alto Gray (Medium Gray)



CAPRICE DETECTIVE PACKAGE

Photo not available.

OVERVIEW

The all-new 2011 Chevrolet Caprice PPV was developed for police work. The result is a powerful, intelligent, rear-wheel drive, full-size police sedan. It offers highly competitive performance, interior roominess and a 5-year/100,000-mile limited powertrain warranty (whichever comes first). See dealer for details. Ready for ordering in Fall 2010, the Caprice PPV will hit the streets in early 2011.

FOR THE CAPRICE POLICE PACKAGE (9C1), SEE SEPARATE SHEET.

Equipment from independent suppliers is not covered by the GM New Vehicle Limited Warranty. GM is not responsible for the safety or quality of independent supplier alterations.

MODEL AVAILABILITY

	Sedan
Caprice Detective Police (9C3)	1EW19-9C3

SPECIFICATIONS (inches unless otherwise stated)

Wheelbase	118.5
Length	204.2
Width	74.8
Height	58.7
Seating f/r	2/3
Head room f/r	38.7/37.6
Shoulder room f/r	59.1/58.9
Leg room f/r	42.2/43.2
Max. cargo vol.4 (cubic feet)	17.4*
Approx. fuel capacity (gallons)	19
Ground clearance	5.6
which has a site of the transfer of the	

^{*}Includes optional full-size spare and auxiliary battery.

For important legal disclosures, click here to go to last page.

SELECTED STANDARD FEATURES

Safety and Security

- Dual-stage frontal air bags¹ with Passenger Sensing System; driver and front passenger seatmounted thorax side-impact air bags¹; outboard front only head curtain side-impact air bags¹
- PASS-Key III+ theft-deterrent system
- StabiliTrak® stability enhancement system with police performance mode

Interior

- Front cloth bucket seats sculpted for equipment belts and center floor console with armrest
- 6-way power driver seat
- Rear cloth bench seat
- Dual-zone climate control with air filtration
- Cruise control
- 160-mph certified speedometer and Multifunction Display
- Tilt/telescoping adjustable steering column
- Power windows with rear window lockout
- Auxiliary ground stud in trunk

- AM/FM stereo with CD/MP3 player
- 110-amp ignition-controlled main power supply

Mechanical

- Rear-wheel drive with limited-slip differential
- 6.0L V8 with 355 hp, Active Fuel Management and FlexFuel¹³ capability
- 6-speed automatic transmission
- Heavy-duty power 4-wheel disc antilock brake system
- Heavy-duty police suspension
- Power rack-and-pinion steering
- 170-amp high-output alternator
- 700 CCA battery with rundown protection
- Engine, transmission and power steering coolers

Exterior

- Power rearview mirrors
- P235/50R18 tires
- Heavy-duty 18-inch steel wheels with full wheel covers
- Trunk key lock cylinder
- Remote keyless entry

SELECTED OPTIONAL FEATURES

- Auxiliary battery (600 CCA)
- Head curtain side-impact air bag¹ for front and rear
- Headlamp and taillamp flashing system (includes flashing module and control wire)
- Heated outside rearview mirrors
- Spotlamps
- Remote Start with content theft alarm system
- Full-size spare tire
- Grille lamps and siren speaker wiring
- Horn/siren circuit wiring
- Roof wiring with hole in roof (center or right)
- Inoperative inside rear door handles, locks and window switches
- Common fleet keys
- Daytime Running Lamps delete
- Automatic lamp control delete
- Carpeted floor mats
- Vinvl trunk mat

GGG

- 6-way power front passenger seat
- Speed limiter (130 mph)
- Wiring provision for headlamp and taillamp flashing



AVAILABLE EXTERIOR COLORS¹⁵



Alto Gray (Medium Gray)





Chevrolet Impala for Police (9C1) offers large car utility with midsize agility. 2010 EPA-estimated combined city/highway fuel economy of 21 MPG (when running on gas) is best-in-class among police vehicles. It offers highly competitive performance, interior roominess and a 5-year/ 100.000-mile limited powertrain warranty (whichever comes first). See dealer for details.

NEW FOR 2011

Single-zone manual air conditioning standard

For important legal disclosures, click here to go to last page.

Equipment from independent suppliers is not covered by the GM New Vehicle Limited Warranty. GM is not responsible for the safety or quality of independent supplier alterations.

MODEL AVAILABILITY

	Sedan	
Impala Police (9C1)	1WS19	
SPECIFICATIONS (inches unless otherwi	se stated)	
Wheelbase	110.5	
Length	200.4	
Width	72.9	
Height	58.7	
Seating f/r	2/3	
Head room f/r	39.4/37.8	
Shoulder room f/r	58.7/58.6	
Leg room f/r	42.3/37.6	
Max. cargo vol.⁴ (cubic feet)	18.6	
Approx. fuel capacity (gallons)	17	
Ground clearance	7.1	
2010 EPA est. MPG (city/hwy/combined)	17/24/20	

SELECTED STANDARD FEATURES

Safety and Security

- Dual-stage frontal air bags¹ with Passenger Sensing System; driver and front passenger seatmounted thorax side-impact air bags1; outboard front and rear head curtain side-impact air bags1
- PASS-Key III+ theft-deterrent system

Interior

- Front cloth bucket seats with space between seats for equipment
- Rear vinyl seat
- 6-way power driver and front passenger seat
- Dual cupholders
- Steering column mounted shift
- Single-zone climate control
- Cruise control
- 140-mph certified speedometer and Driver Information Center
- Wiring provision for headlamp and taillamp flashing
- Remote Keyless Entry
- Tilt adjustable steering column
- Radio suppression package

- Power windows and door locks
- AM/FM stereo with CD
- 100 amp ignition-controlled main power supply under dash and in trunk
- Auxiliary ground stud in trunk

Mechanical

- Front-wheel drive
- 3.9L VVT V6 with 230 hp and FlexFuel¹³ capability
- Oil Life Monitoring System
- 4-speed automatic transmission
- Heavy-duty power 4-wheel disc antilock brake system
- · Heavy-duty police suspension
- Power rack-and-pinion steering
- 150-amp alternator
- 720 CCA battery with rundown protection
- · Engine, transmission and power steering coolers

Exterior

- Power rearview mirrors
- P225/60R16 V-rated tires
- Heavy-duty 16-inch steel wheels with bolt-on center caps
- Trunk kev lock cylinder

SELECTED OPTIONAL FEATURES

- Headlamp and taillamp flashing system (includes flashing module and control wire)
- Heated outside rearview mirrors
- Spotlamps
- Remote Vehicle Starter System
- Bodyside moldings
- Content theft alarm system
- Full-size spare tire includes Tire Pressure Monitor sensor (not programmed)
- Heavy-duty vinyl flooring
- Grille lamps and siren speaker wiring
- Horn/siren circuit wiring
- Roof wiring
- Inoperative inside rear door handles, locks and window switches
- Common fleet keved alike
- Ignition-controlled trunk release
- . 6 additional keyless entry transmitters
- Daytime Running Lamps delete
- Automatic lamp control delete
- Rear spoiler



AVAILABLE EXTERIOR COLORS¹⁵



Victory Red

Note: Special paints and paint schemes can be ordered.





Chevrolet Impala Undercover Police (9C3) offers large car utility with midsize agility. 2010 EPA-estimated combined city/higway fuel economy of 21 MPG (when running on gas) is best-in-class among police vehicles. It offers highly competitive performance, interior roominess and a 5-year/ 100.000-mile limited powertrain warranty (whichever comes first). See dealer for details.

NEW FOR 2011

Single-zone manual air conditioning standard

Equipment from independent suppliers is not covered by the GM New Vehicle Limited Warranty. GM is not responsible for the safety or quality of independent supplier alterations.

MODEL AVAILABILITY

	Sedan	
Impala Undercover Police (9C3)	1WS19	
CDECIFICATIONS (See also a constant of		

SPECIFICATIONS (inches unless otherwise stated)		
Wheelbase	110.5	
Length	200.4	
Width	72.9	
Height	58.7	
Seating f/r	3/3	
Head room f/r	39.4/37.8	
Shoulder room f/r	58.7/58.6	
Leg room f/r	42.3/37.6	
Max. cargo vol.4 (cubic feet)	18.6	
Approx. fuel capacity (gallons)	17	
Ground clearance	7.1	
2010 EPA est. MPG (city/hwy/combined)	17/24/20	

SELECTED STANDARD FEATURES

Safety and Security

- Dual-stage frontal air bags¹ with Passenger Sensing System; driver and front passenger seatmounted thorax side-impact air bags1; outboard front and rear head curtain side-impact air bags1
- PASS-Kev III+ theft-deterrent system
- Daytime Running Lamps and automatic lamp control

Interior

- Front cloth 40/20/40 split-bench seat and rear cloth seat
- 6-way power driver and front passenger seat
- Dual cupholders
- Steering column mounted shift
- Single-zone climate control
- Cruise control
- 140-mph certified speedometer and Driver Information Center
- Wiring provision for headlamp and taillamp flashing
- Remote Keyless Entry
- Tilt adjustable steering column
- Radio suppression package

- Power windows and door locks
- AM/FM stereo with CD and auxiliary input jack
- 100-amp ignition-controlled main power supply under dash and in trunk
- Auxiliary ground stud in trunk

Mechanical

- Front-wheel drive
- 3.9L VVT V6 with 230 hp and FlexFuel¹³ capability
- Oil Life Monitoring System
- 4-speed automatic transmission
- Heavy-duty power 4-wheel disc antilock brake system
- Heavy-duty police suspension
- Power rack-and-pinion steering
- 150-amp alternator
- 720 CCA battery with rundown protection and retained accessory power

Exterior

- Power rearview mirrors
- P225/60R16 V-rated tires
- Heavy-duty 16-inch steel wheels with full wheel covers
- Trunk kev lock cylinder

SELECTED OPTIONAL FEATURES

- Headlamp and taillamp flashing system (includes flashing module and control wire)
- Heated outside rearview mirrors
- Spotlamps
- Remote Vehicle Starter System
- Bodyside moldings
- Content theft alarm system
- Full-size spare tire includes Tire Pressure Monitor sensor (not programmed)
- · Heavy-duty vinyl flooring
- Grille lamps and siren speaker wiring
- Horn/siren circuit wiring
- Roof wiring
- Inoperative inside rear door handles, locks and window switches
- · Common fleet keyed alike
- Ignition-controlled trunk release
- 6 additional keyless entry transmitters
- Daytime Running Lamps delete
- Automatic lamp control delete
- Rear spoiler

AVAILABLE EXTERIOR COLORS¹⁵



Victory Red

Note: Special paints and paint schemes can be ordered.

For important legal disclosures, click here to go to last page.





Chevrolet Tahoe Police (PPV) model is only available in 2-wheel drive and has been designed for police work up to and including high-speed emergency vehicle operations. This vehicle is ideal for Standard Patrol, HAZMAT, K9, Medical First Responder and Tactical Operations.

A 5-year/100,000-mile limited powertrain warranty (whichever comes first) is standard. See dealer for details.

NEW FOR 2011

- StabiliTrak® stability enhancement system
- City brake system option for improved brake pad life in city driving

Equipment from independent suppliers is not covered by the GM New Vehicle Limited Warranty. GM is not responsible for the safety or quality of independent supplier alterations.

MODEL AVAILABILITY

	2WD
Tahoe 2WD Police Vehicle	CC10706
SPECIFICATIONS (inches unless other	vise stated)
Wheelbase	116.0
Length	202.0
Width	79.0
Height	73.9
Seating f/r	2/3
Head room f/r	41.1/39.2
Shoulder room f/r	65.3/65.2
Leg room f/r	41.3/39.0
Max. cargo vol.4 (cubic feet)	108.9
Approx. fuel capacity (gallons)	26
Ground clearance	8.0
2010 EPA est. MPG (city/hwy/combined)	15/21/17

SELECTED STANDARD FEATURES

Safety and Security

- Dual-stage frontal air bags1 with Passenger Sensing System; driver and front passenger seatmounted thorax side-impact air bags1; outboard front and rear head curtain side-impact air bags1
- Tire Pressure Monitoring System⁹
- PASS-Key III theft-deterrent system
- Daytime Running Lamps and automatic lamp control

Interior

- Front cloth bucket seats with 6-way power driver and passenger
- Rear vinvl seat (third-row seat not available)
- Tri-zone climate control
- 140-mph certified speedometer and Driver Information Center
- Cruise control
- 3 auxiliary power outlets
- Remote Keyless Entry
- Compass, outside temperature
- Tilt adjustable steering column
- AM/FM with CD/MP3 player and auxiliary input jack
- Heavy-duty vinyl flooring

• 100-amp ignition-controlled main power supply under dash and in rear cargo area

 Auxiliary ground stud in rear cargo area

Mechanical

- Vortec 5.3L V8 with 320 hp. FlexFuel¹³ capability and Active Fuel Management
- Auxiliary transmission oil cooler
- External engine oil cooler
- 6-speed automatic transmission with overdrive
- Heavy-duty 4-wheel disc antilock brake system with power assist
- Heavy-duty police-rated suspension
- 160-amp alternator
- 730 CCA battery with rundown protection

Exterior

- Assist steps
- P265/60R17 all-season tires with full-size spare tire
- 17-inch steel wheels with bolt-on center caps
- Skid Plate Package

SELECTED OPTIONAL FEATURES

- Front cloth 40/20/40 bench seat
- Headlamp and taillamp flashing system
- Spotlamps
- Remote Vehicle Starter System
- Bodyside moldings
- Content theft alarm disable
- Carpeting
- Grille lamps and siren speaker
- Horn/siren circuit wiring
- Roof wiring
- Inoperative inside rear door handles, locks and window switches
- Common fleet keyed alike
- Davtime Running Lamps delete
- Automatic lamp control delete
- Dual batteries
- Engine block heater
- Rear locking differential
- Special paint Victory Red (#9260)
- Special paint Dark Blue (#722J)



AVAILABLE EXTERIOR COLORS¹⁵



Note: Special paints and paint schemes can be ordered.





Chevrolet Tahoe Special Service (5W4) model is only available in 4-wheel drive. It is not intended for use in high-speed emergency operations. This vehicle is ideal for Standard Patrol, HAZMAT, K9, Medical First Responder and Tactical Operations.

A 5-year/100,000-mile limited powertrain warranty (whichever comes first) is standard. See dealer for details.

Equipment from independent suppliers is not covered by the GM New Vehicle Limited Warranty. GM is not responsible for the safety or quality of independent supplier alterations.

MODEL AVAILABILITY

4WD	
CK10706	
rwise stated)	
116.0	
202.0	
79.0	
76.9	
3/3	
41.1/39.2	
65.3/65.2	
41.3/39.0	
108.9	
26	
7200	
9.1	
15/21/17	

For important legal disclosures, click here to go to last page.

SELECTED STANDARD FEATURES

Safety and Security

- Dual-stage frontal air bags1 with Passenger Sensing System; driver and front passenger seatmounted thorax side-impact air bags1; outboard front and rear head curtain side-impact air bags1
- Tire Pressure Monitoring System⁹
- PASS-Key III theft-deterrent system
- StabiliTrak® stability enhancement system with Proactive Roll Avoidance

Interior

- Front cloth 40/20/40 split-bench seat with fold down armrest
- Rear vinyl seat (third-row seat not available)
- Tri-zone climate control
- 120-mph speedometer and **Driver Information Center**
- Cruise control
- AM/FM with CD/MP3 player. auxiliary input jack
- Remote Keyless Entry
- 100-amp ignition-controlled main power supply under dash and in rear cargo area

Auxiliary ground stud in rear

- 3 auxiliary power outlets
- Compass, outside temperature
- Tilt adjustable steering column

Mechanical

cargo area


- Vortec 5.3L V8 with 320 hp. FlexFuel¹³ capability and Active Fuel Management
- 6-speed automatic overdrive transmission with Tow/Haul mode
- 4-wheel disc antilock brake system with power assist
- Power steering
- 160-amp alternator
- 730 CCA battery with rundown protection and retained accessory power
- Autotrac transfer case
- Heavy-duty trailering equipment

Exterior

- Front frame-mounted recovery hooks
- · Power, heated mirrors
- Assist steps
- P265/70R17 all-season tires

SELECTED OPTIONAL FEATURES

- · Front cloth bucket seats with 6-way power driver and passenger
- Headlamp and taillamp flashing system
- Spotlights
- Remote Vehicle Starter System
- Bodyside moldings
- Carpeting
- Grille lamps and siren speaker
- Horn/siren circuit wiring
- Roof wiring
- Inoperative inside rear door handles, door locks and window switches
- · Common fleet keyed alike
- Davtime Running Lamps delete
- Automatic lamp control delete
- Dual batteries
- Engine block heater
- Rear locking differential
- Heavy-Duty Trailering Package with external engine oil cooler
- Integrated trailer brake controller
- Off-road suspension and tires
- Skid Plate Package
- Aluminum wheels



AVAILABLE EXTERIOR COLORS¹⁵



Note: Special paints and paint schemes can be ordered.



EXPRESS TRANSPORT VAN



OVERVIEW

Chevrolet Express Transport Van combines outstanding passenger-carrying capacity with the added safety of GM's StabiliTrak vehicle stability enhancement system. This vehicle is not designed or intended for high-speed emergency operation. A 5-year/100,000-mile limited powertrain warranty (whichever comes first) is standard. See dealer for details.

NEW FOR 2011

- Audio options available now include USB port¹⁸ and XM[®] Radio³
- Bluetooth® wireless technology for select phones¹¹ available
- OnStar® 6-month Directions & Connections Plan² with Turn-by-Turn Navigation®
- Duramax 6.6L V8 Turbo Diesel with 260 horsepower available
- 9900-lb. GVWR5 available with Duramax engine
- Auxiliary heat generator available with Duramax engine
- Winter front cover available with Duramax engine

MODEL AVAILABILITY

	Wheelbase	
G3500 RWD	CG33706	
SPECIFICATIONS (inches unless	otherwise stated)	
Wheelbase	155.0	
Length	244.1	
Width	79.4	
Height	82.0	
Seating (maximum)	2/3/3/4	
Head room	39.9/38.4/38.5/38.3/37.6	
Shoulder room	68.9/68.6/65.7/69.1/62.9	
Leg room	41.3/36.3/36.6/36.6/34.1	
Max. cargo vol.⁴		
with seats removed (cubic feet)	252.9	
Approx. fuel capacity (gallons)	31	
Max. towing capacity ⁷ (pounds)	9700	
Ground clearance	9.3	

Extended

SELECTED STANDARD FEATURES

Safety and Security

- Frontal air bags¹ with passengerside deactivation switch
- Head curtain side-impact air bags¹ (first 3 rows)
- Enhanced technology glass for 4th and 5th rows (12- and 15passenger seating)
- StabiliTrak® stability enhancement system
- PASS-Key III theft-deterrent system
- OnStar® 6-month Directions & Connections Plan² with Turn-by-Turn Navigation⁸
- Daytime Running Lamps
- Automatic headlamps
- Tire Pressure Monitoring System⁹

Interior

- Front high-back, reclining bucket seats
- 12-passenger seating
- Console with storage, 3 cupholders, 2 power outlets
- Air conditioning, front and rear
- Tilt adjustable steering column
- AM/FM stereo with digital clock

Mechanical

- Vortec 6.0L V8 with 323 hp and FlexFuel¹³ capability
- Oil Life Monitoring System
- 6-speed automatic transmission with Tow/Haul mode and internal transmission oil cooler
- Independent front suspension
- 4-wheel disc antilock brake system
- Power steering
- Heavy-duty battery with 600 cold-cranking amps

Exterior

- Halogen headlamps
- Intermittent front windshield wipers
- Swing-out 60/40 passenger-side door
- Swing-out rear doors
- Manual rearview mirrors
- LT245/75R16 all-season tires
- Stainless steel exhaust system

SELECTED OPTIONAL FEATURES

- Seating options: 15-passenger seating, cloth seats, driver and front passenger power seat adjustment
- Power windows and door locks
- Audio options: CD player, CD/MP3 player, USB port,¹⁸ XM® Radio,³ steering wheel controls
- Bluetooth® wireless technology for select phones¹7
- Duramax 6.6L V8 Turbo Diesel
- Trailering equipment
- Sliding passenger-side door
- Outside heated, power, folding mirrors with turn signals
- Remote Vehicle Starter System includes Remote Keyless Entry and two transmitters with remote panic buttons

Equipment from independent suppliers is not covered by the GM New Vehicle Limited Warranty. GM is not responsible for the safety or quality of independent supplier alterations.

AVAILABLE EXTERIOR COLORS¹⁵





Note: Special paints can be ordered for orders of 5 or more.

3500HD CHASSIS CAB



VOCATIONAL BODY APPLICATIONS

The new 2011 Silverado 3500HD chassis cab trucks deliver outstanding capability, efficiency and refinement – including a GVWR⁵ of up to 13,200 pounds and a GCWR of up to 27,500 pounds on dual rear wheel models.

All models feature a new, stronger independent front suspension with a front axle weight rating increase of up to 25 percent, expanding the range of upfit capabilities – including an Ambulance Prep Package and snow plow use on all 4WD models. Also new for chassis cabs are 2WD and 4WD crew cab configurations.

AMBULANCE PACKAGE (C/K 31403)

The YF2 Ambulance Package is offered on Chevrolet Silverado and GMC Sierra 3500HD Regular Cab Chassis Cab models. When lives are on the line, a robust equipment combination is key — and that's what GM provides.

Features include:

- 3500HD Regular Cab models with 13,200-pound GVWR⁵
- Front bucket seats with 6-way power driver and passenger adjusters, passenger seat recline and manual lumbar control
- Duramax 6.6L Turbo Diesel V8 engine with High Idle Switch
- Allison 1000 6-speed automatic transmission (no PTO provisions)
- Heavy-duty dual 730 cold-cranking amp batteries
- Dual 125-amp alternators
- Engine block heater
- Requires single-zone manual air conditioning (standard on Regular cab models)
- Requires Ebony Premium Cloth or Ebony Custom Leather Appointed trim

BOX DELETE WITH BODY

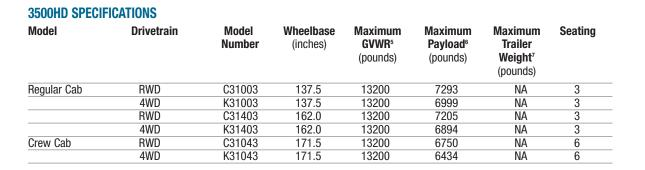
A Box Delete configuration is also available on Silverado and Sierra 2500HD and 3500HD pickups. Regular, Extended or Crew Cabs are offered and provide 55.9-inch cab-to-axle dimension that allows buyers to add almost any of a variety of bodies to meet their specific needs.


Equipment from independent suppliers is not covered by the GM New Vehicle Limited Warranty. GM is not responsible for the safety or quality of independent supplier alterations.

3500HD CHASSIS CAB APPLICATIONS

Here are some applications perfectly suited for the 3500HD Chassis Cab:

- Van body if cargo needs weather protection, this is the answer
- Platform/stake body for carrying anything from livestock to lumber and scrap metal
- Dump body these durable vehicles can handle the severe service, on- and off-road ability and heavy loads
- Snow plow/spreader applications are easy to configure with the available Snow Plow Prep Package
- Utility/service body providing for compartment storage and additional duties such as cherry-picker buckets and rescue equipment
- Catering body perfect for meals-on-wheels applications for visiting factories, construction sites or events











Chevrolet Express Cargo is the full-size van of choice for mobility applications. The Express Cargo Paratransit (Y3H) is offered in 2500 and 3500 models, in regular or extended wheelbases. Express Cargo is a practical choice for installing adaptive equipment and mobility accessories, such as wheelchair lifts, ramps, running boards, and driver aids, available from independent aftermarket suppliers.

NEW FOR 2011

- Audio options available now include USB port¹⁸ and XM[®] Radio³
- Bluetooth® wireless technology for select phones¹⁷ available
- OnStar® 6-month Directions & Connections Plan² with Turn-by-Turn Navigation³

MODEL AVAILABILITY

Regular	Extended
Wheelbase	Wheelbase
CG23405	CG23705
CG33405	CG33705
-	CG33706
	Wheelbase CG23405

SPECIFICATIONS (inches unless otherwise stated)

(inclied anied	o outlot trico otatoa,	
Wheelbase	135.0	155.0
Length	224.1	244.1
Width	79.4	79.4
Height	81.6	82.0
Seating	2	2
Head room	39.9	39.9
Shoulder room	68.9	68.9
Leg room	41.3	41.3
Max. cargo vol.4 (cubic feet)	267.3	316.8
Approx. fuel capacity (gallons)	31	31
Max. towing capacity ⁷ (pounds)	10000	10000

SELECTED STANDARD FEATURES

Safety and Security

- Frontal air bags¹ with passengerside deactivation switch (passenger-side delete available); on CG33706 model, includes side-impact air bags¹ (first 3 rows driver's side, 1st row passenger side)
- PASS-Key III theft-deterrent system
- OnStar® 6-month Directions & Connections Plan² with Turn-by-Turn Navigation®
- Daytime Running Lamps
- Tire Pressure Monitoring System

Interior

- Front high-back, reclining bucket seats
- Console with storage, 3 cupholders, 2 power outlets
- Front passenger assist handle
- Air conditioning
- Driver Information Center
- Full-length black rubberized-vinyl floor covering (delete available)

Mechanical

- Vortec 6.0L V8 with 319 hp and FlexFuel¹³ capability
- Oil Life Monitoring System
- 6-speed automatic transmission with Tow/Haul mode and internal transmission oil cooler
- Independent front suspension
- Multi-leaf rear spring suspension
- 4-wheel disc antilock brake system
- Power steering
- Battery with rundown protection and retained accessory power

Exterior

- Halogen headlamps
- Intermittent front windshield wipers
- Swing-out 60/40 passenger-side door
- Swing-out rear doors
- LT245/75R16 all-season tires
- Stainless steel exhaust system

SELECTED OPTIONAL FEATURES

- Paratransit Package (Y3H) includes front-only vinyl flooring, fixed window package, rear door swing-out glass, heavy-duty battery, 145-amp alternator
- Convenience Package (ZQ2) includes power windows and door locks
- Convenience Package (ZQ3) includes tilt steering wheel and cruise control
- Trailering equipment

GGZ

- Transmission oil cooler
- Cold Climate Package with engine block heater
- Locking rear differential

Equipment from independent suppliers is not covered by the GM New Vehicle Limited Warranty. GM is not responsible for the safety or quality of independent supplier alterations.



Table of Contents

AVAILABLE EXTERIOR COLORS¹⁵



Sheer Silver Metallic¹⁰







GMC Savana Cargo is the full-size van of choice for mobility applications. The Savana Cargo Paratransit (Y3H) is offered in 2500 and 3500 models, in regular or extended wheelbases. Savana Cargo is a practical choice for installing adaptive equipment and mobility accessories, such as wheelchair lifts, ramps, running boards, and driver aids, available from independent aftermarket suppliers.

NEW FOR 2011

- Audio options available now include USB port¹⁸ and XM[®] Radio³
- Bluetooth® wireless technology for select phones¹7 available
- OnStar® 6-month Directions & Connections Plan² with Turn-by-Turn Navigation³

MODEL AVAILABILITY

	Regular	Extended
	Wheelbase	Wheelbase
G2500 RWD Cargo	TG23405	TG23705
G3500 RWD Cargo	TG33405	TG33705
G3500 RWD Passenger	-	TG33706

SPECIFICATIONS (inches unless otherwise stated)

For important legal disclosures, click here to go to last page.

Ci Lott Totto (monoc amoco otnorwico otatoa)			
Wheelbase	135.0	155.0	
Length	224.1	244.1	
Width	79.4	79.4	
Height	81.6	82.0	
Seating	2	2	
Head room	39.9	39.9	
Shoulder room	68.9	68.9	
Leg room	41.3	41.3	
Max. cargo vol.4 (cubic feet)	267.3	316.8	
Approx. fuel capacity (gallons)	31	31	
Max. towing capacity ⁷ (pounds)	10000	10000	

SELECTED STANDARD FEATURES

Safety and Security

- Frontal air bags¹ with passengerside deactivation switch (passenger-side delete available); on CG33706 model, includes side-impact air bags¹ (first 3 rows driver's side, 1st row passenger side)
- PASS-Key III theft-deterrent system
- OnStar® 6-month Directions & Connections Plan² with Turn-by-Turn Navigation®
- Davtime Running Lamps
- Tire Pressure Monitoring System

Interior

- Front high-back, reclining bucket seats (Y3H)
- Console with storage, 3 cupholders, 2 power outlets
- Front passenger assist handle
- Air conditioning
- Driver Information Center
- Full-length black rubberized-vinyl floor covering (delete available)

Mechanical

- Vortec 6.0L V8 with 319 hp and FlexFuel¹³ capability
- Oil Life Monitoring System
- 6-speed automatic transmission with Tow/Haul mode and internal transmission oil cooler
- Independent front suspension
- Multi-leaf rear spring suspension
- 4-wheel disc antilock brake system
- Power steering
- Battery with rundown protection and retained accessory power

Exterior

- Halogen headlamps
- Intermittent front windshield wipers
- Swing-out 60/40 passenger-side door
- Swing-out rear doors
- LT245/75R16 all-season tires
- Stainless steel exhaust system


SELECTED OPTIONAL FEATURES

- Paratransit Package (Y3H) includes front-only vinyl flooring, fixed window package, rear door swing-out glass, heavy-duty battery, 145-amp alternator
- Convenience Package (ZQ2) includes power windows and door locks
- Convenience Package (ZQ3) includes tilt steering wheel and cruise control
- Trailering equipment
- Transmission oil cooler
- Cold Climate Package with engine block heater
- Locking rear differential (Y3H only)

Equipment from independent suppliers is not covered by the GM New Vehicle Limited Warranty. GM is not responsible for the safety or quality of independent supplier alterations.



AVAILABLE EXTERIOR COLORS¹⁵



Pure Silver Metallic¹⁰

For more information, go to: gmfleet.com

GGZ

A WORD ABOUT THIS GUIDE

This material is not legally approved for use in any advertising.

We have tried to make this guide comprehensive and factual. We reserve the right, however, to make changes at any time, without notice, in prices, colors, materials, equipment, specifications, models and availability. Specifications, dimensions, measurements, ratings and other numbers in this guide and other printed materials provided at the dealership or affixed to vehicles are approximates based upon design and engineering drawings and prototypes and laboratory tests. Your vehicle may differ due to variations in manufacture and equipment. Since some information may have been updated since the time of release, please check with your GM dealer for complete details. Competitive comparison claims are based on most current competitive information. GM reserves the right to lengthen or shorten the model year for any product for any reason, or to start and end model years at different times.

The vehicles described in this guide are equipped with engine and components produced and assembled by different operating units of General Motors, its subsidiaries and suppliers, and these engines and components may change or be obtained from different sources from time to time. All such engines and components are approved for use in GM vehicles. Certain equipment ordered may be unavailable at the time of assembly. Some of the equipment shown or described throughout this guide may be available at extra cost, and/or supplied by an independent supplier.

See your local General Motors Fleet Account Executive or Dealer Fleet/Commercial Sales Manager for up-to-date information, or see the GM Online Order Guide at gmfleet.com.

Copyright and Trademark

© Copyright 2010 General Motors LLC. All Rights Reserved. All text, images, graphics and other materials in this Guide are subject to the copyright and other intellectual property rights of General Motors LLC. These materials may not be reproduced, distributed or modified without the express written permission of General Motors LLC.

The marks appearing in this guide including, but not limited to: (i) GM and the GM Logo; (ii) Chevrolet, Buick, Cadillac and GMC and their respective logos, emblems, slogans and vehicle model names and body designs; and (iii) other marks such as GM Fleet and

Commercial, GMAC, ACDelco, StabiliTrak, Rainsense and QuietTuning are trademarks and/or service marks of General Motors LLC, its subsidiaries, affiliates or licensors. The XM name and related logos are registered trademarks of XM Satellite Radio, Inc. OnStar and the OnStar emblems are registered trademarks of OnStar LLC. Bose is a registered trademark of the Bose Corp.

An important note about alterations and warranties

Installations or alterations to the original equipment vehicle (or chassis) as distributed by General Motors are not covered by the General Motors New Vehicle Limited Warranty. The special body company, assembler, equipment installer or upfitter is solely responsible for warranties on the body or equipment and any alterations (or any effect of the alterations) to any of the parts, components, systems or assemblies installed by GM. General Motors is not responsible for the safety or quality of design features, materials, or workmanship of any alterations by such suppliers.

Detailed Notes, as applicable to references on individual vehicle pages

- Always use safety belts and the correct child restraint for your child's age and size, even in vehicles equipped with air bags. Even in vehicles equipped with Passenger Sensing System, children are safer when properly secured in a rear seat in an appropriate infant, child or booster seat. Never place a rear-facing infant restraint in the front seat of any vehicle equipped with an active frontal air bag. See your vehicle Owner Manual and child safety seat instructions for more information.
- Visit <u>OnStar.com</u> for coverage map, system limitations and details.
- XM Radio requires a subscription, sold separately by XM after the trial period. Not available in Canada, Alaska or Hawaii.
 For more information, visit gm.xmradio.com.
- 4. When properly equipped. Cargo and load capacity limited by weight and distribution.
- 5. Maximum Gross Vehicle Weight Rating (GVWR). When properly equipped, includes vehicle, passengers, cargo and equipment.

- Maximum payload capacity includes weight of driver, passengers, optional equipment and cargo. Cargo and load capacity limited by weight and distribution.
- 7. Maximum Trailer Weight ratings are calculated assuming a base vehicle, except for options necessary to achieve the rating, plus driver. The weight of other optional equipment, passengers and cargo will reduce the maximum trailer weight your vehicle can tow. See Order Guide for additional information.
- 8. For Turn-by-Turn Navigation, antilock braking system and Directions & Connections Plan required. Turn-by-Turn Navigation not available in certain areas. Visit **OnStar.com** for coverage map.
- 9. Tire Pressure Monitoring System does not apply to spare tire.
- 10. Premium paint available at extra cost.
- Navigation Systems map coverage includes only the 48 contiguous United States and portions of Hawaii and Canada.
 Not available in Alaska, Puerto Rico or the Virgin Islands.
- 12. RDS functions only where stations broadcast RDS information.
- E85 is 85% ethanol, 15% gasoline. Visit gm.com/biofuels to see if there is an E85 station near you.
- Use only GM-approved wheel/tire combinations. See your GM dealer for more details.
- 15. Actual colors may vary.
- 16. Unless you option into a spare tire, there is no jack or spare tire in this vehicle. If you do not option into the spare tire, your vehicle has a tire sealant and compressor kit that uses a liquid tire sealant to temporarily seal up to a 1/4-inch puncture in the tread area of the tire. After using the inflator kit, it is recommended to take the tire to an authorized dealer for inspection and repair as soon as possible but at least within 100 miles of driving. The tire sealant cannot seal and inflate sidewall damage, punctures larger than 1/4-inch, or a tire that has unseated from the wheel. The sealant can only be used on one tire one time before its expiration date.
- 17. The Bluetooth word mark is a registered trademark owned by Bluetooth SIG, Inc. and any use of such mark by GM is under license. Go to gm.com/bluetooth to find out which Bluetooth phones are compatible with the vehicle.
- 18. Not compatible with all devices.