CARGO VAN
CREW VAN
PASSENGER VAN
CAB CHASSIS/CUTAWAY
4x4

FREIGHTLINER VANS



The 2021 Sprinter

- 4 The Freightliner Vans Story
- 6 Introduction
- 8 Our Factory
- 10 Safety
- 12 Performance
- 14 Cost Efficiency
- 16 Connectivity
- 18 Infotainment
- 20 Sprinter Overview
- 22 Sprinter Cargo
- 24 Sprinter Crew
- 26 Sprinter Passenger
- 28 Sprinter Cab Chassis/Cutaway
- 30 Sprinter 4x4
- 32 MasterUpfitter
- 33 MasterSolutions™
- 34 Finance Solutions
- 35 Service & Maintenance
- **36 Sprinter Specifications**





AND GEARS.

The Freightliner Vans Story.

What do you do if you're a long-distance hauling company, but all the heavy trucks available at the time don't have the power to climb steep hills? Answer: You build your own. The Freightliner brand was born out of that "lead or get out of the way" spirit, and that spirit is as strong as ever in today's Sprinter Vans. While these vans continue to push the envelope for innovation and technology, they still hold true to our core values: to create vans that deliver an extraordinary level of safety, performance, and cost efficiency to every owner.



BUMPER-TO-BUMPER PRODUCTIVITY.

At Freightliner, we don't do anything halfway. When we tell you that the Sprinter is ready for anything, we mean it. The build starts with you choosing a tough, durable body in the configuration you need, with all the features and benefits that have made Sprinter Vans a leader for two decades. That includes a turbocharged gasoline engine* with a Best-in-Class 9G-TRONIC 9-Speed automatic transmission as standard equipment. From there, pick from a wide range of options and features to customize the Sprinter to your specifications. The result is a van that's all work and no slack. The Sprinter is ready for anything.

ADVANCED CONNECTIVITY

BOLD DESIGN



INNOVATIVE CONCEPT



OUR ROOTS ARE DEEP. OUR FUTURE IS LIMITLESS.






The Freightliner brand began in the 1930s with heavy trucks produced at the Consolidated Freightways plant in Salt Lake City, UT. From there, manufacturing moved to Portland, OR, and then to Cleveland, OH. Our state-of-the-art facility in North Charleston, SC, has created new job openings for skilled workers. This plant is more than an investment in the Sprinter. It's a continued investment in America.





WE'RE SERIOUS ABOUT SAFETY.

Other manufacturers build vans with safety features they think are good enough. We're not other van manufacturers. When it comes to your safety, we're never satisfied. For example, the Sprinter has features you'd expect to find only in the latest passenger vehicles. That's in addition to the list of standard and optional safety innovations that made Sprinter Vans a leader in safety in the first place.



SAFETY FEATURES



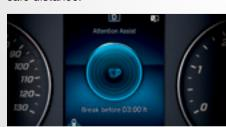
ACTIVE BRAKE ASSIST

This advanced system senses the likelihood of a collision with a vehicle ahead and sends both a visual and audible warning followed by initiating autonomous braking.




ACTIVE DISTANCE ASSIST DISTRONIC®2

This intelligent cruise control system senses traffic conditions and actively controls your speed to keep you at a safe distance.



ATTENTION ASSIST®4

This system helps prevent drowsy driving by monitoring your driving patterns and providing an early warning in case fatigue is detected.



TRAFFIC SIGN ASSIST 19

This system uses a camera to give drivers additional help with identifying speed restriction signs, No Passing Zones, and No Entry signs.



360° CAMERA³

When the Reverse gear is selected, this visual parking aid uses four digital cameras to generate various views of the vehicle's surroundings and show them in real time on the multimedia display.




CROSSWIND ASSIST⁸

Helps stabilize your van and boosts safety in strong, gusting crosswinds. This standard feature helps ensure that your vehicle remains in its lane at highway speeds.



LOAD-ADAPTIVE ELECTRONIC STABILITY PROGRAM (ESP®)9

This dynamic handling system actively intervenes to help keep the van firmly under control and safe by automatically braking individual wheels, and reducing engine power to help stabilize the vehicle if wheelspin, understeer, or oversteer is detected.



BLIND SPOT ASSIST⁵

Blind Spot Assist⁵ has Rear Cross-Traffic Alert (RCTA),⁶ which employs automatic braking to avoid a collision with traffic crossing the vehicle's path (e.g., vehicles or pedestrians) when reversing.



HIGHBEAM ASSISTSM

Adjusts the high- and low-beam headlamps automatically, allowing for continuous adaptation to the prevailing traffic situation. This system helps ensure better and earlier recognition of the course of the road.



RESCUE ASSISTSM

With Rescue AssistSM first responders to an accident can scan a QR code in a van to quickly see where batteries, airbags, and other structural elements are located in order to safely perform the rescue.



ACTIVE LANE KEEPING ASSIST⁷

This system can provide you with visual and audible warnings if your van leaves its lane unintentionally. A camera in the windshield monitors the road ahead and helps detect when you may have veered away from lane markings.



HILL START ASSIST

This system briefly stops the vehicle from rolling backward or forward, providing you with an extra level of safety and confidence when making a hill start. Hill Start Assist maintains brake pressure for approximately two seconds, so you can remove your foot from the brake pedal without rolling.



DRIVER AND PASSENGER AIRBAGS¹⁰

The driver and passenger front, thorax, and window airbags¹⁰ help protect you and your passengers in the event of a collision.

Sprinter airbags shown are from model year 2014



WE'RE TALKING TORQUE.

Horsepower numbers are fine, but torque is what your van needs to get up to speed. What's also important is the rpm at which the peak torque numbers come in. Notice how the Sprinter's peak torque comes in at 1,400 rpm — just above an idle. This means that you'll be at peak torque quickly — and moving from a standing stop efficiently.

CHOOSE BETWEEN DIESEL OR GAS, WITH THE SAME FREIGHTLINER DURABILITY.



3.0L 6-CYLINDER TURBO DIESEL (V6)11

- Configuration: DOHC
- Induction System: Common-Rail-Direct-Injection (CDI)
- Bore/Stroke: 83.0 mm/92.0 mm
- Horsepower @ rpm: 188 hp @ 3,800 rpm
- Torque: lb-ft @ rpm: 325 lb-ft @ 1,400-2,400 rpm
- Transmission: Automatic Transmission, 7G-TRONIC Plus

2.0L 4-CYLINDER DIESEL (I4)11

- Configuration: DOHC
- Induction System: Common-Rail-Direct-Injection (CDI)
- Bore/Stroke: 83.0 mm/99.0 mm
- Horsepower @ rpm: 161 hp @ 3,800 rpm
- Torque: lb-ft @ rpm: 266 lb-ft @ 1,400-2,400 rpm
- Transmission: Automatic Transmission, 7G-TRONIC Plus



2.0L 4-CYLINDER TURBO GASOLINE **ENGINE***

- Configuration: DOHC
- Induction System: Bosch injection (200 bar)
- Bore/Stroke: 83.0 mm/92.0 mm
- Horsepower @ rpm: 188 hp @ 5,000 rpm
- Torque: lb-ft @ rpm: 258 lb-ft @ 2,500-3,500 rpm
- Transmission: Automatic Transmission, 9G-TRONIC

When you're knee-deep in a big job, you shouldn't be wondering if your van can handle the load you're packing in it. The Sprinter's drivetrains can take what you dish out — and save you money along the way.

The standard drivetrain is a 4-cylinder turbocharged gasoline engine* mated to a Best-in-Class 9G-TRONIC 9-Speed automatic transmission. A 3.0L 6-cylinder turbo diesel engine¹¹ with a 7G-TRONIC Plus 7-Speed automatic transmission is also available. Plus, the optional 4x4 drivetrain with on-demand 4-wheel drive will keep you going when weather or road conditions get tough.

12 *Gasoline engine not available on all models.

THE REAL COST OF OWNERSHIP.

If your van is down for maintenance or repairs, you're not making any money. Worse yet, you could be losing jobs to your competition. With their lengthy service intervals, a turbocharged 4-cylinder gasoline engine* with Direct Injection, and 258 lb-ft of torque as standard equipment, Sprinter Vans can keep your total cost of ownership low and your productivity high. So you stay on the road — and ahead of your competition.

In addition to lowering your total cost of ownership, the Sprinter helps keep drivers efficient and productive with amenities such as:

- Ergonomic seats with lowered sides and lumbar supports
- A comfortable pedal position
- Elimination of display reflections in the windshield
- Optimized noise reduction
- Increased steering wheel adjustability
- Multiple rear-step variations



6-Cylinder Diesel Engine (V6)11

With turbocharged power, 325 lb-ft of torque, and diesel fuel economy, the Sprinter's impressive 6-cylinder engine delivers power and durability in one compact package.



4-Cylinder Diesel Engine (I4)11

One of the most popular engine models in Sprinter history, the 4-cylinder diesel balances low fuel consumption, low emissions, and low noise and vibration levels with high torque and high elasticity at low speeds.



7G-TRONIC Plus 7-Speed Automatic Transmission

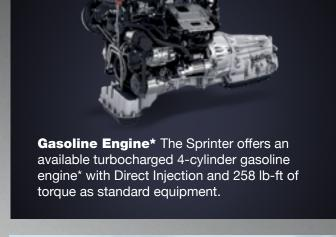
The low first gear and overdrive high gear in the Sprinter's 7-Speed automatic transmission help you accelerate from a stop, and conserve fuel on the highway.





9G-TRONIC 9-Speed Automatic Transmission

This transmission is a first for the segment and features rapid response, a smooth transition between gears, and efficient highway driving.





Up to a 20,000-Mile Service Interval¹² The

Sprinter's Best-in-Class service intervals of up to 20,000 miles¹² for diesel and up to 15,000 miles¹² for gas keep you on the road, raising productivity and lowering the total cost of ownership.



Sustainable Cost Efficiency Fuel consumption optimization, reduced internal engine friction, and a more efficient belt drive system help keep your costs down and your productivity up.

14. *Gasoline engine not available on all models.

TECHNOLOGY THAT MAKES YOUR JOB EASIER.

Our B2B connectivity solutions¹³ work harder to make your job easier — intelligently connecting drivers and vehicles to increase the efficiency and productivity of your business in the long run. Our connectivity solutions¹³ are standard on every eligible Sprinter.



FOR YOUR VEHICLE¹³

Interfaces to manage your vehicles remotely. B2B connectivity¹³ provides a comprehensive overview of your vehicle — by simplifying logistics and increasing productivity.

Communication Module¹⁵ standard in every Sprinter. This is the central point of contact that ensures the broadest range of connectivity. quickly transmitting data with the permanently installed

4G LTE SIM card.



Mercedes me connect App¹⁶ – the direct line to the driver. The driver can easily access valuable vehicle-related information.

CONNECTIVITY SOLUTIONS



FOR THE BUSINESS OWNER

BENEFITS AT A GLANCE

- · Increase overall business efficiency
- · Pinpoint the location of your vehicle
- · Integrate your vehicle data into fleet management systems
- Monitor your vehicle data effectively²²

FOR THE DRIVER

- Effective assistance¹⁷ in case of an emergency
- More efficient working procedures with remote access to upcoming maintenance information on the vehicle18



Mercedes me connect

Mercedes me connect 14 is the digital extension of your van. Whether you're getting customer support or simply checking your fuel. Mercedes me connect¹⁴ is here to make life easier.

BENEFITS AT A GLANCE:

- Mercedes me connect¹⁴ provides a quick snapshot of your mileage, fuel level, tire pressure, fluids, and more. Plus you can see your vehicle's location, and lock or unlock the doors at the touch of a button.
- Enjoy maintenance and support with a personal touch. From maintaining your vehicle to receiving help in the event of an accident, *Mercedes me* connect¹⁴ provides an additional layer of comfort and safety.
- The Mercedes me connect App¹⁶ provides an overview of your vehicle by housing your remote access services.²¹ Download the app today, and take full advantage of your Mercedes me connect¹⁴ services. Available on Android, iOS, and Apple Watch.

For more information, visit our website at https://www.mbusa.com/en/mercedes-me-connect


ACCELERATE YOUR EFFICIENCY.

Wasted time is wasted money. The Sprinter's advanced infotainment system will help keep you connected and productive while you're on the road. All the features of the infotainment system are incorporated into the overall design of the cabin and easy to reach, thereby minimizing wasted motion and increasing functionality. It's just our way of helping you make every minute count.






Charging options are strategically located on the dashboard and include USB-C ports and 12V chargers as standard equipment, along with an available wireless option.



Smartphone integration for Apple CarPlay® and Android™ Auto,²³ as well as Bluetooth® capability, is available in the Sprinter.



The wireless Internet access²⁰ is a highly stable connection that allows for the use of mobile devices in the vehicle.





7" and 10.25" touchscreens, activated via touch, voice control, or touch buttons on the steering wheel, are available in the Sprinter.



The innovative MBUX (Mercedes-Benz User Experience) delivers content from navigation to entertainment and includes optional LINGUATRONIC "Hey Sprinter" voice control and what3words, our geocoded map system.



Live Traffic Information¹⁸ provides traffic data in real time for more efficient traveling to and from work.

Emergency Call System¹⁷ sends out an automatic emergency call for faster arrival of rescue services.

TIME TO STEP UP.

When you're done with compromising, you're ready for the Sprinter. The Sprinter has thousands of features, options, and upfit solutions designed to raise productivity and lower costs. From straight-up hauling cargo to carrying crew or passengers, creating your own box truck, or even handling rough terrain with a 4x4 option, we have the configuration you need. That's because we're dedicated, focused, and committed to building the most capable vans on the road.

Take a look at the full lineup of Sprinter Vans, and let us show you what we're made of.



YOU'VE GOT THIS.



Pallet bracing and tie-downs²⁴ help when hauling cargo with unusual sizes and shapes.

The Sprinter 4500 model sets the benchmark for payload capacity of up to 6,823 lbs.







Available on the Single tire models, this wheel arch covering's square shape and flat top provide extra storage opportunities, as well as protection for the wheel arch.



The rear doors feature hinges with self-locking mechanisms.



LED strip lighting improves cargoloading vision.

1500. 4500. Two numbers in the Sprinter line that can change the way you work. The 1500 is a lighter-duty model that delivers big-time productivity. For serious hauling capability, the 4500 model will handle your heaviest jobs. There's also a 2500, a 3500, and a 3500XD model. Whichever you choose, the service intervals of up to 20,000 miles¹² for diesel and up to 15,000 miles¹² for gasoline will help keep your productivity high and your cost of ownership low.

SPRINTER CARGO

AVAILABLE IN 1500, 2500, 3500, 3500XD, & 4500 SERIES

TWO ROOF HEIGHTS

STANDARD ROOF



Max: 95.5"

Max: 97.9"



Max: 109.1"

HIGH ROOF

Max: 95.5"

THREE LENGTHS

170" WHEELBASE 144" WHEELBASE



233.5"



274.3"





290"

All measurements in inches. All width measurements include mirrors. See page 40 for a complete listing of models and specifications.

QUICK FACTS



MAXIMUM PAYLOAD: 6,823 lbs.



MAXIMUM TOWING CAPACITY:25 7,500 lbs. ENGINES: 2.0L 4-cylinder turbo gasoline,*



3.0L 6-cylinder turbo diesel (V6),1 2.0L 4-cylinder diesel (I4)11



TRANSMISSIONS: 9G-TRONIC 9-Speed Automatic Transmission, 7G-TRONIC Plus 7-Speed Automatic Transmission



MAXIMUM CARGO VOLUME: 532.6 cu. ft.



MAXIMUM CARGO FLOOR LENGTH: 189.4"






MAXIMUM INTERIOR STANDING HEIGHT: 79.1"

23

22 *Gasoline engine not available on all models.

MORE WAYS TO GET MORE DONE.

The removable 3-seat bench is covered in durable upholstery and offers your crew a roomy, safe, and comfortable ride.



In addition to seating for up to five people, the Sprinter Crew Van features ample cargo space.



Is every job the same? No. That's why you need a van that can roll with the changes. If the job calls for manpower, the Sprinter Crew configuration can easily carry up to five people while still leaving you plenty of cargo room. You can have turbocharged power and the convenience of gasoline in one package with a 4-cylinder turbocharged gasoline engine* with a Best-in-Class 9G-TRONIC 9-Speed automatic transmission as standard equipment. A V6 turbo diesel engine¹¹ with a 7G-TRONIC Plus 7-Speed automatic transmission is also available.

SPRINTER CREW

AVAILABLE IN 2500, 3500, 3500XD. & 4500 SERIES

TWO ROOF HEIGHTS

STANDARD ROOF

HIGH ROOF

TWO LENGTHS

144" WHEELBASE

170" WHEELBASE



Max: 95.5"



Max: 95.5"



233.5"



274.3"

All measurements in inches. All width measurements include mirrors. See page 42 for a complete listing of models and specifications.

QUICK FACTS



MAXIMUM TOWING CAPACITY: 25 7,500 lbs.

ENGINES: 2.0L 4-cylinder turbo gasoline,*

3.0L 6-cylinder turbo diesel (V6),11 2.0L 4-cylinder diesel (I4)11

TRANSMISSIONS: 9G-TRONIC 9-Speed Automatic Transmission, 7G-TRONIC Plus 7-Speed Automatic Transmission



MAXIMUM CARGO VOLUME: 370.8 cu. ft.



MAXIMUM CARGO FLOOR LENGTH: 144.3"



MAXIMUM INTERIOR STANDING HEIGHT: 75.5"



SEATING CAPACITY: Up to five





The Sprinter Passenger Van offers seating for up to 15 adults.*

26

Roof air conditioning comes in two output levels, including a highperformance air conditioner.





The ergonomic rear seats have individual headrests and an available reclining option.



An impressive interior standing height of up to 6'3" provides greater passenger comfort with plenty of room to move.



The maximum 69.8" floor width and generous legroom mean there's plenty of room to sit and stretch out.

YOUR PASSENGERS DESERVE THIS.

Looking to carry more passengers? The Sprinter accomplishes that in a big way with seating for up to 15 people.* That means room to sit, stretch out, and stand. The Sprinter Passenger Van delivers on all three, along with a level of protection only the technologically advanced Freightliner safety features can deliver.

SPRINTER PASSENGER

AVAILABLE IN 1500 & 2500 SERIES

TWO ROOF HEIGHTS

Max: 102.8

HIGH ROOF

TWO LENGTHS

144" WHEELBASE

170" WHEELBASE



STANDARD ROOF







233.5"



274.3"

TWO INTERIOR CONFIGURATIONS

12-PASSENGER (144" WHEELBASE)



15-PASSENGER (170" WHEELBASE)*



All measurements in inches. All width measurements include mirrors. See page 44 for a complete listing of models and specifications.

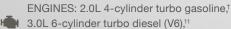
QUICK FACTS

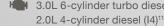


MAXIMUM PAYLOAD: 3.494 lbs.



MAXIMUM TOWING CAPACITY: 25 5,000 lbs.





TRANSMISSIONS: 9G-TRONIC 9-Speed Automatic Transmission, 7G-TRONIC Plus 7-Speed Automatic Transmission



MAXIMUM CARGO VOLUME: 111.2 cu. ft.



MAXIMUM INTERIOR STANDING HEIGHT: 75.5"



STANDARD FRONT + REAR A/C



SEATING CAPACITY: Up to 15*

*Seating for 15 available only on diesel model. †Gasoline engine not available on all models.

Don't let your business plans stall because you can't find the right vehicle. The Sprinter Cab Chassis/Cutaway is the place to make it happen. With a flat, unobstructed frame and two available wheelbases, it's the foundation you're looking for. To get your plans up and moving, a powerful and efficient V6 turbo diesel engine¹¹ with a 7G-TRONIC Plus 7-Speed automatic transmission comes standard.





Choose between the standard 3500XD model (GVWR of 11,030 lbs.) or the 4500 model (GVWR of 12,125 lbs.) and build the Sprinter Cab Chassis/Cutaway that works best for you.



The Sprinter's flat, unobstructed frame rails are the perfect place to bring your vision of the ideal business vehicle to life.

SPRINTER CAB CHASSIS/CUTAWAY

AVAILABLE IN 3500XD & 4500 SERIES

ONE ROOF HEIGHT

TWO LENGTHS

144" WHEELBASE

170" WHEELBASE





245.9"



273.5"

All measurements in inches. All width measurements include mirrors. See page 46 for a complete listing of models and specifications.

QUICK FACTS



MAXIMUM PAYLOAD: 7,484 lbs.



MAXIMUM TOWING CAPACITY:25 7,500 lbs.



ENGINE: 3.0L 6-cylinder turbo diesel (V6),11 2.0L 4-cylinder diesel (I4)11



TRANSMISSION: 7G-TRONIC Plus 7-Speed Automatic Transmission



DIG IN, AND GET GOING.



Whether you want to get to the job or get away for the weekend, we'll help you do it with an on-demand 4-wheel drive commercial van. Its higher wading depth, low-range gear, and torque-producing V6 turbo diesel engine¹¹ are all standard – and just what you need when bad weather and tough roads are against you.

SPRINTER CARGO 4x4

AVAILABLE IN 2500 & 3500XD SERIES

TWO ROOF HEIGHTS THREE LENGTHS 144" WHEELBASE 170" WHEELBASE STANDARD ROOF Max: 100.1" Max: 95.5" **HIGH ROOF** 170" EXT. WHEELBASE



Max: 111.3"



SPRINTER CREW 4x4

AVAILABLE IN 2500 & 3500XD SERIES

TWO ROOF HEIGHTS TWO LENGTHS STANDARD ROOF HIGH ROOF 144" WHEELBASE 170" WHEELBASE Max: 111.31 Max: 95.5" Max: 107.3" 274.31 Max: 95.5" 233.5"

SPRINTER PASSENGE	R 4x4		AVAILABLE IN 2500	SERIES
TWO ROOF HEIG	нтѕ		ONE LENGTH	
STANDARD ROOF	HIGH ROOF		144" WHEELBASE	
Max: 106.9"	Max: 92.3"	ax: 117.6"	233.5"	

All measurements in inches. All width measurements include mirrors. A complete listing of models and specifications begins on page 40.





GETYOUR CONCEPT UP AND RUNNING.

You have a concept in mind — let a Freightliner Vans MasterUpfitter build it for you. Our job is to help you find a van that is ready to fit your ultimate conversion needs. With the Best-in-Class cargo volume of the Sprinter and the impressive 7,484 lbs. of payload of the Sprinter 4500 Cab Chassis/Cutaway, each Freightliner Van is a blank canvas on which you can create a design to meet your specific needs. Whether you are in need of a simple work van interior, a mobile veterinarian clinic, or the ultimate RV, Freightliner Vans is making you mobile and taking your business to new places.

Qualified Upfitters adhere to the Upfitting Guidelines to become part of the Freightliner Vans MasterUpfitter network. These Upfitters are committed to the highest engineering standards and levels of customer satisfaction. Working with a MasterUpfitter gives you the flexibility to be creative and the assurance that Freightliner Vans is here to support your needs.


Find your MasterUpfitter today at www.upfitterportal.com/en-us/upfitters/locator

OTHERS DREAMIT. WEDOIT.

You're the expert in your trade, and your van is the tool with which to get the job done. MasterSolutions^{™26} allows you to quickly configure your van and order directly via your Freightliner Vans dealer to get exactly the van you want right when you need it. It's time to start producing. Build your van now or get inspired by visiting www.freightlinersprinterusa.com/freightliner/master-solutions/customize

MasterSolutions^{™ 26} providers Auto Truck, Knapheide, and Driverge bring you a portfolio of turnkey solutions for your specific line of business — HVAC, Plumbing, Electrical, Telecommunication, Contracting, Delivery, Refrigeration, Food Services, and People Moving — at a preferred price. These preconfigured solutions from industry-leading manufacturers are customized to fit your Freightliner Sprinter. The ordering process is streamlined and installation is simple: all MasterSolutions^{™26} can be fitted directly as Ship-Thru right next to our factory in South Carolina, saving you time and ensuring seamless integration, quick delivery, and consistent quality.





















FINANCE SOLUTIONS.

Through Daimler Truck Financial, we offer a variety of financing products and solutions with flexible benefits tailored specifically to meet the needs of your business.²⁷

For more information, visit www.freightlinersprinterusa.com/freightliner/shopping-tools/finance-solutions

RETAIL LOAN

These simple-interest, fixed-payment packages lock in interest rates and can include van and upfit equipment, as well as aftermarket products, in one contract.

FMV LEASE

A closed-end lease agreement is also known as a "walkaway lease," since the lessee can simply turn in the vehicle and walk away at lease maturity after meeting all contractual obligations, subject to certain return conditions and mileage restrictions.

TRAC LEASE²⁸

A Terminal Rental Adjustment Clause (TRAC) lease²⁸ doesn't require any acquisition fee, up-front payment, or excess mileage charges, and lease payments may be expensed against income. Owners are responsible for the residual value of the vehicle.



WE HAVE YOUR BACK.

VanCARE is a promise to our customers to deliver genuine parts, superior service, and unparalleled commitment to getting you back on the road as quickly as possible. We know that for you, it isn't a van — it's a tool you need to make a living.

For more information, visit www.freightlinersprinterusa.com/freightliner/auto-parts-and-services

ROADSIDE ASSISTANCE²⁹

Powertrain Warranty

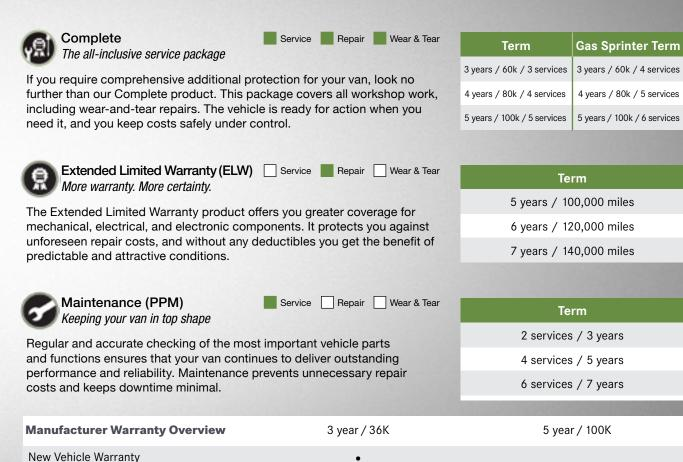
Diesel Engine Limited Warranty

Federal Emissions Warranty Diesel

All Freightliner Sprinter Vans come standard with our 24-hour Roadside Assistance Program²⁹ and expert advice 24/7 through the Daimler Customer Assistance Center, providing you with peace of mind and help when you need it most.

ServiceCARE - Service solutions built for you

Whether it's a maintenance service, unexpected warranty work, or wear-and-tear repair, our ServiceCARE products offer customized solutions for you. You can now focus on your business with your vehicles always in top shape, minimizing your downtime and maximizing your financial cost control.



SPRINTER CREW Applies to all Sprinter models

		ENGINE	
	2.0L 4-Cylinder Turbo Gasoline	3.0L V6 Turbo Diesel ¹¹	2.0L I4 Diesel ¹¹
Configuration	DOHC	DOHC	DOHC
Fuel injection	Direct	Direct	Direct
Induction system	Bosch Injection	Common-Rail-Direct-Injection	Common-Rail-Direct-Injection
Cylinders	4	6	4
Cylinder heads	Aluminum	Aluminum	Aluminum
Block material	Aluminum	Aluminum	Aluminum
Bore/stroke	83.0 mm/92.0 mm	83.0 mm/92.0 mm	83.0 mm/99.0 mm
Compression ratio	9.8:1	18.0:1	16.2:1
Transmission	9G-TRONIC 9-Speed Automatic Transmission	7G-TRONIC Plus 7-Speed Automatic Transmission	7G-TRONIC Plus 7-Speed Automatic Transmission
Horsepower @ rpm	188 hp @ 5,000 rpm	188 hp @ 3,800 rpm	161 hp @ 3,800 rpm
Torque: lb-ft @ rpm	258 lb-ft @ 2,500-3,500 rpm	325 lb-ft @ 1,400-2,400 rpm	266 lb-ft @ 1,400-2,400 rpm
Recommended fuel	Regular 87 Octane	B5 Diesel	B5 Diesel
Fuel tank capacity	22 gal	24.5 gal	24.5 gal

STANDARD FEATURES

	STANDARD	FEATURES	
	MECHA	NICAL	
Gasoline engine only	Diesel engine only	Gasoline and Diesel engines	
• Engine: 2.0L 4-Cylinder Turbo Gasoline*	• Engine: 3.0L V6 Turbo Diesel 2.0L I4 Diesel	AGM Battery 12V AH 850A	Pre-installation for Switch Panel (not available on 4x4)
9G-TRONIC 9-Speed Automatic Transmission	7G-TRONIC Plus 7-Speed Automatic Transmission	Body Builder Connector	Pre-installation PSM
Generator 14V/250A	Alternator 14V/220A	Cruise control	Pre-wiring for Trailer Hitch
SULEV Emissions	3rd Generation SCR Emission Control System	Exhaust Straight to Rear	Remote Key (315 mhz) with Central Locking
• Service Interval: Up to 15,000 miles ¹²	ULEV/SULEV Emissions†	Jump-Start Terminal	Starter Battery Disconnect
	Fuel Filter with Water Separator		
	• Service Interval: Up to 20,000 miles ¹²		
SEATING	EXTERIOR	INTER	RIOR
Adjustable Driver Seat	Dual-Circuit 4-Wheel Disc Brakes	Adjustable Steering Wheel (angle)	Multifunction Steering Wheel
Adjustable Front Passenger Seat	Front and Rear Mudflaps	Air Conditioning, Front	Outside Temperature Gauge
Armrest for Driver Seat	Heated and Electrically Adjustable Exterior Mirrors	Communication Module (LTE) for Digital Services	Shelf Above Windshield
Armrest for Front Passenger Seat	Rear Doors Opening to Side-Wall (optional on 144" & 170" models)	Cupholder, Front	Speedometer, mph
Fabric, Maturin Black	Red Diesel Filler Cap (Diesel only)	Heater, Auxiliary Electric Hot Air	Standard Radio
	Windshield with Filter Band	Jack, Hydraulic	Storage Compartment Underneath Cockpit
		KEYLESS START	• USB-C Socket, 5V
TIRES & WHEELS		SAFETY & SECURITY	
All-Season Tires	4-Wheel Anti-Lock Braking System (ABS)	Crosswind Assist ⁸	 Load-Adaptive Electronic Stability Program (ESP®)⁹
Unspecified Tire Brand	Active Brake Assist	Emergency Call System ¹⁷	Seat Belt Reminder, Driver/ Passenger
	Airbag, Driver/Passenger Front	Headlight Assistant	Thorax-Pelvis Side Airbags, Driver/Passenger
'Gasoline engine not available on all models.	Breakdown Management	Hill Start Assist	Window Side Airbags, Driver/ Passenger
†ULEV Emissions below 10,000 lbs. SULEV Emissions above 10,000 lbs.		HOLD Function	

			SPRINTER MOI	DEL OVERVIEW			
Body	Length	Roof Heights	1500 Model	2500 Model	3500 Model	3500XD Model	4500 Model
	STANDARD	STANDARD ROOF	G	6 0 4×4	0	0 4×4	0
CARGO VAN	(144")	HIGH ROOF	•	6 0 4=4	0	0 4×4	0
	LONG (170")	HIGH ROOF		6 0 4×4	0	0 4×4	0
	EXTRA LONG (170" EXT)	HIGH ROOF		0 4×4	0	0 4×4	0
	STANDARD	STANDARD ROOF		6 0 4×4	0	0 4×4	0
CREW VAN	(144")	HIGH ROOF		6 0 4×4	0	0 4×4	0
	LONG (170")	HIGH ROOF		6 0 4×4	0	0 4×4	0
	STANDARD (144")	STANDARD ROOF	(G	6 0 4×4			
PASSENGER Van	12-PASSENGER	HIGH ROOF		6 0 4×4			
	LONG (170") 15-PASSENGER	HIGH ROOF		0			
CAB Chassis/	STANDARD (144")	STANDARD ROOF				0	0
CUTAWAY	LONG (170")	STANDARD ROOF				0	0

Diesel engine available 4x4 available only with diesel engine.



FEATURES (CARGO)	1500	2500	3500	500X	4500		1500	2500	3500	3500XD	4500		1500	2500	
	Ϋ́	X		χ X	X 4	Cable dust side			-	й Х	-	a Stabilization Level I	X	X	F
Aux. fuel-sending unit with fuel tap* Axle ratio 3.923*	<u> </u>	X X	X	X	X	Cable duct – side-wall Front axle reinforced	^	Х	X	X	X	Stabilization Level I Stabilization Level II	X	X	t
a Avia vetic 4100 (standard on 0500 see	.		_	.,									1,		ł
models only)	Х	Х		Х	Х	Omission bulkhead	X	Х	X	Х	X	Tire pressure monitoring lamp	X	X	L
Cable duct – rear portal	Χl	Χ	Χļ	Χ	X										
INTERIOR		_													
Interior lights, cargo compartment	<u>X </u>	Χ	Χl	Χ	Х	Wood floor deletion	<u> X </u>	Х	X	X	X				
EXTERIOR						TIRES & WHEELS						TIRES & WHEELS (CONTINUED)			
3rd brake light	X	Х		Χ	Х	5.5 J x 16 steel wheels	\perp		X	Х	Х	Tires LT 215/85 R16			Ľ
High roof			X			6.5 J x 16 steel wheels	X	Х				Tires LT 245/75 R16	X	X	L
				X	X	Dual rear-wheel tires		\ <u>'</u>	X		X	SAFETY & SECURITY	Lv	LV.	L
	X X	X	X	X X	X	Spare wheel Spare wheel bracket below frame	X	X		X	X	Longitudinal member reinforcement 360° camera³ (rearview mirror display)	1	V	ŀ
- Gliding door, passenger side	<u>^ </u>	^]				Opare wheel blacket below frame	1/1								L
ORTIONAL FEATURES (OAROS)				3500XD			ш			3500XD					ı
OPTIONAL FEATURES (CARGO)	8	00	3500	9	4500			2500	3500	8	4500		18	2500	
MECHANICAL	1500	2500	35	35	45		1500		35	35	45		1500	25	ľ
12V power outlet, rear compartment	X	Χ	X	Χ	Х	AGM battery 12V 95Ah 850A	X	Х	X	Х	Χ	Fuel gauge, optimized for aux. fuel tap*		Х	
	Х	Χ	Х	Χ	Χ	Axle ratio 3.923*	Ш				Χ	Misfueling prevention for diesel	X	Х	I
Additional bar for driveshaft	$_{\rm X}$	Х	$ _{X} $	Χ	х	 Axle ratio 4.182 (optional on 2500 diesel models only) 		Х				Omission of D-rings	X	X	
& exhaust extension	^	^	[^	^	_^	Backup alarm	X	Χ	Х	Х	Χ	Parametric Special Module (PSM)	X	Х	İ
Additional battery for retrofit consumers,		,,			,,	Cutoff relay for additional battery	ĺχ	Х			Х	Speed limitation, 65 mph (standard on 4500 models)	X	Х	1
driver seat base	X	Х	X	X	Х	Deactivation lamp monitoring failure	X	X			X	4500 models) Stabilization Level II	X	X	F
Additional battery for retrofit consumers,		,,			,,	Electric parking brake	X	X	^	^	^	Stabilization Level II Suspension for comfort & load protection	X	X	f
engine compartment	Х	Х	X	Х	Х	Engine oil level display at cold start*			Х	Х	Χ	Top speed limitation, 75 mph	X		İ
Additional DIN-slots	x	Х	x	Χ	х	Front axle reinforced (standard on 4500 model)	x	Х	x	х					
SEATING	_		ш	_	ш	modely			ш	_					
Artico Man-made Leather Black	χΙ	Χ	Х	Х	Χ	Heated driver seat	TX1	Х	ΙXΙ	Х	Х	Heated front passenger seat	Τx	X	T
Fabric, Caluma Black	X	X	X X	X	X		17	,,	7.	/\	,,	F	170	-/-	Ť
INTERIOR															
	X	Χ		Χ	Х	Door sill – protective edge	X				Χ	Overhead storage slot, front center	X	X	
		Χ		Χ	Χ	Electrically heated windshield		Χ			Χ	Pallet support in sliding door step	X	X	L
	X	Ϋ́		X	-	Fixed sunroof (rear roof section)	X				<i>_</i> ,,	Rear cabin heater & vents	X	X	ŀ
	$\frac{\lambda}{X}$	X		X	X	Floor covering, plastic Fuel-fired heater booster (17,000 BTU)*	X	X			X	Rear doors, opening to side-wall Rear heater prep	X	X	
	â۱	â		â	Ŷ	Fuel-fired pre-heater/booster (17,000 BTU)*	+	χ			χ	Rear window defroster	^	x	t
	X	Χ		Χ		Half height load compartment trim	X	Χ		X	Χ	Roof fan, electric	X	X	
	Х	Χ		Χ	Х	Heat insulation, front compartment	X	Х			Χ	Satellite radio	X	Х	L
	X	X		X	X	Heat insulation, rear compartment	X	X			X	Shelving prep	X	X	ļ
	X	X		X		Hinged lid for storage compartment Illuminated front exits	X	X			X	 Side-wall paneling full hardboard Side-wall paneling, waist-height PVC 	X	X	
	â	â				Instrument cluster with color display	TX	X				Storage compartment above cabin	1^	<u> </u>	ľ
Charging Package, dashboard	X	Х	X	Х	X	Keys, two additional master	X	Χ	X	Х	Χ	THERMOTRONIC automatic climate control		Х	
	X	X	X	X	X	Lashing rails, floor-level (plus four anchors)	X	X	X	X	X	Tray for smartphones incl. wireless charging	X	X	L
Coat hooks in driver cabin DEF fluid filler cap – lockable	Ϋ́	X	X	X	X	Lashing rails, waist-level Light/motion sensor in rear compartment	X	X	X X	Ϋ́	X	Wood floor with six D-rings ²⁴	IX	X	L
Door-mounted assist handle, driver &			X			Optional 3-button keys			x						
passeriger	^	^	^	^	^	Optional orbutton Reys		٨	\Box	^	^				
EXTERIOR												TIRES & WHEELS	_		Т
Black tinting (90%) for rear windows	X	Х	x	Χ	Х	 Heated rear window(s) with washers/wipers 	x	Х	x	xΙ	Χ	285/65 R16 C SUPER-SINGLE-TIRES (Super Single)			
Bumpers, front/rear, primed	Х	Х	х	X	Χ	High roof (standard on 3500)	X	Χ		x	Χ	Light-alloy wheels 6.5 J x 16	X	X	t
			X			Mounting rails for roof rack	X				Χ	Loadable wheel arch		X	ſ
Bumper step, rear, spring-loaded*†	х	Х	x			Opening limiter, electrically operated sliding door	x	Х	x	x	Χ	M+S winter tires	X	x	ŀ
	\rightarrow	Х	\vdash	Χ	Х	Painted metallic front & rear bumper	X	Х	\vdash		Х	Rims painted Arctic White	X	X	t
Deletion of Sprinter badge, left rear door	χÌ	X	x	X	X	Primed side moldings			â			Rims painted Arctic Write Rims painted Jet Black	Î	X	f
		Х		X	Χ	Sliding door, driver side		Χ		- 1	Χ	Spare tire carrier deletion	X	X	
Elec. closing assist, right sliding door	Х	Х	\vdash	Х		Sliding door, right-side deletion	X	Х	\vdash	-	Х	Spare wheel deletion	X	Х	
(301t close)	-	-	\vdash		-		+ +		\vdash	-		• Steel wheels: 8.5 J x 16 Rr; 6.5 J x 16 Fr	+	\vdash	
	X	X		X	X	Sliding door, two-stage opening	X	X			X	(Super Single)	1	V	
	X	X	X	Χ	Х	 Step, wide, at rear end Trailer crossmember, 7,500-lb. capacity 	X	Χ	X		X	Tire Brand Continental Tire Brand Kumho	X	X	I
				Χ	Χ	Trailer hitch, 5,000 lbs. (available only for	1.	,,				Tire Brand Kurrino Tire Brand Michelin**	^	X	ľ
Fixed window center, right	Χİ	X	X			170" EXT on 3500, 3500XD & 4500 models)			X	Χ	Χ	Wheel chocks	X	X	Ľ
Half-sided step, rear (for trailer hitch)			Х		Χ	Windows in rear doors	X	Χ	X	Х	Χ	Wheelhouse covering	X	X	
SAFETY & SECURITY						OPTIONAL PACKAGES	1					OPTIONAL PACKAGES (CONTINUED)			Ĺ
		X	X	X		Bench Seat Package	Ϋ́	X	Ϋ́	Ϋ́		Heavy-Duty-Cargo Protection Package Drawing Package	X	Ϋ́	1
	X	X	X	X	X	Cargo Convenience Package Cargo Protection Package	X	X	X	X	X	Premium Package Premium Plus Package	X	X X X	1
First-aid kit	X	X	χ	X	χ̈́	Comfort Package	x	X	χÌ	χ̈́	X	Swivel Seat Package	Î	x	f
Fog lamp with cornering light function	X	X	Х	X	X	Cargo Protection Package Comfort Package Comfort Package (seat addition)	X	X	X X X X	X	X				
Parking Package with 260° comerce	ΧI	Х	X	Χ	X	Comfort Plus Package	X	X	Ϋ́	X	X				
	X		X	X	Х	 DISTRONIC® Addition Premium Package Driver Convenience Package 	X	X	X	X	X				
Security alarm with interior motion sensor			\sim	/\	1	Sor Convenience i acrage	Î	^	$ \wedge $	/\	Ŷ				

SPRINTER CREW



ADDITIONAL STANDARD			٥	,					Ω			Т	Г	0	ı I
FEATURES (CREW)	8	8	3500XD	5 5	8		8	0	3500XD	8		8	5	3500XD	8
MECHANICAL	2500	3500	35	450	5		2500	3500	35	4500		2500	3500	35.	4500
Aux. fuel-sending unit with fuel tap	X		(X	()	_	Omission bulkhead	X	Х	Χ	Х	Stabilization Level II		X	(X	X
Axle ratio 3.923*	X	1	╀	+	4	Stabilization Level I	X			Ш	Tire pressure monitoring lamp	X	L	上	上
Axle ratio 4.182 (standard on 2500 gas models only)	X	X	(X	(X	Κ										
Front axle reinforced		t	†	ĺχ	X										
EATING															
Aisle-side armrest	ΙX	X	ΙX	ΙX	<u>(</u> -		x	V	Х		Wall-side armrest	ΙX	X	(X	X
NTERIOR					L	1st row (narrow); includes ISOFIX		Х	^	X					
Assist handle, B-pillar	X	Īχ	X	X	(-	Half height load compartment trim	X	Х	Χ	Х	Storage compartment with net in rear doors	X	X	(X	X
Black tinting (90%) for rear windows	X		_		_	Interior lights, cargo compartment		Х	Χ		Warm/cool air duct to rear compartment	X	ĺх	(X	
Cupholders, front	X		X	(X	⟨ •	Rear window defroster	Х	Х	Χ	Х	Wheelhouse covering	X	X		
Floor covering, plastic	X	X	X	: X	(•	Roof trim	X	Х	Χ	Х	Windows in rear doors	X	X	(X	. X
XTERIOR						TIRES & WHEELS					TIRES & WHEELS (CONTINUED)				
2nd row, fixed window, driver side	X	X	X	X		5.5 J x 16 steel wheels		Х	Χ	X	Tires LT 215/85 R16	Ц.,	X	X	. X
2nd row, fixed window, passenger side	X					• 6.5 J x 16 steel wheels	Х	$\overline{}$	V	V	• Tires LT 245/75 R16	X	L	上	\perp
3rd brake light High roof	X					Dual rear-wheel tires Spare wheel		X	X	X					
Laminated glass, rear	X	Ιâ		Ϊx	-	Spare wheel bracket below frame	Ιχ	χÌ	Ŷ	x					
Rear doors, 180° opening	ΙX	X	X	X	X						•				
Rear mudflaps	X	X	X	X											
Sliding door, passenger side	ΙX	١X	. X	. X											
AFETY & SECURITY	l v	Iv	Tv	1 1	/	260° comoro3 (vo amiliano minuta di anto 1	VI	VI	V	V	1				
Longitudinal member reinforcement	ΙX	ΙX	X	. X	√ •	360° camera³ (rearview mirror display)	X	Χļ	X	ΙΧ.					
		ı	I.	I							ı			1 -	
OPTIONAL FEATURES (CREW)			Ν				ا ِ ا	ا ِ	Ž					Ì	-
	2500	3500	3500XD	4500	ا ۵		2500	3500	3500XD	4500		2500	35.00	3500XD	4500
MECHANICAL			_	_	_	A 1 11 0 0001	Ñ	\rightarrow	_	-					
Additional bar for driveshaft & exhaust extension	X	X	X	X	_	 Axle ratio 3.923* Axle ratio 4.182 (standard on 2500 gas models) 	Х	Х	Χ	Х	Parametric Special Module (PSM) Rear spring vibration absorbers	X	X	(X	X
Additional battery for retrofit consumers,	lχ	$ _{X}$	$ _{X}$	x					,,		Rear spring vibration absorbers Speed limitation, 65 mph (standard on 4500)		1.		
co-driver seat base	Ľ	Ľ	Ι΄	Ι΄		Cutoff relay for additional battery	X	X	Х	Х	model)	X	X	(X	
Additional battery for retrofit consumers,	Ī	Ī.,				Deactivation lamp monitoring failure	x	х	Х	Х	Stabilization Level II	X	Г		
engine compartment	lχ	١x	'ΙΧ	x	ΚL		'`					1,	ш	+	+
engine compartment	^	^	1^	Π.		Electric perking broke	V	\dashv	_	Н	Cuanancian for comfort 9 load protection	\neg			
		L	L	L		Electric parking brake	X	_	_	_	Suspension for comfort & load protection Top speed limitation, 75 mph	X	Ļ		+
Additional DIN-slots	X	X	 X	L		Engine oil level display at cold start*	Х	X	X	X	Suspension for comfort & load protection Top speed limitation, 75 mph	X	X	(X	1
Additional DIN-slots AGM battery 12V 95Ah 850A		L	 X	L			Х	X	X	X			X	(x	
Additional DIN-slots AGM battery 12V 95Ah 850A EATING	X	X	X	X	X • X •	Engine oil level display at cold start*	X	Х	Χ			X	,	.,	: : : : : : : : : : : : : : : : : : :
Additional DIN-slots AGM battery 12V 95Ah 850A EATING Artico Man-made Leather Black	X	X X	X	X	x • x • x •	Engine oil level display at cold start* Front axle reinforced (standard on 4500 model)*	X	Х	Χ		Top speed limitation, 75 mph	X	,	(x	[] X
Additional DIN-slots AGM battery 12V 95Ah 850A EATING Artico Man-made Leather Black Fabric, Caluma Black	XXX	X	X	X	x • x • x •	Engine oil level display at cold start* Front axle reinforced (standard on 4500 model)*	X	Х	Χ		Top speed limitation, 75 mph	X	X	(X	
Additional DIN-slots AGM battery 12V 95Ah 850A EATING Artico Man-made Leather Black Fabric, Caluma Black NTERIOR 12V power outlet, rear compartment	X X X	X X X			x • x • x • x •	Engine oil level display at cold start* Front axle reinforced (standard on 4500 model)* Heated driver seat Half-sided step, rear (for trailer hitch)	XXXXXXXXXXXXXXXXXXXXXXXXXXXXXXXXXXXXXXX	X	X	X	Top speed limitation, 75 mph Heated front passenger seat Overhead storage slot, front center	x x	X	(X	(X
Additional DIN-slots AGM battery 12V 95Ah 850A EATING Artico Man-made Leather Black Fabric, Caluma Black NTERIOR 12V power outlet, rear compartment 115V socket	X X X	X X X			X • X • X • X •	Engine oil level display at cold start* Front axle reinforced (standard on 4500 model)* Heated driver seat Half-sided step, rear (for trailer hitch) Heat insulation, front compartment	XXXX	X X X	X	X	Top speed limitation, 75 mph Heated front passenger seat Overhead storage slot, front center Painted metallic front & rear bumper	X X X	X		(X
Additional DIN-slots AGM battery 12V 95Ah 850A EATING Artico Man-made Leather Black Fabric, Caluma Black NTERIOR 12V power outlet, rear compartment 115V socket Acoustic Package	X X X X	X X X X			X • X • X • X •	Engine oil level display at cold start* Front axle reinforced (standard on 4500 model)* Heated driver seat Half-sided step, rear (for trailer hitch) Heat insulation, front compartment Heat insulation, rear compartment	X X X X X	X X X X	X X X X	X X X	Top speed limitation, 75 mph Heated front passenger seat Overhead storage slot, front center Painted metallic front & rear bumper Rear cabin heater & vents	X X X X	X		X X
Additional DIN-slots AGM battery 12V 95Ah 850A EATING Artico Man-made Leather Black Fabric, Caluma Black NTERIOR 12V power outlet, rear compartment 115V socket Acoustic Package Assist handle, left rear door	X X X X	X X X X X X		X X X X X X X X X X X X X X X X X X X	X • X • X • X • X • X • X • X • X • X •	Engine oil level display at cold start* Front axle reinforced (standard on 4500 model)* Heated driver seat Half-sided step, rear (for trailer hitch) Heat insulation, front compartment Heat insulation, rear compartment Hinged lid for storage compartment	X X X X X X	X X X X X	X X X X X	X X X X	Top speed limitation, 75 mph Heated front passenger seat Overhead storage slot, front center Painted metallic front & rear bumper Rear cabin heater & vents Rear heater prep	X X X X X	X X X		(X (X (X
Additional DIN-slots AGM battery 12V 95Ah 850A EATING Artico Man-made Leather Black Fabric, Caluma Black NTERIOR 12V power outlet, rear compartment 115V socket Acoustic Package Assist handle, left rear door Assist handle, right rear door	X X X X X X	X X X X X X X X	X X X X X X X X X X X X X X X X X X X	(X • X • X • X • X • X • X • X • X • X •	Engine oil level display at cold start* Front axle reinforced (standard on 4500 model)* Heated driver seat Half-sided step, rear (for trailer hitch) Heat insulation, front compartment Heat insulation, rear compartment Hinged lid for storage compartment	X X X X X X	X X X X X	X X X X X X	X X X X X	Top speed limitation, 75 mph Heated front passenger seat Overhead storage slot, front center Painted metallic front & rear bumper Rear cabin heater & vents Rear heater prep Roof fan, electric	X X X X X	X X X X		X X
Additional DIN-slots AGM battery 12V 95Ah 850A EATING Artico Man-made Leather Black Fabric, Caluma Black NTERIOR 12V power outlet, rear compartment 115V socket Acoustic Package Assist handle, left rear door Assist handle, right rear door Cargo straps, D-rings ²⁴	X	X X X X X X X X X	X X X X X X X X X X X X X X X X X X X	X X X X X X X X X X X X X X X X X X X	X • X • X • X • X • X • X • X • X • X •	Engine oil level display at cold start* Front axle reinforced (standard on 4500 model)* Heated driver seat Half-sided step, rear (for trailer hitch) Heat insulation, front compartment Heat insulation, rear compartment Hinged lid for storage compartment	X X X X X X	X X X X X X	X X X X X X	X X X X X	Top speed limitation, 75 mph Heated front passenger seat Overhead storage slot, front center Painted metallic front & rear bumper Rear cabin heater & vents Rear heater prep Roof fan, electric Satellite radio	X X X X X X	X X X X X		(X (X (X (X
	X X X X X X	X X X X X X X X X X X	X X X X X X X X X X X X X X X X X X X	(X • X • X • X • X • X • X • X • X • X •	Engine oil level display at cold start* Front axle reinforced (standard on 4500 model)* Heated driver seat Half-sided step, rear (for trailer hitch) Heat insulation, front compartment Heat insulation, rear compartment Hinged lid for storage compartment Illuminated front exits Instrument cluster with color display Keys, two additional master Leather steering wheel	X X X X X X X X X X	X X X X X X X	X X X X X X X	X X X X X X	Top speed limitation, 75 mph Heated front passenger seat Overhead storage slot, front center Painted metallic front & rear bumper Rear cabin heater & vents Rear heater prep Roof fan, electric	X X X X X X X	X X X X X X X		(X (X (X (X (X (X
Additional DIN-slots AGM battery 12V 95Ah 850A BEATING Artico Man-made Leather Black Fabric, Caluma Black NTERIOR 12V power outlet, rear compartment 115V socket Acoustic Package Assist handle, left rear door Assist handle, right rear door Cargo straps, D-rings²4 Charging Package, dashboard	X	X X X X X X X X X X X X X X X X X X X	X X X X X X X X X X X X X X X X X X X	X X X X X X X X X X X X X X X X X X X	X • X • X • X • X • X • X • X • X • X •	Engine oil level display at cold start* Front axle reinforced (standard on 4500 model)* Heated driver seat Half-sided step, rear (for trailer hitch) Heat insulation, front compartment Heat insulation, rear compartment Hinged lid for storage compartment Illuminated front exits Instrument cluster with color display Keys, two additional master	X X X X X X X X X X X X	X X X X X X X X	X X X X X X X X	X X X X X X X	Top speed limitation, 75 mph Heated front passenger seat Overhead storage slot, front center Painted metallic front & rear bumper Rear cabin heater & vents Rear heater prep Roof fan, electric Satellite radio Side-wall paneling, waist-height PVC	X	X X X X X X X X	((X (X (X (X (X (X
Additional DIN-slots AGM battery 12V 95Ah 850A SEATING Artico Man-made Leather Black Fabric, Caluma Black NTERIOR 12V power outlet, rear compartment 115V socket Acoustic Package Assist handle, left rear door Assist handle, right rear door Cargo straps, D-rings ²⁴ Charging Package, dashboard Cigarette lighter & ash cup, front Door-mounted assist handle, driver & passenger Fuel-fired heater booster (17,000 BTU)*	X	X X X X X X X X X X X X X X X X X X X	X X X X X X X X X X X X X X X X X X X		X • X • X • X • X • X • X • X • X • X •	Engine oil level display at cold start* Front axle reinforced (standard on 4500 model)* Heated driver seat Half-sided step, rear (for trailer hitch) Heat insulation, front compartment Heat insulation, rear compartment Hinged lid for storage compartment Illuminated front exits Instrument cluster with color display Keys, two additional master Leather steering wheel Loadable wheel arch Navigation	X X X X X X X X X X X X X X X X X X X	X X X X X X X X	X X X X X X X X X	X X X X X X X X	Top speed limitation, 75 mph Heated front passenger seat Overhead storage slot, front center Painted metallic front & rear bumper Rear cabin heater & vents Rear heater prep Roof fan, electric Satellite radio Side-wall paneling, waist-height PVC THERMOTRONIC automatic climate control Tray for smartphones incl. wireless charging Wood floor with six D-rings ²⁴	X X X X X X X	X X X X X X X X	((X (X (X (X (X (X
Additional DIN-slots AGM battery 12V 95Ah 850A EATING Artico Man-made Leather Black Fabric, Caluma Black NTERIOR 12V power outlet, rear compartment 115V socket Acoustic Package Assist handle, left rear door Assist handle, right rear door Cargo straps, D-rings ²⁴ Charging Package, dashboard Cigarette lighter & ash cup, front Door-mounted assist handle, driver & passenger	X	X X X X X X X X X X X X X X X X X X X	X X X X X X X X X X X X X X X X X X X		X • X • X • X • X • X • X • X • X • X •	Engine oil level display at cold start* Front axle reinforced (standard on 4500 model)* Heated driver seat Half-sided step, rear (for trailer hitch) Heat insulation, front compartment Heat insulation, rear compartment Hinged lid for storage compartment Illuminated front exits Instrument cluster with color display Keys, two additional master Leather steering wheel Loadable wheel arch	X X X X X X X X X X X X X X X X X X X	X X X X X X X X	X X X X X X X X X	X X X X X X X	Top speed limitation, 75 mph Heated front passenger seat Overhead storage slot, front center Painted metallic front & rear bumper Rear cabin heater & vents Rear heater prep Roof fan, electric Satellite radio Side-wall paneling, waist-height PVC THERMOTRONIC automatic climate control Tray for smartphones incl. wireless charging Wood floor with six D-rings ²⁴	X	X X X X X X X X	((X (X (X (X (X (X
Additional DIN-slots AGM battery 12V 95Ah 850A SEATING Artico Man-made Leather Black Fabric, Caluma Black NTERIOR 12V power outlet, rear compartment 115V socket Acoustic Package Assist handle, left rear door Assist handle, right rear door Cargo straps, D-rings ²⁴ Charging Package, dashboard Cigarette lighter & ash cup, front Door-mounted assist handle, driver & passenger Fuel-fired heater booster (17,000 BTU)*	X	X X X X X X X X X X X X X X X X X X X	X X X X X X X X X X X X X X X X X X X		X • X • X • X • X • X • X • X • X • X •	Engine oil level display at cold start* Front axle reinforced (standard on 4500 model)* Heated driver seat Half-sided step, rear (for trailer hitch) Heat insulation, front compartment Heat insulation, rear compartment Hinged lid for storage compartment Illuminated front exits Instrument cluster with color display Keys, two additional master Leather steering wheel Loadable wheel arch Navigation	X X X X X X X X X X X X X X X X X X X	X X X X X X X X	X X X X X X X X X	X X X X X X X X	Top speed limitation, 75 mph Heated front passenger seat Overhead storage slot, front center Painted metallic front & rear bumper Rear cabin heater & vents Rear heater prep Roof fan, electric Satellite radio Side-wall paneling, waist-height PVC THERMOTRONIC automatic climate control Tray for smartphones incl. wireless charging Wood floor with six D-rings ²⁴	X	X X X X X X X X	((X (X (X (X (X (X
Additional DIN-slots AGM battery 12V 95Ah 850A EEATING Artico Man-made Leather Black Fabric, Caluma Black NTERIOR 12V power outlet, rear compartment 115V socket Acoustic Package Assist handle, left rear door Assist handle, right rear door Cargo straps, D-rings ²⁴ Charging Package, dashboard Cigarette lighter & ash cup, front Door-mounted assist handle, driver & passenger Fuel-fired heater booster (17,000 BTU)* EXTERIOR	X X X X X X X X X X X X X X X X X X X	X X X X X X X X X X X X X X X X X X X	X X X X X X X X X X X X X X X X X X X		X • X • X • X • X • X • X • X • X • X •	Pengine oil level display at cold start* Front axle reinforced (standard on 4500 model)* Heated driver seat Half-sided step, rear (for trailer hitch) Heat insulation, front compartment Heat insulation, rear compartment Hinged lid for storage compartment Illuminated front exits Instrument cluster with color display Keys, two additional master Leather steering wheel Loadable wheel arch Navigation Optional 3-button keys	X X X X X X X X X X X X X X X	X X X X X X X X X X	X X X X X X X X X	X X X X X X X X X X X	Top speed limitation, 75 mph Heated front passenger seat Overhead storage slot, front center Painted metallic front & rear bumper Rear cabin heater & vents Rear heater prep Roof fan, electric Satellite radio Side-wall paneling, waist-height PVC THERMOTRONIC automatic climate control Tray for smartphones incl. wireless charging Wood floor with six D-rings ²⁴ TIRES & WHEELS 285/65 R16 C SUPER-SINGLE-TIRES	X	X X X X X X X X X X X X X X X X X X X	((
Additional DIN-slots AGM battery 12V 95Ah 850A EATING Artico Man-made Leather Black Fabric, Caluma Black NTERIOR 12V power outlet, rear compartment 115V socket Acoustic Package Assist handle, left rear door Assist handle, right rear door Cargo straps, D-rings ²⁴ Charging Package, dashboard Cigarette lighter & ash cup, front Door-mounted assist handle, driver & passenger Fuel-fired heater booster (17,000 BTU)* Fuel-fired pre-heater/booster (17,000 BTU)*	X X X X X X X X X X X X X X X X X X X	X X X X X X X X X X X X X X X X X X X	X X X X X X X X X X X X X X X X X X X		X • X • X • X • X • X • X • X • X • X •	Pengine oil level display at cold start* Front axle reinforced (standard on 4500 model)* Heated driver seat Half-sided step, rear (for trailer hitch) Heat insulation, front compartment Heat insulation, rear compartment Hinged lid for storage compartment Illuminated front exits Instrument cluster with color display Keys, two additional master Leather steering wheel Loadable wheel arch Navigation Optional 3-button keys Heated rear window(s) with washers/wipers	X X X X X X X X X X X X X X X X	X X X X X X X X X X	X X X X X X X X X X X	X X X X X X X X X	Top speed limitation, 75 mph Heated front passenger seat Overhead storage slot, front center Painted metallic front & rear bumper Rear cabin heater & vents Rear heater prep Roof fan, electric Satellite radio Side-wall paneling, waist-height PVC THERMOTRONIC automatic climate control Tray for smartphones incl. wireless charging Wood floor with six D-rings ²⁴ TIRES & WHEELS 285/65 R16 C SUPER-SINGLE-TIRES (Super Single)	X X X X X X X X X X X X X X X X X X X	X X X X X X X X	((
Additional DIN-slots AGM battery 12V 95Ah 850A EATING Artico Man-made Leather Black Fabric, Caluma Black NTERIOR 12V power outlet, rear compartment 115V socket Acoustic Package Assist handle, left rear door Assist handle, right rear door Cargo straps, D-rings²⁴ Charging Package, dashboard Cigarette lighter & ash cup, front Door-mounted assist handle, driver & passenger Fuel-fired heater booster (17,000 BTU)* Fuel-fired pre-heater/booster (17,000 BTU)* EXTERIOR Bumper step, rear, Grey Bumper step, rear, spring-loaded* [†]	X X X X X X X X X X X X X X X X X X X	XXXXXXXXXXXXXXXXXXXXXXXXXXXXXXXXXXXXXX	X X X X X X X X X X X X X X X X X X X		X • X • X • X • X • X • X • X • X • X •	Pengine oil level display at cold start* Front axle reinforced (standard on 4500 model)* Heated driver seat Half-sided step, rear (for trailer hitch) Heat insulation, front compartment Heat insulation, rear compartment Hinged lid for storage compartment Illuminated front exits Instrument cluster with color display Keys, two additional master Leather steering wheel Loadable wheel arch Navigation Optional 3-button keys Heated rear window(s) with washers/wipers Mounting rails for roof rack	X X X X X X X X X X X X X X X X X X X	X X X X X X X X X X X	X X X X X X X X X X X X X	X X X X X X X X X X X X X	Top speed limitation, 75 mph Heated front passenger seat Overhead storage slot, front center Painted metallic front & rear bumper Rear cabin heater & vents Rear heater prep Roof fan, electric Satellite radio Side-wall paneling, waist-height PVC THERMOTRONIC automatic climate control Tray for smartphones incl. wireless charging Wood floor with six D-rings ²⁴ TIRES & WHEELS 285/65 R16 C SUPER-SINGLE-TIRES (Super Single) Light-alloy wheels 6.5 J x 16	X X X X X X X X X X X X X X X X X X X	X X X X X X X X X X X X X X X X X X X	(X X X X X X X X X X X X X X X X X X X	(
Additional DIN-slots AGM battery 12V 95Ah 850A EEATING Artico Man-made Leather Black Fabric, Caluma Black NTERIOR 12V power outlet, rear compartment 115V socket Acoustic Package Assist handle, left rear door Assist handle, right rear door Cargo straps, D-rings²4 Charging Package, dashboard Cigarette lighter & ash cup, front Door-mounted assist handle, driver & passenger Fuel-fired heater booster (17,000 BTU)* EXTERIOR Bumper step, rear, Grey Bumper step, rear, spring-loaded*† Bumpers, front/rear, primed	X X X X X X X X X X X X X X X X X X X	XXXXXXXXXXXXXXXXXXXXXXXXXXXXXXXXXXXXXX	X X X X X X X X X X X X X X X X X X X		X • X • X • X • X • X • X • X • X • X •	Engine oil level display at cold start* Front axle reinforced (standard on 4500 model)* Heated driver seat Half-sided step, rear (for trailer hitch) Heat insulation, front compartment Heat insulation, rear compartment Hinged lid for storage compartment Illuminated front exits Instrument cluster with color display Keys, two additional master Leather steering wheel Loadable wheel arch Navigation Optional 3-button keys Heated rear window(s) with washers/wipers Mounting rails for roof rack Opening limiter, electrically operated sliding door	X X X X X X X X X X X X X X X X X X X	X X X X X X X X X X X X	X X X X X X X X X X X X X X X	X X X X X X X X X X X X	Top speed limitation, 75 mph Heated front passenger seat Overhead storage slot, front center Painted metallic front & rear bumper Rear cabin heater & vents Rear heater prep Roof fan, electric Satellite radio Side-wall paneling, waist-height PVC THERMOTRONIC automatic climate control Tray for smartphones incl. wireless charging Wood floor with six D-rings ²⁴ TIRES & WHEELS 285/65 R16 C SUPER-SINGLE-TIRES (Super Single) Light-alloy wheels 6.5 J x 16 M+S winter tires	X X X X X X X X X X X X X X X X X X X	X X X X X X X X X X X X X X X X X X X	((
Additional DIN-slots AGM battery 12V 95Ah 850A EATING Artico Man-made Leather Black Fabric, Caluma Black NTERIOR 12V power outlet, rear compartment 115V socket Acoustic Package Assist handle, left rear door Cargo straps, D-rings²4 Charging Package, dashboard Cigarette lighter & ash cup, front Door-mounted assist handle, driver & passenger Fuel-fired heater/booster (17,000 BTU)* EXTERIOR Bumper step, rear, Grey Bumper step, rear, spring-loaded*† Bumpers, front/rear, primed DEF fluid filler cap – lockable	X X X X X X X X X X X X X X X X X X X	XXXXXXXXXXXXXXXXXXXXXXXXXXXXXXXXXXXXXX	X X X X X X X X X X X X X X X X X X X		X • X • X • X • X • X • X • X • X • X •	Engine oil level display at cold start* Front axle reinforced (standard on 4500 model)* Heated driver seat Half-sided step, rear (for trailer hitch) Heat insulation, front compartment Heat insulation, rear compartment Hinged lid for storage compartment Illuminated front exits Instrument cluster with color display Keys, two additional master Leather steering wheel Loadable wheel arch Navigation Optional 3-button keys Heated rear window(s) with washers/wipers Mounting rails for roof rack Opening limiter, electrically operated sliding door Painted metallic front & rear bumper	X X X X X X X X X X X X X X X X X X X	X X X X X X X X X X X X X	X X X X X X X X X X X X X X X X	X X X X X X X X X X X X X X X	Top speed limitation, 75 mph Heated front passenger seat Overhead storage slot, front center Painted metallic front & rear bumper Rear cabin heater & vents Rear heater prep Roof fan, electric Satellite radio Side-wall paneling, waist-height PVC THERMOTRONIC automatic climate control Tray for smartphones incl. wireless charging Wood floor with six D-rings ²⁴ TIRES & WHEELS 285/65 R16 C SUPER-SINGLE-TIRES (Super Single) Light-alloy wheels 6.5 J x 16 M+S winter tires Rims painted Arctic White	X	X X X X X X X X X X X X X X X X X X X	((
Additional DIN-slots AGM battery 12V 95Ah 850A EATING Artico Man-made Leather Black Fabric, Caluma Black NTERIOR 12V power outlet, rear compartment 115V socket Acoustic Package Assist handle, left rear door Assist handle, right rear door Cargo straps, D-rings²⁴ Charging Package, dashboard Cigarette lighter & ash cup, front Door-mounted assist handle, driver & passenger Fuel-fired heater booster (17,000 BTU)* Fuel-fired pre-heater/booster (17,000 BTU)* XTERIOR Bumper step, rear, Grey Bumper step, rear, spring-loaded*† Bumpers, front/rear, primed DEF fluid filler cap – lockable Deletion of model badge, right rear door	X	XXXXXXXXXXXXXXXXXXXXXXXXXXXXXXXXXXXXXX			X • X • X • X • X • X • X • X • X • X •	Engine oil level display at cold start* Front axle reinforced (standard on 4500 model)* Heated driver seat Half-sided step, rear (for trailer hitch) Heat insulation, front compartment Heat insulation, rear compartment Hinged lid for storage compartment Illuminated front exits Instrument cluster with color display Keys, two additional master Leather steering wheel Loadable wheel arch Navigation Optional 3-button keys Heated rear window(s) with washers/wipers Mounting rails for roof rack Opening limiter, electrically operated sliding door	X X X X X X X X X X X X X X X X X X X	X X X X X X X X X X X X X X X X	X X X X X X X X X X X X X X X X X X X	X X X X X X X X X X X X	Top speed limitation, 75 mph Heated front passenger seat Overhead storage slot, front center Painted metallic front & rear bumper Rear cabin heater & vents Rear heater prep Roof fan, electric Satellite radio Side-wall paneling, waist-height PVC THERMOTRONIC automatic climate control Tray for smartphones incl. wireless charging Wood floor with six D-rings ²⁴ TIRES & WHEELS 285/65 R16 C SUPER-SINGLE-TIRES (Super Single) Light-alloy wheels 6.5 J x 16 M+S winter tires	X	X X X X X X X X X X X X X X X X X X X	((
Additional DIN-slots AGM battery 12V 95Ah 850A EATING Artico Man-made Leather Black Fabric, Caluma Black NTERIOR 12V power outlet, rear compartment 115V socket Acoustic Package Assist handle, left rear door Assist handle, right rear door Cargo straps, D-rings²⁴ Charging Package, dashboard Cigarette lighter & ash cup, front Door-mounted assist handle, driver & passenger Fuel-fired heater booster (17,000 BTU)* XTERIOR Bumper step, rear, Grey Bumper step, rear, spring-loaded⁴† Bumpers, front/rear, primed DEF fluid filler cap – lockable Deletion of model badge, right rear door	X	XXXXXXXXXXXXXXXXXXXXXXXXXXXXXXXXXXXXXX			X	Pengine oil level display at cold start* Front axle reinforced (standard on 4500 model)* Heated driver seat Half-sided step, rear (for trailer hitch) Heat insulation, front compartment Heat insulation, rear compartment Hinged lid for storage compartment Illuminated front exits Instrument cluster with color display Keys, two additional master Leather steering wheel Loadable wheel arch Navigation Optional 3-button keys Heated rear window(s) with washers/wipers Mounting rails for roof rack Opening limiter, electrically operated sliding door Painted metallic front & rear bumper Primed side moldings	X X X X X X X X X X X X X X X X X X X	X X X X X X X X X X X X X	X X X X X X X X X X X X X X X X X X X	X	Top speed limitation, 75 mph Heated front passenger seat Overhead storage slot, front center Painted metallic front & rear bumper Rear cabin heater & vents Rear heater prep Roof fan, electric Satellite radio Side-wall paneling, waist-height PVC THERMOTRONIC automatic climate control Tray for smartphones incl. wireless charging Wood floor with six D-rings ²⁴ TIRES & WHELS 285/65 R16 C SUPER-SINGLE-TIRES (Super Single) Light-alloy wheels 6.5 J x 16 M+S winter tires Rims painted Arctic White Rims painted Jet Black	X	X X X X X X X X X X X X X X X X X X X	((
Additional DIN-slots AGM battery 12V 95Ah 850A EATING Artico Man-made Leather Black Fabric, Caluma Black NTERIOR 12V power outlet, rear compartment 115V socket Acoustic Package Assist handle, left rear door Assist handle, right rear door Cargo straps, D-rings²⁴ Charging Package, dashboard Cigarette lighter & ash cup, front Door-mounted assist handle, driver & passenger Fuel-fired heater booster (17,000 BTU)* Fuel-fired pre-heater/booster (17,000 BTU)* XTERIOR Bumper step, rear, Grey Bumper step, rear, spring-loaded*† Bumpers, front/rear, primed DEF fluid filler cap – lockable Deletion of model badge, right rear door Elec. closing assist, right sliding door (soft close)	X	XXXXXXXXXXXXXXXXXXXXXXXXXXXXXXXXXXXXXX	X X X X X X X X X X X X X X X X X X X		X • X • X • X • X • X • X • X • X • X •	Pengine oil level display at cold start* Front axle reinforced (standard on 4500 model)* Heated driver seat Half-sided step, rear (for trailer hitch) Heat insulation, front compartment Heat insulation, rear compartment Hinged lid for storage compartment Illuminated front exits Instrument cluster with color display Keys, two additional master Leather steering wheel Loadable wheel arch Navigation Optional 3-button keys Heated rear window(s) with washers/wipers Mounting rails for roof rack Opening limiter, electrically operated sliding door Painted metallic front & rear bumper Primed side moldings Rear doors, opening to side-wall	X X X X X X X X X X X X X X X X X X X	X X X X X X X X X X X X X X X X X X X	X X X X X X X X X X X X X X X X X X X	X X X X X X X X X X X X X X	Top speed limitation, 75 mph Heated front passenger seat Overhead storage slot, front center Painted metallic front & rear bumper Rear cabin heater & vents Rear heater prep Roof fan, electric Satellite radio Side-wall paneling, waist-height PVC THERMOTRONIC automatic climate control Tray for smartphones incl. wireless charging Wood floor with six D-rings ²⁴ TIRES & WHEELS 285/65 R16 C SUPER-SINGLE-TIRES (Super Single) Light-alloy wheels 6.5 J x 16 M+S winter tires Rims painted Arctic White Rims painted Jet Black Spare tire carrier deletion Spare wheel deletion Steel wheels: 8.5 J x 16 Fr	X	X X X X X X X X X X X X X X X X X X X	((
Additional DIN-slots AGM battery 12V 95Ah 850A EATING Artico Man-made Leather Black Fabric, Caluma Black NTERIOR 12V power outlet, rear compartment 115V socket Acoustic Package Assist handle, left rear door Cargo straps, D-rings²4 Charging Package, dashboard Cigarette lighter & ash cup, front Door-mounted assist handle, driver & passenger Fuel-fired heater booster (17,000 BTU)* XTERIOR Bumper step, rear, Grey Bumper step, rear, spring-loaded*† Bumpers, front/rear, primed DEF fluid filler cap – lockable Deletion of model badge, right rear door Deletion of Sprinter badge, left rear door Elec. closing assist, right sliding door (soft close) Electric sliding door, right	X	XXXXXXXXXXXXXXXXXXXXXXXXXXXXXXXXXXXXXX	X X X X X X X X X X X X X X X X X X X		X • X • X • X • X • X • X • X • X • X •	Pengine oil level display at cold start* Front axle reinforced (standard on 4500 model)* Heated driver seat Half-sided step, rear (for trailer hitch) Heat insulation, front compartment Heat insulation, rear compartment Hinged lid for storage compartment Illuminated front exits Instrument cluster with color display Keys, two additional master Leather steering wheel Loadable wheel arch Navigation Optional 3-button keys Heated rear window(s) with washers/wipers Mounting rails for roof rack Opening limiter, electrically operated sliding door Painted metallic front & rear bumper Primed side moldings Rear doors, opening to side-wall Sliding door, two-stage opening Step, wide, at rear end	X X X X X X X X X X X X X X X X X X X	X X X X X X X X X X X X X X X X X X X	X X X X X X X X X X X X X X X X X X X	X X X X X X X X X X X X X X X X X X X	Top speed limitation, 75 mph Heated front passenger seat Overhead storage slot, front center Painted metallic front & rear bumper Rear cabin heater & vents Rear heater prep Roof fan, electric Satellite radio Side-wall paneling, waist-height PVC THERMOTRONIC automatic climate control Tray for smartphones incl. wireless charging Wood floor with six D-rings ²⁴ TIRES & WHEELS S25/65 R16 C SUPER-SINGLE-TIRES (Super Single) Light-alloy wheels 6.5 J x 16 M+S winter tires Rims painted Arctic White Rims painted Jet Black Spare tire carrier deletion Spare wheel deletion Steel wheels: 8.5 J x 16 Rr; 6.5 J x 16 Fr (Super Single) Steel wheels: 8.5 J x 16 Rr; 6.5 J x 16 Fr (Super Single) Steel wheels: 8.5 J x 16 Rr; 6.5 J x 16 Fr (Super Single) Steel wheels: 8.5 J x 16 Rr; 6.5 J x 16 Fr (Super Single) Steel wheels: 8.5 J x 16 Rr; 6.5 J x 16 Fr (Super Single) Rear vents Heater vents Rear vents	X	X	(
Additional DIN-slots AGM battery 12V 95Ah 850A EATING Artico Man-made Leather Black Fabric, Caluma Black ITERIOR 12V power outlet, rear compartment 115V socket Acoustic Package Assist handle, left rear door Assist handle, right rear door Cargo straps, D-rings²⁴ Charging Package, dashboard Cigarette lighter & ash cup, front Door-mounted assist handle, driver & passenger Fuel-fired heater booster (17,000 BTU)* XTERIOR Bumper step, rear, Grey Bumper step, rear, spring-loaded*† Bumpers, front/rear, primed DEF fluid filler cap – lockable Deletion of model badge, right rear door Deletion of Sprinter badge, left rear door Elec. closing assist, right sliding door (soft close) Electric sliding door, right Electric sliding step	X	XXXXXXXXXXXXXXXXXXXXXXXXXXXXXXXXXXXXXX			X • X • X • X • X • X • X • X • X • X •	Pengine oil level display at cold start* Front axle reinforced (standard on 4500 model)* Heated driver seat Half-sided step, rear (for trailer hitch) Heat insulation, front compartment Heat insulation, rear compartment Hinged lid for storage compartment Illuminated front exits Instrument cluster with color display Keys, two additional master Leather steering wheel Loadable wheel arch Navigation Optional 3-button keys Heated rear window(s) with washers/wipers Mounting rails for roof rack Opening limiter, electrically operated sliding door Painted metallic front & rear bumper Primed side moldings Rear doors, opening to side-wall Sliding door, two-stage opening	X X X X X X X X X X X X X X X X X X X	X X X X X X X X X X X X X X X X X X X	X X X X X X X X X X X X X X X X X X X	X X X X X X X X X X X X X X X X X X X	Top speed limitation, 75 mph Heated front passenger seat Overhead storage slot, front center Painted metallic front & rear bumper Rear cabin heater & vents Rear heater prep Roof fan, electric Satellite radio Side-wall paneling, waist-height PVC THERMOTRONIC automatic climate control Tray for smartphones incl. wireless charging Wood floor with six D-rings ²⁴ TIRES & WHEELS 285/65 R16 C SUPER-SINGLE-TIRES (Super Single) Light-alloy wheels 6.5 J x 16 M+S winter tires Rims painted Arctic White Rims painted Jet Black Spare tire carrier deletion Spare wheel deletion Steel wheels: 8.5 J x 16 Fr	X	X	((
Additional DIN-slots AGM battery 12V 95Ah 850A EATING Artico Man-made Leather Black Fabric, Caluma Black NTERIOR 12V power outlet, rear compartment 115V socket Acoustic Package Assist handle, left rear door Assist handle, right rear door Cargo straps, D-rings²⁴ Charging Package, dashboard Cigarette lighter & ash cup, front Door-mounted assist handle, driver & passenger Fuel-fired heater booster (17,000 BTU)* VXTERIOR Bumper step, rear, Grey Bumper step, rear, Spring-loaded*† Bumpers, front/rear, primed DEF fluid filler cap – lockable Deletion of model badge, right rear door Deletion of Sprinter badge, left rear door Elec. closing assist, right sliding door (soft close) Electric sliding door, right Electric sliding step Electrically folding exterior mirrors	X	XXXXXXXXXXXXXXXXXXXXXXXXXXXXXXXXXXXXXX			X	Pengine oil level display at cold start* Front axle reinforced (standard on 4500 model)* Heated driver seat Half-sided step, rear (for trailer hitch) Heat insulation, front compartment Heat insulation, rear compartment Hinged lid for storage compartment Illuminated front exits Instrument cluster with color display Keys, two additional master Leather steering wheel Loadable wheel arch Navigation Optional 3-button keys Heated rear window(s) with washers/wipers Mounting rails for roof rack Opening limiter, electrically operated sliding door Painted metallic front & rear bumper Primed side moldings Rear doors, opening to side-wall Sliding door, two-stage opening Step, wide, at rear end Trailer crossmember, 7,500-lb. capacity	X X X X X X X X X X X X X X X X X X X	X X X X X X X X X X X X X X X X X X X	X X X X X X X X X X X X X X X X X X X	X X X X X X X X X X X X X X X X X X X	Top speed limitation, 75 mph Heated front passenger seat Overhead storage slot, front center Painted metallic front & rear bumper Rear cabin heater & vents Rear heater prep Roof fan, electric Satellite radio Side-wall paneling, waist-height PVC THERMOTRONIC automatic climate control Tray for smartphones incl. wireless charging Wood floor with six D-rings ²⁴ TIRES & WHELS Satellite radio Light-alloy wheels 6.5 J x 16 M+S winter tires Rims painted Arctic White Rims painted Jet Black Spare tire carrier deletion Spare wheel deletion Steel wheels: 8.5 J x 16 Rr; 6.5 J x 16 Fr (Super Single) Tire Brand Continental	X	X	(
Additional DIN-slots AGM battery 12V 95Ah 850A JEATING Artico Man-made Leather Black Fabric, Caluma Black NTERIOR 12V power outlet, rear compartment 115V socket Acoustic Package Assist handle, left rear door Assist handle, right rear door Cargo straps, D-rings ²⁴ Charging Package, dashboard Cigarette lighter & ash cup, front Door-mounted assist handle, driver & passenger Fuel-fired heater booster (17,000 BTU)* Fuel-fired pre-heater/booster (17,000 BTU)* EXTERIOR Bumper step, rear, Grey Bumper step, rear, spring-loaded*† Bumpers, front/rear, primed DEF fluid filler cap - lockable Deletion of model badge, right rear door Deletion of Sprinter badge, left rear door Elec. closing assist, right sliding door (soft close) Electric sliding door, right Electric sliding step Electrically heated windshield	X	XXXXXXXXXXXXXXXXXXXXXXXXXXXXXXXXXXXXXX			X	Pengine oil level display at cold start* Front axle reinforced (standard on 4500 model)* Heated driver seat Half-sided step, rear (for trailer hitch) Heat insulation, front compartment Heat insulation, rear compartment Hinged lid for storage compartment Illuminated front exits Instrument cluster with color display Keys, two additional master Leather steering wheel Loadable wheel arch Navigation Optional 3-button keys Heated rear window(s) with washers/wipers Mounting rails for roof rack Opening limiter, electrically operated sliding door Painted metallic front & rear bumper Primed side moldings Rear doors, opening to side-wall Sliding door, two-stage opening Step, wide, at rear end Trailer crossmember, 7,500-lb. capacity Trailer hitch, 5,000 lbs.	X X X X X X X X X X X X X X X X X X X	X X X X X X X X X X X X X X X X X X X	X X X X X X X X X X X X X X X X X X X	X X X X X X X X X X X X X X X X X X X	Top speed limitation, 75 mph Heated front passenger seat Overhead storage slot, front center Painted metallic front & rear bumper Rear cabin heater & vents Rear heater prep Roof fan, electric Satellite radio Side-wall paneling, waist-height PVC THERMOTRONIC automatic climate control Tray for smartphones incl. wireless charging Wood floor with six D-rings ²⁴ TIRES & WHEELS 285/65 R16 C SUPER-SINGLE-TIRES (Super Single) Light-alloy wheels 6.5 J x 16 M+S winter tires Rims painted Arctic White Rims painted Jet Black Spare tire carrier deletion Spare wheel deletion Stele wheels: 8.5 J x 16 Rr; 6.5 J x 16 Fr (Super Single) Tire Brand Continental Tire Brand Continental	X	X	(
Additional DIN-slots AGM battery 12V 95Ah 850A SEATING Artico Man-made Leather Black Fabric, Caluma Black NTERIOR 12V power outlet, rear compartment 115V socket Acoustic Package Assist handle, left rear door Assist handle, right rear door Cargo straps, D-rings²4 Charging Package, dashboard Cigarette lighter & ash cup, front Door-mounted assist handle, driver & passenger Fuel-fired pre-heater/booster (17,000 BTU)*	X	XXXXXXXXXXXXXXXXXXXXXXXXXXXXXXXXXXXXXX			X • X • X • X • X • X • X • X • X • X •	Pengine oil level display at cold start* Front axle reinforced (standard on 4500 model)* Heated driver seat Half-sided step, rear (for trailer hitch) Heat insulation, front compartment Heat insulation, rear compartment Hinged lid for storage compartment Illuminated front exits Instrument cluster with color display Keys, two additional master Leather steering wheel Loadable wheel arch Navigation Optional 3-button keys Heated rear window(s) with washers/wipers Mounting rails for roof rack Opening limiter, electrically operated sliding door Painted metallic front & rear bumper Primed side moldings Rear doors, opening to side-wall Sliding door, two-stage opening Step, wide, at rear end Trailer crossmember, 7,500-lb. capacity	X X X X X X X X X X X X X X X X X X X	X X X X X X X X X X X X X X X X X X X	X X X X X X X X X X X X X X X X X X X	X X X X X X X X X X X X X X X X X X X	Top speed limitation, 75 mph Heated front passenger seat Overhead storage slot, front center Painted metallic front & rear bumper Rear cabin heater & vents Rear heater prep Roof fan, electric Satellite radio Side-wall paneling, waist-height PVC THERMOTRONIC automatic climate control Tray for smartphones incl. wireless charging Wood floor with six D-rings ²⁴ TIRES & WHEELS 285/65 R16 C SUPER-SINGLE-TIRES (Super Single) Light-alloy wheels 6.5 J x 16 M+S winter tires Rims painted Arctic White Rims painted Jet Black Spare tire carrier deletion Steel wheels: 8.5 J x 16 Rr; 6.5 J x 16 Fr (Super Single) Tire Brand Continental Tire Brand Michelin** Tire Brand Kumho Wheel chocks For a complete listing of features included in each packer.	X	X	(
Additional DIN-slots AGM battery 12V 95Ah 850A SEATING Artico Man-made Leather Black Fabric, Caluma Black NTERIOR 12V power outlet, rear compartment 115V socket Acoustic Package Assist handle, left rear door Assist handle, right rear door Cargo straps, D-rings²⁴ Charging Package, dashboard Cigarette lighter & ash cup, front Door-mounted assist handle, driver & passenger Fuel-fired heater booster (17,000 BTU)* EXTERIOR Bumper step, rear, Grey Bumper step, rear, Spring-loaded*† Bumpers, front/rear, primed DEF fluid filler cap – lockable Deletion of Sprinter badge, left rear door Elec. closing assist, right sliding door (soft close) Electric sliding door, right Electric sliding step Electrically folding exterior mirrors Electrically heated windshield EAFETY & SECURITY Active Distance Assist DISTRONIC®² Backup alarm	X	XXXXXXXXXXXXXXXXXXXXXXXXXXXXXXXXXXXXXX			X	Pengine oil level display at cold start* Front axle reinforced (standard on 4500 model)* Heated driver seat Half-sided step, rear (for trailer hitch) Heat insulation, front compartment Heat insulation, rear compartment Hinged lid for storage compartment Illuminated front exits Instrument cluster with color display Keys, two additional master Leather steering wheel Loadable wheel arch Navigation Optional 3-button keys Heated rear window(s) with washers/wipers Mounting rails for roof rack Opening limiter, electrically operated sliding door Painted metallic front & rear bumper Primed side moldings Rear doors, opening to side-wall Sliding door, two-stage opening Step, wide, at rear end Trailer crossmember, 7,500-lb. capacity Trailer hitch, 5,000 lbs. OPTIONAL PACKAGES Comfort Package Comfort Package Comfort Package (seat addition)	X X X X X X X X X X X X X X X X X X X	X X X X X X X X X X X X X X X X X X X	X X X X X X X X X X X X X X X X X X X	X X X X X X X X X X X X X X X X X X X	Top speed limitation, 75 mph Heated front passenger seat Overhead storage slot, front center Painted metallic front & rear bumper Rear cabin heater & vents Rear heater prep Roof fan, electric Satellite radio Side-wall paneling, waist-height PVC THERMOTRONIC automatic climate control Tray for smartphones incl. wireless charging Wood floor with six D-rings ²⁴ TIRES & WHEELS 285/65 R16 C SUPER-SINGLE-TIRES (Super Single) Light-alloy wheels 6.5 J x 16 M+S winter tires Rims painted Arctic White Rims painted Jet Black Spare tire carrier deletion Steel wheels: 8.5 J x 16 Rr; 6.5 J x 16 Fr (Super Single) Tire Brand Continental Tire Brand Michelin** Tire Brand Kumho Wheel chocks For a complete listing of features included in each packer.	X	X	(
Additional DIN-slots AGM battery 12V 95Ah 850A EEATING Artico Man-made Leather Black Fabric, Caluma Black NTERIOR 12V power outlet, rear compartment 115V socket Acoustic Package Assist handle, left rear door Assist handle, right rear door Cargo straps, D-rings²4 Charging Package, dashboard Cigarette lighter & ash cup, front Door-mounted assist handle, driver & passenger Fuel-fired heater booster (17,000 BTU)* EXTERIOR Bumper step, rear, Grey Bumper step, rear, Spring-loaded*† Bumpers, front/rear, primed DEF fluid filler cap – lockable Deletion of model badge, right rear door Deletion of Sprinter badge, left rear door Elec. closing assist, right sliding door (soft close) Electric sliding dep Electrically folding exterior mirrors Electrically heated windshield AFETY & SECURITY Active Distance Assist DISTRONIC®² Backup alarm Blind Spot Assist³	X	XXXXXXXXXXXXXXXXXXXXXXXXXXXXXXXXXXXXXX			X	Pengine oil level display at cold start* Front axle reinforced (standard on 4500 model)* Heated driver seat Half-sided step, rear (for trailer hitch) Heat insulation, front compartment Heat insulation, rear compartment Hinged lid for storage compartment Illuminated front exits Instrument cluster with color display Keys, two additional master Leather steering wheel Loadable wheel arch Navigation Optional 3-button keys Heated rear window(s) with washers/wipers Mounting rails for roof rack Opening limiter, electrically operated sliding door Painted metallic front & rear bumper Primed side moldings Rear doors, opening to side-wall Sliding door, two-stage opening Step, wide, at rear end Trailer crossmember, 7,500-lb. capacity Trailer hitch, 5,000 lbs. DPTIONAL PACKAGES Comfort Package Comfort Plus Package	X X X X X X X X X X X X X X X X X X X	X X X X X X X X X X X X X X X X X X X	X X X X X X X X X X X X X X X X X X X	X X X X X X X X X X X X X X X X X X X	Top speed limitation, 75 mph Heated front passenger seat Overhead storage slot, front center Painted metallic front & rear bumper Rear cabin heater & vents Rear heater prep Roof fan, electric Satellite radio Side-wall paneling, waist-height PVC THERMOTRONIC automatic climate control Tray for smartphones incl. wireless charging Wood floor with six D-rings ²⁴ TIRES & WHELS 285/65 R16 C SUPER-SINGLE-TIRES (Super Single) Light-alloy wheels 6.5 J x 16 M+S winter tires Rims painted Arctic White Rims painted Arctic White Rims painted Jet Black Spare tire carrier deletion Spare wheel deletion Steel wheels: 8.5 J x 16 Rr; 6.5 J x 16 Fr (Super Single) Tire Brand Continental Tire Brand Michelin** Tire Brand Kumho Wheel chocks For a complete listing of features included in each packebuild your van at freightlinersprinterusa.com	X	X	(
Additional DIN-slots AGM battery 12V 95Ah 850A SEATING Artico Man-made Leather Black Fabric, Caluma Black NTERIOR 12V power outlet, rear compartment 115V socket Acoustic Package Assist handle, left rear door Assist handle, right rear door Cargo straps, D-rings ²⁴ Charging Package, dashboard Cigarette lighter & ash cup, front Door-mounted assist handle, driver & passenger Fuel-fired heater booster (17,000 BTU)* Fuel-fired pre-heater/booster (17,000 BTU)* EXTERIOR Bumper step, rear, Grey Bumper step, rear, spring-loaded*† Bumpers, front/rear, primed DEF fluid filler cap – lockable Deletion of model badge, right rear door Deletion of Sprinter badge, left rear door Elec. closing assist, right sliding door (soft close) Electric sliding door, right Electric sliding step Electrically folding exterior mirrors Electrically heated windshield EAFETY & SECURITY Active Distance Assist DISTRONIC*2 Backup alarm Blind Spot Assist* Emergency flashlight	X	XXXXXXXXXXXXXXXXXXXXXXXXXXXXXXXXXXXXXX			X	Pengine oil level display at cold start* Front axle reinforced (standard on 4500 model)* Heated driver seat Half-sided step, rear (for trailer hitch) Heat insulation, front compartment Heat insulation, rear compartment Hinged lid for storage compartment Illuminated front exits Instrument cluster with color display Keys, two additional master Leather steering wheel Loadable wheel arch Navigation Optional 3-button keys Heated rear window(s) with washers/wipers Mounting rails for roof rack Opening limiter, electrically operated sliding door Painted metallic front & rear bumper Primed side moldings Rear doors, opening to side-wall Sliding door, two-stage opening Step, wide, at rear end Trailer crossmember, 7,500-lb. capacity Trailer hitch, 5,000 lbs. OPTIONAL PACKAGES Comfort Package Comfort Plackage Comfort Plackage Corew Van Comfort Package	X X X X X X X X X X X X X X X X X X X	X X X X X X X X X X X X X X X X X X X	X X X X X X X X X X X X X X X X X X X	X X X X X X X X X X X X X X X X X X X	Top speed limitation, 75 mph Heated front passenger seat Overhead storage slot, front center Painted metallic front & rear bumper Rear cabin heater & vents Rear heater prep Roof fan, electric Satellite radio Side-wall paneling, waist-height PVC THERMOTRONIC automatic climate control Tray for smartphones incl. wireless charging Wood floor with six D-rings ²⁴ TIRES & WHEELS 285/65 R16 C SUPER-SINGLE-TIRES (Super Single) Light-alloy wheels 6.5 J x 16 M+S winter tires Rims painted Arctic White Rims painted Jet Black Spare tire carrier deletion Spare wheel deletion Steel wheels: 8.5 J x 16 Rr; 6.5 J x 16 Fr (Super Single) Tire Brand Continental Tire Brand Michelin** Tire Brand Kumho Wheel chocks For a complete listing of features included in each packabuild your van at freightlinersprinterusa.com	X	X	(
Additional DIN-slots AGM battery 12V 95Ah 850A SEATING Artico Man-made Leather Black Fabric, Caluma Black NTERIOR 12V power outlet, rear compartment 115V socket Acoustic Package Assist handle, left rear door Assist handle, right rear door Cargo straps, D-rings ²⁴ Charging Package, dashboard Cigarette lighter & ash cup, front Door-mounted assist handle, driver & passenger Fuel-fired heater booster (17,000 BTU)* Fuel-fired pre-heater/booster (17,000 BTU)* EXTERIOR Bumper step, rear, spring-loaded*† Bumper step, rear, spring-loaded*† Bumpers, front/rear, primed DEF fluid filler cap – lockable Deletion of model badge, right rear door Deletion of Sprinter badge, left rear door Elec. closing assist, right sliding door (soft close) Electric sliding door, right Electric sliding step Electrically folding exterior mirrors Electrically heated windshield SAFETY & SECURITY Active Distance Assist DISTRONIC®2 Backup alarm Blind Spot Assist® Emergency flashlight First-aid kit	X	XXXXXXXXXXXXXXXXXXXXXXXXXXXXXXXXXXXXXX			X	Pengine oil level display at cold start* Front axle reinforced (standard on 4500 model)* Heated driver seat Half-sided step, rear (for trailer hitch) Heat insulation, front compartment Heat insulation, rear compartment Hinged lid for storage compartment Illuminated front exits Instrument cluster with color display Keys, two additional master Leather steering wheel Loadable wheel arch Navigation Optional 3-button keys Heated rear window(s) with washers/wipers Mounting rails for roof rack Opening limiter, electrically operated sliding door Painted metallic front & rear bumper Primed side moldings Rear doors, opening to side-wall Sliding door, two-stage opening Step, wide, at rear end Trailer crossmember, 7,500-lb. capacity Trailer hitch, 5,000 lbs. DPTIONAL PACKAGES Comfort Package Comfort Package Cormfort Plus Package Crew Van Comfort Package DISTRONIC® Addition Premium Package	X	X X X X X X X X X X X X X X X X X X X	X X X X X X X X X X X X X X X X X X X	X X X X X X X X X X X X X X X X X X X	Top speed limitation, 75 mph Heated front passenger seat Overhead storage slot, front center Painted metallic front & rear bumper Rear cabin heater & vents Rear heater prep Roof fan, electric Satellite radio Side-wall paneling, waist-height PVC THERMOTRONIC automatic climate control Tray for smartphones incl. wireless charging Wood floor with six D-rings ²⁴ TIRES & WHEELS 285/65 R16 C SUPER-SINGLE-TIRES (Super Single) Light-alloy wheels 6.5 J x 16 M+S winter tires Rims painted Arctic White Rims painted Jet Black Spare tire carrier deletion Spare wheel deletion Steel wheels: 8.5 J x 16 Rr; 6.5 J x 16 Fr (Super Single) Tire Brand Continental Tire Brand Continental Tire Brand Kumho Wheel chocks For a complete listing of features included in each packer build your van at freightlinersprinterusa.com	X	X	(
Additional DIN-slots AGM battery 12V 95Ah 850A EEATING Artico Man-made Leather Black Fabric, Caluma Black NTERIOR 12V power outlet, rear compartment 115V socket Acoustic Package Assist handle, left rear door Assist handle, right rear door Cargo straps, D-rings²⁴ Charging Package, dashboard Cigarette lighter & ash cup, front Door-mounted assist handle, driver & passenger Fuel-fired heater booster (17,000 BTU)* Fuel-fired pre-heater/booster (17,000 BTU)* EXTERIOR Bumper step, rear, Grey Bumper step, rear, spring-loaded*† Bumpers, front/rear, primed DEF fluid filler cap – lockable Deletion of model badge, right rear door Deletion of Sprinter badge, left rear door Elec. closing assist, right sliding door (soft close) Electric sliding door, right Electric sliding step Electrically folding exterior mirrors Electrically heated windshield AFETY & SECURITY Active Distance Assist DISTRONIC®2 Backup alarm Blind Spot Assist ⁵ Emergency flashlight First-aid kit Fog lamp with cornering light function	X	XXXXXXXXXXXXXXXXXXXXXXXXXXXXXXXXXXXXXX			X	Pengine oil level display at cold start* Front axle reinforced (standard on 4500 model)* Heated driver seat Half-sided step, rear (for trailer hitch) Heat insulation, front compartment Hinged lid for storage compartment Illuminated front exits Instrument cluster with color display Keys, two additional master Leather steering wheel Loadable wheel arch Navigation Optional 3-button keys Heated rear window(s) with washers/wipers Mounting rails for roof rack Opening limiter, electrically operated sliding door Painted metallic front & rear bumper Primed side moldings Rear doors, opening to side-wall Sliding door, two-stage opening Step, wide, at rear end Trailer crossmember, 7,500-lb. capacity Trailer hitch, 5,000 lbs. OPTIONAL PACKAGES Comfort Package Comfort Plus Package Corew Van Comfort Package DISTRONIC® Addition Premium Package DISTRONIC® Addition Premium Package Diver Convenience Package	X	X X X X X X X X X X X X X X X X X X X	X X X X X X X X X X X X X X X X X X X	X X X X X X X X X X X X X X X X X X X	Top speed limitation, 75 mph Heated front passenger seat Overhead storage slot, front center Painted metallic front & rear bumper Rear cabin heater & vents Rear heater prep Roof fan, electric Satellite radio Side-wall paneling, waist-height PVC THERMOTRONIC automatic climate control Tray for smartphones incl. wireless charging Wood floor with six D-rings ²⁴ TIRES & WHEELS 285/65 R16 C SUPER-SINGLE-TIRES (Super Single) Light-alloy wheels 6.5 J x 16 M+S winter tires Rims painted Arctic White Rims painted Jet Black Spare tire carrier deletion Steel wheels: 8.5 J x 16 Rr; 6.5 J x 16 Fr (Super Single) Tire Brand Continental Tire Brand Michelin** Tire Brand Michelin** Tire Brand Kumho Wheel chocks For a complete listing of features included in each packal build your van at freightlinersprinterusa.com	X	X	((
Additional DIN-slots AGM battery 12V 95Ah 850A SEATING Artico Man-made Leather Black Fabric, Caluma Black NTERIOR 12V power outlet, rear compartment 115V socket Acoustic Package Assist handle, left rear door Assist handle, right rear door Cargo straps, D-rings ²⁴ Charging Package, dashboard Cigarette lighter & ash cup, front Door-mounted assist handle, driver & passenger Fuel-fired heater booster (17,000 BTU)* Fuel-fired pre-heater/booster (17,000 BTU)* EXTERIOR Bumper step, rear, Grey Bumper step, rear, spring-loaded*† Bumpers, front/rear, primed DEF fluid filler cap – lockable Deletion of model badge, right rear door Deletion of Sprinter badge, left rear door Elec. closing assist, right sliding door (soft close) Electric sliding door, right Electric sliding step Electrically folding exterior mirrors Electrically heated windshield EAFETY & SECURITY Active Distance Assist DISTRONIC*2 Backup alarm Blind Spot Assist* Emergency flashlight	X	XXXXXXXXXXXXXXXXXXXXXXXXXXXXXXXXXXXXXX			X	Pengine oil level display at cold start* Front axle reinforced (standard on 4500 model)* Heat reinforced (standard on 4500 model)* Heat driver seat Half-sided step, rear (for trailer hitch) Heat insulation, front compartment Heat insulation, rear compartment Hinged lid for storage compartment Illuminated front exits Instrument cluster with color display Keys, two additional master Leather steering wheel Loadable wheel arch Navigation Optional 3-button keys Heated rear window(s) with washers/wipers Mounting rails for roof rack Opening limiter, electrically operated sliding door Painted metallic front & rear bumper Primed side moldings Rear doors, opening to side-wall Sliding door, two-stage opening Step, wide, at rear end Trailer crossmember, 7,500-lb. capacity Trailer hitch, 5,000 lbs. DPTIONAL PACKAGES Comfort Package Comfort Package Comfort Plus Package Crew Van Comfort Package DISTRONIC® Addition Premium Package Distret Convenience Package Exterior Lighting Package	X	X X X X X X X X X X X X X X X X X X X	X X X X X X X X X X X X X X X X X X X	X X X X X X X X X X X X X X X X X X X	Top speed limitation, 75 mph Heated front passenger seat Overhead storage slot, front center Painted metallic front & rear bumper Rear cabin heater & vents Rear cabin heater & vents Rear heater prep Roof fan, electric Satellite radio Side-wall paneling, waist-height PVC THERMOTRONIC automatic climate control Tray for smartphones incl. wireless charging Wood floor with six D-rings ²⁴ TIRES & WHEELS 285/65 R16 C SUPER-SINGLE-TIRES (Super Single) Light-alloy wheels 6.5 J x 16 M+S winter tires Rims painted Arctic White Rims painted Jet Black Spare tire carrier deletion Spare wheel deletion Steel wheels: 8.5 J x 16 Rr; 6.5 J x 16 Fr (Super Single) Tire Brand Continental Tire Brand Michelin** Tire Brand Michelin** Tire Brand Michelin* For a complete listing of features included in each packabuild your van at freightlinersprinterusa.com	X	X	((
Additional DIN-slots AGM battery 12V 95Ah 850A SEATING Artico Man-made Leather Black Fabric, Caluma Black NTERIOR 12V power outlet, rear compartment 115V socket Acoustic Package Assist handle, left rear door Assist handle, right rear door Cargo straps, D-rings²⁴ Charging Package, dashboard Cigarette lighter & ash cup, front Door-mounted assist handle, driver & passenger Fuel-fired heater booster (17,000 BTU)* Fuel-fired pre-heater/booster (17,000 BTU)* EXTERIOR Bumper step, rear, Grey Bumper step, rear, spring-loaded*† Bumpers, front/rear, primed DEF fluid filler cap – lockable Deletion of sprinter badge, left rear door Elec. closing assist, right sliding door (soft close) Electric sliding door, right Electrically folding exterior mirrors Electrically folding exterior mirrors Electrically heated windshield AFETY & SECURITY Active Distance Assist DISTRONIC®² Backup alarm Blind Spot Assist⁵ Emergency flashlight Firist-aid kit Fog lamp with cornering light function Misfueling prevention for diesel	X				X	Pengine oil level display at cold start* Front axle reinforced (standard on 4500 model)* Heated driver seat Half-sided step, rear (for trailer hitch) Heat insulation, front compartment Heat insulation, rear compartment Hinged lid for storage compartment Illuminated front exits Instrument cluster with color display Keys, two additional master Leather steering wheel Loadable wheel arch Navigation Optional 3-button keys Heated rear window(s) with washers/wipers Mounting rails for roof rack Opening limiter, electrically operated sliding door Painted metallic front & rear bumper Primed side moldings Rear doors, opening to side-wall Sliding door, two-stage opening Step, wide, at rear end Trailer crossmember, 7,500-lb. capacity Trailer hitch, 5,000 lbs. DPTIONAL PACKAGES Comfort Package Comfort Package Comfort Package Comfort Package Comfort Package Corew Van Comfort Package DISTRONIC® Addition Premium Package Distro Trim Upgrade Package Interior Trim Upgrade Package Interior Trim Upgrade Package Interior Trim Upgrade Package Interior Trim Upgrade Package	X X X X X X X X X X X X X X X X X X X	X X X X X X X X X X X X X X X X X X X	X X X X X X X X X X X X X X X X X X X	X X X X X X X X X X X X X X X X X X X	Top speed limitation, 75 mph Heated front passenger seat Overhead storage slot, front center Painted metallic front & rear bumper Rear cabin heater & vents Rear heater prep Roof fan, electric Satellite radio Side-wall paneling, waist-height PVC THERMOTRONIC automatic climate control Tray for smartphones incl. wireless charging Wood floor with six D-rings ²⁴ TIRES & WHEELS 285/65 R16 C SUPER-SINGLE-TIRES (Super Single) Light-alloy wheels 6.5 J x 16 M+S winter tires Rims painted Arctic White Rims painted Jet Black Spare tire carrier deletion Spare wheel deletion Steel wheels: 8.5 J x 16 Rr; 6.5 J x 16 Fr (Super Single) Tire Brand Continental Tire Brand Michelin** Tire Brand Kumho Wheel chocks For a complete listing of features included in each packed build your van at freightlinersprinterusa.com	X	X	(X X X X X X X X X X X X X X X X X X X



TECHNICAL SPE		500				250	00							3500			
Tires		ngle				Sing						Dual Re	ar Wheel	0000		Super Sing	le
Wheelbase	1	14"		14	4"		170	0"	170'	' EXT	14	14"	170"	170" EXT	144"	170"	170" EX
Engine	Gas	Gas	Gas/Diesel	Diesel	Gas/Diesel	Diesel	Gas/Diesel	Diesel	Diesel	Diesel	Diesel	Diesel	Diesel	Diesel	Diesel	Diesel	Diesel
Drivetrain Roof height	4x2 Standard	4x2 High Roof	4x2 Standard	4x4 Standard	4x2 High Roof	4x4	4x2	4x4 High Roof	4x2	4x4 High Roof	4x2 Standard	4x2 High Roof	4x2	4x2	4x2	4x2	4x2
	Roof 2–3	2–3	Roof 2–3	Roof 2–3	2–3	High Roof 2–3	High Roof	2–3	High Roof 2–3	2–3	Roof 2–3	2–3	High Roof 2–3	High Roof	High Roof 2–3	High Roof 2–3	High Roo
Passenger capacity Rows of seats	One	One	One	One	One	One	One	One	One	One	One	One	One	One	One	One	One
EXTERIOR																	
Length	233.5"	233.5"	233.5"	233.5"	233.5"	233.5"	274.3"	274.3"	290.0"	290.0"	233.5"	233.5"	274.3"	290.0"	233.5"	274.3"	290.0"
Height	96.3"	107.5"	96.3"	100.1"	107.5"	111.3"	107.3"	110.9"	107.0"	110.5"	96.4"	109.1"	108.7"	108.4"	109.4"	109.1"	108.7"
Width -	79.5"	79.5"	79.5"	79.5"	79.5"	79.5"	79.5"	79.5"	79.5"	79.5"	79.5"	79.5"	79.5"	79.5"	79.5"	79.5"	79.5"
excluding mirrors Width - including mirrors	92.3"	92.3"	92.3"	92.3"	92.3"	92.3"	92.3"	92.3"	92.3"	92.3"	95.5"	92.3"	92.3"	92.3"	92.3"	92.3"	92.3"
Tire track, front	67.2"	67.2"	67.2"	67.8"	67.2"	67.8"	67.2"	67.8"	67.2"	67.8"	66.5"	66.5"	66.5"	66.5"	67.2"	67.2"	67.2"
Tire track, rear	68.2"	68.2"	68.2"	68.2"	68.2"	68.2"	68.2"	68.2"	68.2"	68.2"	60.7"	60.7"	60.7"	60.7"	65.2"	65.2"	65.2"
Front overhang BA	40.2"	40.2"	40.2"	40.2"	40.2"	40.2"	40.2"	40.2"	40.2"	40.2"	40.2"	40.2"	40.2"	40.2"	40.2"	40.2"	40.2"
Rear overhang																	
(rear axle to end of frame) Load height, unloaded (ground to cargo floor)	49.1"	49.1"	49.1"	49.1" 31.5"	49.1" 27.6"	49.1" 31.4"	63.8" 27.5" G	63.8"	79.6"	79.6"	49.1" TBD	49.1"	63.8" 28.1"	79.6"	49.1"	63.8"	79.6"
Load height, loaded	23.3"	23.3"	23.4" G	26.8"	23.4" G	26.8"	27.4" ①	26.8"	23.5"	26.8"	TBD	23.2"	23.2"	23.3"	25.1"	25.2"	25.4"
(ground to cargo floor)			23.3" 🛈		23.3" D												
Side-door opening height	59.8"	71.6"	59.8"	59.8"	71.6"	71.6"	71.6"	71.6"	71.6"	71.6"	59.8"	71.6"	71.6"	71.6"	71.6"	71.6"	71.6"
Side-door opening width - sliding	51.0"	49.6"	51.0"	51.0"	49.6"	49.6"	51.0"	51.0"	51.1"	51.0"	49.3"	51.0"	51.0"	51.0"	51.0"	51.0"	51.0"
Rear cargo door opening height	61.0"	72.7"	61.0"	61.0"	72.7"	72.7"	72.7"	72.7"	72.7"	72.7"	61.0"	72.7"	72.7"	72.7"	72.7"	72.7"	72.7"
Rear cargo door opening width	61.2"	61.2"	61.2"	61.2"	61.2"	61.2"	61.2"	61.2"	61.2"	61.2"	60.7"	61.2"	61.2"	61.2"	61.2"	61.2"	61.2"
Turning radius (curb-to-curb)	40.7'	40.7'	40.7'	43.3'	40.7'	43.3'	47.2'	50.2'	47.2'	50.2'	45.3'	45.3'	52.5'	52.5'	45.3'	52.5'	52.5'
Ground to first step-side	20.9"	20.8"	20.9"	24.8"	20.8"	24.7"	20.4"	24.2"	20.4"	24.1"	21.6"	21.6"	20.9"	20.8"	21.4"	20.7"	20.6"
INTERIOR									_								
Headroom (1st row)	47.3"	56.4"	47.3"	47.3"	56.4"	56.4"	56.4"	56.4"	56.4"	56.4"	47.3"	56.4"	56.4"	56.4"	56.4"	56.4"	56.4"
Shoulder room (1st row)	67.4"	67.4"	67.4"	67.4"	67.4"	67.4"	67.4"	67.4"	67.4"	67.4"	67.4"	67.4"	67.4"	67.4"	67.4"	67.4"	67.4"
Hip room (1st row)	63.7"	63.7"	63.7"	63.7"	63.7"	63.7"	63.7"	63.7"	63.7"	63.7"	63.7"	63.7"	63.7"	63.7"	63.7"	63.7"	63.7"
Legroom (1st row)	38.9"	38.9"	38.9"	38.9"	38.9"	38.9"	38.9"	38.9"	38.9"	38.9"	38.9"	38.9"	38.9"	38.9"	38.9"	38.9"	38.9"
Cargo length, front (at floor)	132.9"	132.9"	132.9"	132.9"	132.9"	132.9"	173.6"	173.6"	189.4"	189.4"	103.5"	132.9"	173.6"	189.4"	132.9"	173.6"	189.4"
Cargo length, front (at belt)	128.8"	128.8"	128.8"	128.8"	128.8"	128.8"	169.6"	169.6"	185.3"	185.3"	93.1"	128.8"	169.6"	185.3"	128.8"	169.6"	185.3"
Cargo width between wheelhouses	53.1"	53.1"	53.1"	53.1"	53.1"	53.1"	53.1"	53.1"	53.1"	53.1"	38.5"	38.5"	38.5"	38.5"	48.4"	48.4"	48.4"
Cargo height, maximum (with trim)	TBD	TBD	TBD	TBD	TBD	TBD	TBD	TBD	TBD	TBD	TBD	TBD	TBD	TBD	TBD	TBD	TBD
Cargo height, maximum (without trim)	67.7"	79.1"	67.7"	67.7"	79.1"	79.1"	79.1"	79.1"	79.1"	79.1"	64.1"	79.1"	79.1"	79.1"	79.1"	79.1"	79.1"
Maximum floor width	70.4"	70.4"	70.4"	70.4"	70.4"	73.9"	70.4"	70.4"	70.4"	70.4"	70.4"	70.4"	70.4"	70.4"	70.4"	70.4"	70.4"
Interior standing height	67.7"	79.1"	67.7"	67.7"	79.1"	79.1"	79.1"	79.1"	79.1"	79.1"	65.3"	79.1"	79.1"	79.1"	79.1"	79.1"	79.1"
CARGO CAPACITY																	
Cargo volume (behind last row of seats)	319.0 cu. ft	.374.3 cu. ft.	319.0 cu. ft.	319.0 cu. ft.	374.3 cu. ft.	374.3 cu. ft	. 488.1 cu. ft.	488.1 cu. ft	.532.6 cu. ft	.532.6 cu. ft	.222.5 cu. ft	.328.5 cu. ft.	430.1 cu. ft	.469.4 cu. ft.	.358.4 cu. ft	469.2 cu. ft	.512.1 cu.
Maximum roof load	660 lbs.	330 lbs.	660 lbs.	660 lbs.	330 lbs.	330 lbs.	300 lbs.	300 lbs.	300 lbs.	300 lbs.	660 lbs.	300 lbs.	300 lbs.	300 lbs.	300 lbs.	300 lbs.	300 lbs
Maximum available GCWR	13,550 lbs	13,550 lbs.	13,930 lbs.	13,930 lbs.	13,930 lbs.	13,930 lbs	. 13,930 lbs.	13,930 lbs	.13,930 lbs	.13,930 lbs	.15,250 lbs	.15,250 lbs.	15,250 lbs	.15,250 lbs.	.15,250 lbs	.15,250 lbs	.15,250 lb
MAXIMUM CAPABILIT	ΓIES																
Maximum payload	3,942 lbs.	3,865 lbs.	4,442 lbs. G 4,244 lbs. (4-cyl) 4,189 lbs. (6-cyl)	3,825 lbs.	4,365 lbs. G 4,167 lbs. (4-cyl) 4,112 lbs. (6-cyl)	3,748 lbs.	4,034 lbs. G 3,863 lbs. (4-cyl) 3,781 lbs. (6-cyl)	3,417 lbs.	3,726 lbs. (4-cyl) 3,671 lbs. (6-cyl)	3,318 lbs.	4,620 lbs. (4-cyl) 4,565 lbs. (6-cyl)	(4-cyl)	4,190 lbs. (4-cyl) 4,135 lbs. (6-cyl)	(4-cyl)	4,554 lbs. (4-cyl) 4,488 lbs. (6-cyl)	4,201 lbs. (4-cyl) 4,135 lbs. (6-cyl)	(4-cyl)
Maximum towing ²⁵	5,000 lbs.	5,000 lbs.	5,000 lbs.	5,000 lbs.	5,000 lbs.	5,000 lbs.	5,000 lbs.	5,000 lbs.	5,000 lbs.	5,000 lbs.	7,500 lbs.	7,500 lbs.	7,500 lbs.	7,500 lbs.	7,500 lbs.	7,500 lbs.	7,500 lbs
GVWR	8,550 lbs.	8,550 lbs.	9,050 lbs.	9,050 lbs.	9,050 lbs.	9,050 lbs.	9,050 lbs.	9,050 lbs	. 9,050 lbs.	9,050 lbs.	9,900 lbs.	9,900 lbs.	9,900 lbs.	9,900 lbs.	9,900 lbs.	9,900 lbs.	9,900 lbs
TWR (maximum loaded trailer weight ratings)	500 lbs.	500 lbs.	500 lbs.	500 lbs.	500 lbs.	500 lbs.	500 lbs.	500 lbs.	500 lbs.	500 lbs.	749.6 lbs.	750 lbs.	750 lbs.	750 lbs.	750 lbs.	750 lbs.	750 lbs
	1							1		1	1						1

SPRINTER CARGO



Maximum available 15,250 lbs. 15,250 l							3500XD								500	
The content			1	44"	Dual Rea		'O"	170'	FYT			1	14			170" FX1
Part	Engine		Diesel	Diesel		Diesel	Diesel	Diesel	Diesel	Diesel	Diesel	Diesel	Diesel	Diesel	Diesel	Diesel
Property of the Part of the		Standard	Standard										Standard			
No. Property series Prop		2–3	2-3	2–3	2–3	2–3	2–3	2–3	2–3	2–3	2–3	2–3	2–3	2–3	2–3	2–3
Company Comp		One	One	One	One	One	One	One	One	One	One	One	One	One	One	One
March 1979 1903 1903 1912 1912 1907 1909 1908 1904 1901 1901 1907 1907 1908		233.5"	233.5"	233.5"	233.5"	274.3"	274.3"	290.0"	290.0"	233.5"	274.3"	290.0"	233.5"	233.5"	274.3"	290.0"
searchaineanneaman		97.9"	100.1"	109.1"	111.2"	108.7"	110.9"	108.4"	110.6"	109.1"	109.1"	108.7"	97.8"	108.9"	108.5"	108.2"
Wilson		79.5"	79.5"	79.5"	79.5"	79.5"	79.5"	79.5"	79.5"	79.5"	79.5"	79.5"	79.5"	79.5"	79.5"	79.5"
The treats, heart 66.5° 66.6° 66.5° 66.8° 66.5° 66.8° 66.5° 66.8° 66.5° 66.8° 66.5° 67.2° 67.2° 67.2° 60.0° 66.0° 66.0° 60	Width -	95.5"	95.5"	95.5"	95.5"	95.5"	95.5"	95.5"	95.5"	95.5"	95.5"	95.5"	95.5"	95.5"	95.5"	95.5"
From examining BA 40.2° 40		66.5"	66.8"	66.5"	66.8"	66.5"	66.8"	66.5"	66.8"	66.5"	67.2"	67.2"	66.0"	66.0"	66.0"	66.0"
Procession Pro	Tire track, rear	60.7"	60.7"	60.7"	60.7"	60.7"	60.7"	60.7"	60.7"	60.7"	65.2"	65.2"	60.7"	60.7"	60.7"	60.7"
The proposal and the order of t	Front overhang BA	40.2"	40.2"	40.2"	40.2"	40.2"	40.2"	40.2"	40.2"	40.2"	40.2"	40.2"	40.2"	40.2"	40.2"	40.2"
Land bangkin, unleased grown for eargy fields of the control of th	(rear axle to end of	49.1"	49.1"	49.1"	49.1"	63.8"	63.8"	79.6"	79.6"	49.1"	63.8"	79.6"	49.1"	49.1"	63.8"	79.6"
The state of the s	Load height, unloaded	29.3"	30.7"	29.2"	TBD	28.9"	30.3"	28.5"	29.8"	TBD	29.2"	28.9"	29.1"	TBD	28.7"	28.3"
Street on the relative brown of the relative	Load height, loaded															
Beach control and part Select Sel	Side-door opening	59.8"	59.8"	71.6"	71.6"	71.6"	71.6"	71.6"	71.6"	TBD	71.6"	71.6"	59.8"	71.6"	71.6"	71.6"
Rear carpus (abort color) 61.0° 61.0° 72.7°	Side-door opening	51.0"	51.0"	49.6"	51.0"	51.0"	51.0"	51.0"	51.0"	51.0"	51.0"	51.0"	51.0"	51.0"	51.0"	51.0"
Rear carpy debark opening width 61.2" 61	Rear cargo door	61.0"	61.0"	72.7"	72.7"	72.7"	72.7"	72.7"	72.7"	72.7"	72.7"	72.7"	61.0"	72.7"	72.7"	72.7"
Good-be-Courtly 49.3 49.3 49.3 49.3 49.3 49.3 59.5 59.2 59.2 49.3 59.2 59.2 49.3 59.2 59.2 49.3 59.2 59.	Rear cargo door	61.2"	61.2"	61.2"	61.2"	61.2"	61.2"	61.2"	61.2"	61.2"	61.2"	61.2"	61.2"	61.2"	61.2"	61.2"
## NETHOR ## NEAD-PLANE 21.0		45.3'	43.3'	45.3'	43.3'	52.5'	50.2'	52.5'	50.2'	45.3'	52.5'	52.5'	45.3'	45.3'	52.5'	52.5'
Headersom (1st revo) 47.3 47.3 56.4		21.7"	24.8"	21.6"	TBD	20.9"	24.3"	20.8"	24.3"	TBD	20.8"	20.7"	21.8"	TBD	21.2"	21.1"
Shoulder room (1st row) 67.4"	INTERIOR															
High room (1st row) 63.7"	Headroom (1st row)	47.3"	47.3"	56.4"	56.4"	56.4"	56.4"	56.4"	56.4"	47.3"	56.4"	56.4"	47.3"	56.4"	56.4"	56.4"
Legroem (1st row) 38.9"	Shoulder room (1st row)	67.4"	67.4"	67.4"	67.4"	67.4"	67.4"	67.4"	67.4"	67.4"	67.4"	67.4"	67.4"	67.4"	67.4"	67.4"
Cargo length, front lot floor) 132.9" 132.9" 132.9" 132.9" 132.9" 173.6" 189.4" 139.4" 132.9" 173.6" 189.4" 132.9" 173.6" 189.4" 132.9" 173.6" 189.4" 132.9" 173.6" 189.4" 189.4" 132.9" 173.6" 189.4" 189.4" 132.9" 173.6" 189.4" 189.4" 189.5	Hip room (1st row)	63.7"	63.7"	63.7"	63.7"	63.7"	63.7"	63.7"	63.7"	63.7"	63.7"	63.7"	63.7"	63.7"	63.7"	63.7"
front (af floor) 128.8° 128.8° 128.8° 128.8° 128.8° 128.8° 128.8° 138.5° 38.5	Legroom (1st row)	38.9"	38.9"	38.9"	38.9"	38.9"	38.9"	38.9"	38.9"	38.9"	38.9"	38.9"	38.9"	38.9"	38.9"	38.9"
Front (abely 126.8 126.2 126.8 126.2 126.8 126.2 126.8 126.2 126.8 126.2 126.8 126.2 126.2 126.8 126.2		132.9"	132.9"	132.9"	132.9"	173.6"	173.6"	189.4"	189.4"	132.9"	173.6"	189.4"	132.9"	132.9"	173.6"	189.4"
wheelshouses 36.3 36.3 36.3 36.3 36.3 36.3 36.3 36.		128.8"	128.8"	128.8"	128.8"	169.6"	169.6"	185.3"	185.3"	128.8"	169.6"	185.3"	128.8"	129.3"	169.6"	185.3"
The color The	Cargo width between	38.5"	38.5"	38.5"	38.5"	38.5"	38.5"	38.5"	38.5"	38.5"	48.4"	48.4"	38.5"	38.5"	38.5"	38.5"
Cargo height, maximum (67.7° 67.7° 79.1° 7	Cargo height, maximum	TBD	TBD	TBD	TBD	TBD	TBD	TBD	TBD	TBD	TBD	TBD	TBD	TBD	TBD	TBD
The First Standing height 67.7" 67.7" 79.1"	Cargo height, maximum	67.7"	67.7"	79.1"	79.1"	79.1"	79.1"	79.1"	79.1"	79.1"	79.1"	79.1"	67.7"	67.7"	79.1"	79.1"
CARGO CAPACITY Cargo volume (behind last row of seats) 281.1 cu. ft. 281.1 cu. ft. 328.5 cu. ft. 430.1 cu. ft. 430.1 cu. ft. 469.4 cu. ft. 469.4 cu. ft. 469.2 cu. ft. 512.1 cu. ft. 281.1 cu. ft. 281.1 cu. ft. 430.1 cu. ft. 469.4 cu. ft. 469.4 cu. ft. 328.5 cu. ft. 469.2 cu. ft. 512.1 cu. ft. 281.1 cu. ft. 281.1 cu. ft. 430.1 cu. ft. 469.4 cu. ft. 469.4 cu. ft. 328.5 cu. ft. 469.2 cu. ft. 512.1 cu. ft. 281.1 cu. ft. 281.1 cu. ft. 430.1 cu. ft. 469.4 cu. ft. 469.4 cu. ft. 328.5 cu. ft. 469.2 cu. ft. 512.1 cu. ft. 281.1 cu. ft. 281.1 cu. ft. 430.1 cu. ft. 469.4 cu. ft. 469.4 cu. ft. 512.1 cu. ft. 512.1 cu. ft. 281.1 cu. ft. 430.1 cu. ft. 469.4 cu. ft. 469.4 cu. ft. 512.1 cu. ft. 512.1 cu. ft. 512.1 cu. ft. 512.1 cu. ft. 430.1 cu. ft. 469.4 cu. ft. 469.4 cu. ft. 512.1 cu. ft. 512.1 cu. ft. 512.1 cu. ft. 512.1 cu. ft. 430.1 cu. ft. 469.4 cu. ft. 469.4 cu. ft. 469.4 cu. ft. 469.2 cu. ft. 512.1 cu. ft. 512.1 cu. ft. 512.1 cu. ft. 430.1 cu. ft. 469.4 cu. ft. 469.4 cu. ft. 469.4 cu. ft. 469.2 cu. ft. 512.1 cu. ft. 512.1 cu. ft. 512.1 cu. ft. 430.1 cu. ft. 469.4 cu. ft. 469.4 cu. ft. 469.4 cu. ft. 469.2 cu. ft. 512.1 cu. ft. 512.1 cu. ft. 512.1 cu. ft. 430.1 cu. ft. 469.4 cu. ft. 469.4 cu. ft. 469.4 cu. ft. 469.2 cu. ft. 512.1 cu. ft. 512.1 cu. ft. 512.1 cu. ft. 430.1 cu. ft. 469.4 cu. ft. 469.4 cu. ft. 512.1 cu. ft. 469.2 cu. ft. 512.1 cu. ft. 512.1 cu. ft. 512.1 cu. ft. 430.1 cu. ft. 469.4 cu. ft. 512.1 cu. ft. 469.4 cu. ft. 512.1 cu. ft. 5	Maximum floor width	70.4"	70.4"	70.4"	70.4"	70.4"	70.4"	70.4"	70.4"	70.4"	70.4"	70.4"	70.4"	70.4"	70.4"	70.4"
Cargo volume (behind last row of seats) 281.1 cu. ft. 281.1 cu. ft. 328.5 cu. ft. 328.5 cu. ft. 430.1 cu. ft. 430.1 cu. ft. 469.4 cu. ft. 469.4 cu. ft. 469.4 cu. ft. 469.2 cu. ft. 512.1 cu. ft. 281.1 cu. ft. 281.1 cu. ft. 430.1 cu. ft. 469.4 cu. ft. 469.4 cu. ft. 469.4 cu. ft. 469.4 cu. ft. 469.4 cu. ft. 469.2 cu. ft. 512.1 cu. ft. 281.1 cu. ft. 281.1 cu. ft. 430.1 cu. ft. 469.4 cu. ft. 469	Interior standing height	67.7"	67.7"	79.1"	79.1"	79.1"	79.1"	79.1"	79.1"	79.1"	79.1"	79.1"	67.7"	79.1"	79.1"	79.1"
(behind last row of seats) 281.1 cu. ft. 281.1 cu. ft. 328.5 cu. ft. 430.1 cu. ft. 469.4 cu. ft. 469.4 cu. ft. 469.4 cu. ft. 469.2 cu. ft. 512.1 cu. ft. 281.1 cu. ft. 281.1 cu. ft. 430.1 cu. ft. 469.4 cu. ft. 469.4 cu. ft. 469.4 cu. ft. 469.2 cu. ft. 512.1 cu. ft. 281.1 cu. ft. 281.1 cu. ft. 430.1 cu. ft. 469.4 cu. ft. 46	CARGO CAPACITY															
Maximum available GCWR 15,250 lbs.	(behind last row of	281.1 cu. ft.	281.1 cu. ft.	328.5 cu. ft.	328.5 cu. ft.	430.1 cu. ft.	430.1 cu. ft.	469.4 cu. ft.	469.4 cu. ft.	328.5 cu. ft.	469.2 cu. ft.	512.1 cu. ft.	281.1 cu. ft.	281.1 cu. ft.	430.1 cu. ft.	469.4 cu. f
MAXIMUM CAPABILITIES Solid		660 lbs.	660 lbs.	300 lbs. (4-cyl) 330 lbs. (6-cyl)	330 lbs.	300 lbs.	300 lbs.	300 lbs.	300 lbs.	330 lbs.	300 lbs.	300 lbs.	660 lbs.	300 lbs.	300 lbs.	300 lbs.
State Stat		15,250 lbs.	15,250 lbs.	15,250 lbs.	15,250 lbs.	15,250 lbs.	15,250 lbs.	15,250 lbs.	15,250 lbs.	15,250 lbs.	15,250 lbs.	15,250 lbs.	15,250 lbs.	15,250 lbs.	15,250 lbs.	15,250 lbs
State Stat	MAXIMUM CAPABILIT	IES														
Maximum towing ²⁰ 7,500 lbs. 7,5		5,761 lbs. (4-cyl) 5,706 lbs.	5,419 lbs.	5,706 lbs.	5,320 lbs.	(4-cyl) 5,276 lbs.	4,978 lbs.	(4-cyl) 5,188 lbs.	4,901 lbs.	(4-cyl) 5,640 lbs.	(4-cyl) 5,276 lbs.	(4-cyl) 5,188 lbs.	(4-cyl) 6,768 lbs.	(4-cyl) 6,647 lbs.	(4-cyl) 6.338 lbs.	6,823 lbs (4-cyl) 6,261 lbs (6-cyl)
TWD (maximum loaded	Maximum towing ²⁵	7,500 lbs.	7,500 lbs.	7,500 lbs.	7,500 lbs.	7,500 lbs.	7,500 lbs.	5,000 lbs.	5,000 lbs.	7,500 lbs.	7,500 lbs.	5,000 lbs.	7,500 lbs.	7,500 lbs.	7,500 lbs.	7,500 lbs
TWR (maximum loaded 750 lbg 75	GVWR	11,030 lbs.	11,030 lbs.	11,030 lbs.	11,030 lbs.	11,030 lbs.	11,030 lbs.	11,030 lbs.	11,030 lbs.	11,030 lbs.	11,030 lbs.	11,030 lbs.	12,125 lbs.	12,125 lbs.	12,125 lbs.	12,125 lbs
trailer weight ratings) 750 lbs. 750 lb		750 lbs.	750 lbs.	750 lbs.	750 lbs.	750 lbs.	750 lbs.	750 lbs.	750 lbs.	750 lbs.	750 lbs.	750 lbs.	750 lbs.	750 lbs.	750 lbs.	750 lbs.





52.5'

52.5'

			2	500					3500		
Tires			Si	ngle				Dual Rear Wheel		Super	Single
Wheelbase			144"		17	0"	14	4"	170"	144"	170"
Engine	Gas/Diesel	Diesel	Gas/Diesel	Diesel	Gas/Diesel	Diesel	Diesel	Diesel	Diesel	Diesel	Diesel
Drivetrain	4x2	4x4	4x2	4x4	4x2	4x4	4x2	4x2	4x2	4x2	4x2
Roof height	Standard Roof	Standard Roof	High Roof	High Roof	High Roof	High Roof	Standard Roof	High Roof	High Roof	High Roof	High Roof
Passenger capacity	5	5	5	5	5	5	5	5	5	5	5
Rows of seats	Two	Two	Two	Two	Two	Two	Two	Two	Two	Two	Two
EXTERIOR											
Length	233.5"	233.5"	233.5"	233.5"	274.3"	274.3"	233.5"	233.5"	274.3"	233.5"	274.3"
Height	96.3"	100.1"	107.5"	111.3"	107.3"	111.3"	96.4"	109.1"	108.7"	109.4"	109.1"
Width - excluding mirrors	79.5"	79.5"	79.5"	79.5"	79.5"	79.5"	79.5"	79.5"	79.5"	79.5"	79.5"
Width - including mirrors	92.3"	92.3"	92.3"	92.3"	92.3"	92.3"	95.5"	92.3"	92.3"	92.3"	92.3"
Tire track, front	67.2"	67.8"	67.2"	67.8"	67.2"	67.8"	66.5"	66.5"	66.5"	67.2"	67.2"
Tire track, rear	68.2"	68.2"	68.2"	68.2"	68.2"	68.2"	60.7"	60.7"	60.7"	65.2"	65.2"
Front overhang BA	40.2"	40.2"	40.2"	40.2"	40.2"	40.2"	40.2"	40.2"	40.2"	40.2"	40.2"
Rear overhang	40.41	40.41	40.4"	40.4"	00.01	00.01	40.4"	40.41	00.0"	40.4"	00.01

width - including mirrors	92.3	92.3	92.3	92.3	92.3	92.3	95.5	92.3	92.3	92.3	92.3
Tire track, front	67.2"	67.8"	67.2"	67.8"	67.2"	67.8"	66.5"	66.5"	66.5"	67.2"	67.2"
Tire track, rear	68.2"	68.2"	68.2"	68.2"	68.2"	68.2"	60.7"	60.7"	60.7"	65.2"	65.2"
Front overhang BA	40.2"	40.2"	40.2"	40.2"	40.2"	40.2"	40.2"	40.2"	40.2"	40.2"	40.2"
Rear overhang (rear axle to end of frame)	49.1"	49.1"	49.1"	49.1"	63.8"	63.8"	49.1"	49.1"	63.8"	49.1"	63.8"
Load height, unloaded	27.5" G	31.5"	27.4" G	31.4"	27.3" G	31.1"	TBD	28.5"	28.1"	28.5"	28.1"
(ground to cargo floor)	27.7" 🖸	31.3	27.6" 🖸	31.4	27.4" 🖸	31.1	IBD	20.5	20.1	20.5	20.1
Load height, loaded (ground to cargo floor)	23.3"	26.8"	23.3"	26.8"	23.4"	26.8"	TBD	23.2"	23.2"	23.2"	23.2"
Side-door opening height	59.8"	59.8"	71.6"	71.6"	71.6"	71.6"	59.8"	71.6"	71.6"	71.6"	71.6"
Side-door opening width – sliding	49.3"	49.3"	51.0"	51.0"	51.0"	51.0"	49.3"	51.0"	51.0"	51.0"	51.0"
Rear cargo door opening height	61.0"	61.0"	72.7"	72.7"	72.7"	72.7"	61.0"	72.7"	72.7"	72.7"	72.7"
Rear cargo door opening width	60.7"	60.7"	61.2"	61.2"	61.2"	61.2"	60.7"	61.2"	61.2"	61.2"	61.2"

47.2'

50.2'

40.7'

Turning radius (curb-to-curb)

40.7'

INTERIOR											
Headroom (1st row)	47.3"	47.3"	56.4"	56.4"	56.4"	56.4"	47.3"	56.4"	56.4"	56.4"	56.4"
Shoulder room (1st row)	67.4"	67.4"	67.4"	67.4"	67.4"	67.4"	67.4"	67.4"	67.4"	67.4"	67.4"
Hip room (1st row)	63.7"	63.7"	63.7"	63.7"	63.7"	63.7"	63.7"	63.7"	63.7"	63.7"	63.7"
Legroom (1st row)	38.9"	38.9"	38.9"	38.9"	38.9"	38.9"	38.9"	38.9"	38.9"	38.9"	38.9"
Cargo length, front (at floor)	103.5"	103.5"	103.5"	103.5"	144.3"	144.3"	103.5"	103.5"	144.3"	103.5"	144.3"
Cargo length, front (at belt)	93.1"	93.1"	93.1"	93.1"	133.9"	133.9"	93.1"	93.1"	133.9"	93.1"	133.9"
Cargo width between wheelhouses	53.1"	53.1"	53.1"	53.1"	53.1"	53.1"	38.5"	38.5"	38.5"	48.4"	48.4"
Cargo height, maximum (with trim)	64.1"	64.1"	75.5"	75.5"	75.5"	75.5"	64.1"	75.5"	75.5"	75.5"	75.5"
Maximum floor width	70.4"	70.4"	70.4"	70.4"	70.4"	70.4"	70.4"	70.4"	70.4"	70.4"	70.4"
Interior standing height	65.3"	65.3"	76.7"	76.7"	76.7"	76.7"	65.3"	76.7"	76.7"	76.7"	76.7"

CARGO CAPACITY

Cargo volume (behind last row of seats)	222.5 cu. ft.	222.5 cu. ft.	261.3 cu. ft.	261.3 cu. ft.	370.8 cu. ft.	370.8 cu. ft.	222.5 cu. ft.	261.3 cu. ft.	370.8 cu. ft.	261.3 cu. ft.	370.8 cu. ft.
Maximum roof load	660 lbs.	660 lbs.	330 lbs.	330 lbs.	330 lbs.	330 lbs.	660 lbs.	330 lbs.	330 lbs.	330 lbs.	330 lbs.
Maximum available GCWR	13,930 lbs.	15,250 lbs.	15,250 lbs.	15,250 lbs.	15,250 lbs.	15,250 lbs.					

MAXIMUM CAPABILITIES

	4,045 lbs. G		3,946 lbs. G		3,594 lbs. G						
Maximum payload	3,847 lbs. (4-cyl) 3,770 lbs. (6-cyl)		3,770 lbs. (4-cyl) 3,693 lbs. (6-cyl)	3,351 lbs.	3,406 lbs. (4-cyl) 3,329 lbs. (6-cyl)	2,998 lbs.				4,167 lbs. (4-cyl) 4,112 lbs. (6-cyl)	
Maximum towing ²⁵	5,000 lbs.	5,000 lbs.	5,000 lbs.	5,000 lbs.	5,000 lbs.	5,000 lbs.	7,500 lbs.	7,500 lbs.	7,500 lbs.	7,500 lbs.	7,500 lbs.
GVWR	9,050 lbs.	9,050 lbs.	9,050 lbs.	9,050 lbs.	9,050 lbs.	9,050 lbs.	9,900 lbs.	9,900 lbs.	9,900 lbs.	9,900 lbs.	9,900 lbs.
TWR (maximum loaded trailer weight ratings)	500 lbs.	500 lbs.	500 lbs.	500 lbs.	500 lbs.	500 lbs.	750 lbs.	750 lbs.	750 lbs.	750 lbs.	750 lbs.






				35	00XD					4500		
Tires			Dual Rea	ar Wheel			Super	Single	Dual Rear Wheel			
Wheelbase		14	4"		17	0"	144"	170"	14	170"		
Engine	Diesel	Diesel	Diesel	Diesel	Diesel	Diesel	Diesel	Diesel	Diesel	Diesel	Diesel	
Drivetrain	4x2	4x4	4x2	4x4	4x2	4x4	4x2	4x2	4x2	4x2	4x2	
Roof height	Standard Roof	Standard Roof	High Roof	High Roof	High Roof	High Roof	High Roof	High Roof	Standard Roof	High Roof	High Roo	
Passenger capacity	5	5	5	5	5	5	5	5	5	5	5	
Rows of seats	Two	Two	Two	Two	Two	Two	Two	Two	Two	Two	Two	
EXTERIOR Length	233.5"	233.5"	233.5"	233.5"	274.3"	274.3"	233.5"	274.3"	233.5"	233.5"	274.3"	
Height	97.9"	100.1"	109.1"	111.2"	108.7"	110.9"	109.4"	109.1"	97.8"	108.9"	108.5"	
Width - excluding mirrors	79.5"	79.5"	79.5"	79.5"	79.5"	79.5"	79.5"	79.5"	79.5"	79.5"	79.5"	
Width - including mirrors	95.5"	95.5"	95.5"	95.5"	95.5"	95.5"	95.5"	95.5"	95.5"	95.5"	95.5"	
Tire track, front	66.5"	66.5"	66.5"	66.8"	66.5"	66.8"	67.2"	67.2"	66.0"	66.0"	66.0"	
Tire track, rear	60.7"	60.7"	60.7"	60.7"	60.7"	60.7"	65.2"	65.2"	60.7"	60.7"	60.7"	
F P.4	40.01	40.0"	40.0"	40.01	40.0"	40.00	40.0"	40.01	40.0"	40.0"	40.0	

Tieight	37.3	100.1	100.1	111.2	100.7	110.5	103.4	100.1] 37.0	100.5	100.5
Width - excluding mirrors	79.5"	79.5"	79.5"	79.5"	79.5"	79.5"	79.5"	79.5"	79.5"	79.5"	79.5"
Width - including mirrors	95.5"	95.5"	95.5"	95.5"	95.5"	95.5"	95.5"	95.5"	95.5"	95.5"	95.5"
Tire track, front	66.5"	66.5"	66.5"	66.8"	66.5"	66.8"	67.2"	67.2"	66.0"	66.0"	66.0"
Tire track, rear	60.7"	60.7"	60.7"	60.7"	60.7"	60.7"	65.2"	65.2"	60.7"	60.7"	60.7"
Front overhang BA	40.2"	40.2"	40.2"	40.2"	40.2"	40.2"	40.2"	40.2"	40.2"	40.2"	40.2"
Rear overhang (rear axle to end of frame)	49.1"	49.1"	49.1"	49.1"	63.8"	63.8"	49.1"	63.8"	49.1"	49.1"	63.8"
Load height, unloaded (ground to cargo floor)	29.3"	30.7"	29.2"	30.6"	28.9"	30.3"	29.2"	28.9"	29.1"	29.0"	28.7"
Load height, loaded (ground to cargo floor)	24.5"	24.9"	24.5"	24.9"	24.6"	24.8"	24.5"	24.6"	24.5"	24.5"	24.6"
Side-door opening height	59.8"	59.8"	71.6"	71.6"	71.6"	71.6"	71.6"	71.6"	59.8"	71.6"	71.6"
Side-door opening width - sliding	49.3"	49.3"	51.0"	51.0"	51.0"	51.0"	51.0"	51.0"	49.3"	51.0"	51.0"
Rear cargo door opening height	61.0"	61.0"	72.7"	72.7"	72.7"	72.7"	72.7"	72.7"	61.0"	72.7"	72.7"
Rear cargo door opening width	60.7"	60.7"	61.2"	61.2"	61.2"	61.2"	61.2"	61.2"	60.7"	61.2"	61.2"
Turning radius (curb-to-curb)	45.3'	43.3'	45.3'	43.3'	52.5'	50.2'	45.3'	52.5'	45.3'	45.3'	52.5'
Ground to first step-side	21.7"	24.8"	21.6"	20.9"	21.6"	20.8"	20.8"	20.8"	21.8"	20.8"	20.8"

47.3"	47.3"	56.4"	56.4"	56.4"	56.4"	56.4"	56.4"	47.3"	56.4"	56.4"
67.4"	67.4"	67.4"	67.4"	67.4"	67.4"	67.4"	67.4"	67.4"	67.4"	67.4"
63.7"	63.7"	63.7"	63.7"	63.7"	63.7"	63.7"	63.7"	63.7"	63.7"	63.7"
38.9"	38.9"	38.9"	38.9"	38.9"	38.9"	38.9"	38.9"	38.9"	38.9"	38.9"
103.5"	103.5"	103.5"	103.5"	144.3"	144.3"	103.5"	144.3"	103.5"	103.5"	144.3"
93.1"	93.1"	93.1"	93.1"	133.9"	133.9"	93.1"	133.9"	93.1"	93.1"	133.9"
38.5"	38.5"	38.5"	38.5"	38.5"	38.5"	48.4"	48.4"	38.5"	38.5"	38.5"
64.1"	64.1"	75.5"	75.5"	75.5"	75.5"	75.5"	75.5"	64.1"	75.5"	75.5"
70.4"	70.4"	70.4"	70.4"	70.4"	70.4"	70.4"	70.4"	70.4"	70.4"	70.4"
65.3"	65.3"	76.7"	76.7"	76.7"	76.7"	76.7"	76.7"	65.3"	76.7"	76.7"
	67.4" 63.7" 38.9" 103.5" 93.1" 38.5" 64.1" 70.4"	67.4" 67.4" 63.7" 63.7" 38.9" 38.9" 103.5" 103.5" 93.1" 93.1" 38.5" 38.5" 64.1" 64.1" 70.4" 70.4"	67.4" 67.4" 67.4" 63.7" 63.7" 63.7" 38.9" 38.9" 38.9" 103.5" 103.5" 103.5" 93.1" 93.1" 93.1" 38.5" 38.5" 38.5" 64.1" 64.1" 75.5" 70.4" 70.4" 70.4"	67.4" 67.4" 67.4" 67.4" 63.7" 63.7" 63.7" 63.7" 38.9" 38.9" 38.9" 38.9" 103.5" 103.5" 103.5" 103.5" 93.1" 93.1" 93.1" 93.1" 38.5" 38.5" 38.5" 38.5" 64.1" 64.1" 75.5" 75.5" 70.4" 70.4" 70.4" 70.4"	67.4" 67.4" 67.4" 67.4" 67.4" 63.7" 63.7" 63.7" 63.7" 63.7" 38.9" 38.9" 38.9" 38.9" 103.5" 103.5" 103.5" 144.3" 93.1" 93.1" 93.1" 133.9" 38.5" 38.5" 38.5" 38.5" 64.1" 64.1" 75.5" 75.5" 75.5" 70.4" 70.4" 70.4" 70.4" 70.4"	67.4" 67.4" 67.4" 67.4" 67.4" 67.4" 67.4" 67.4" 67.4" 63.7" 144.3" 144.3" 144.3"	67.4" 63.7" 63.9" 38.9" 38.9" <td< td=""><td>67.4" 63.7" 63.7" 63.7" 63.7" 63.7" 63.7" 63.7" 63.7" 63.7" 63.7" 63.7" 63.7" 63.7" 63.7" 63.7" 63.7" 38.9" <td< td=""><td>67.4" 63.7" <td< td=""><td>67.4" 63.7" <td< td=""></td<></td></td<></td></td<></td></td<>	67.4" 63.7" 63.7" 63.7" 63.7" 63.7" 63.7" 63.7" 63.7" 63.7" 63.7" 63.7" 63.7" 63.7" 63.7" 63.7" 63.7" 38.9" <td< td=""><td>67.4" 63.7" <td< td=""><td>67.4" 63.7" <td< td=""></td<></td></td<></td></td<>	67.4" 63.7" 63.7" <td< td=""><td>67.4" 63.7" <td< td=""></td<></td></td<>	67.4" 63.7" 63.7" <td< td=""></td<>

CARGO CAPACITY											
Cargo volume (behind last row of seats)	222.5 cu. ft.	222.5 cu. ft.	261.3 cu. ft.	261.3 cu. ft.	370.8 cu. ft.	370.8 cu. ft.	261.3 cu. ft.	370.8 cu. ft.	222.5 cu. ft.	261.3 cu. ft.	370.8 cu. ft.
Maximum roof load	660 lbs.	660 lbs.	330 lbs.	330 lbs.	330 lbs.	330 lbs.	330 lbs.	330 lbs.	660 lbs.	330 lbs.	330 lbs.
Maximum available GCWR	15,250 lbs.										

MAXIMUM CAPABILITIES											
Maximum payload	5,375 lbs. (4-cyl) 5,320 lbs. (6-cyl)	5,022 lbs.	5,298 lbs. (4-cyl) 5,243 lbs. (6-cyl)	4,945 lbs.	4,912 lbs. (4-cyl) 4,857 lbs. (6-cyl)	4,559 lbs.	5,309 lbs. (4-cyl) 5,254 lbs. (6-cyl)	4,923 lbs. (4-cyl) 4,868 lbs. (6-cyl)	6,437 lbs. (4-cyl) 6,382 lbs. (6-cyl)	6,360 lbs. (4-cyl) 6,305 lbs. (6-cyl)	5,975 lbs. (4-cyl) 5,919 lbs. (6-cyl)
Maximum towing ²⁵	7,500 lbs.	7,500 lbs.	7,500 lbs.	7,500 lbs.	7,500 lbs.	7,500 lbs.	7,500 lbs.	7,500 lbs	7,500 lbs.	7,500 lbs.	7,500 lbs.
GVWR	11,030 lbs.	11,030 lbs.	11,030 lbs.	11,030 lbs.	11,030 lbs.	11,030 lbs.	11,030 lbs	11,030 lbs.	12,125 lbs.	12,125 lbs.	12,125 lbs.
TWR (maximum loaded trailer weight ratings)	750 lbs.	750 lbs.	750 lbs.	750 lbs.	750 lbs.	750 lbs.	750 lbs.	750 lbs.	750 lbs.	750 lbs.	750 lbs.





ADDITIONAL STANDARD FEATURES								
(PASSENGER)	ြွ	2	3		8	ြွ		
MECHANICAL	1500	2500	3		1500	2500		1500
Additional bar for driveshaft & exhaust extension	X	x	\ <u> </u>	 Front axle reinforced (standard on 2500 170" WB models only) 		x	Suspension for comfort & load protection	x
Axle ratio 3.923* Axle ratio 4.180 (standard on 0500 real models only)	X	X		Rear spring vibration absorbers Stabilization Level I	X	X		X
Axle ratio 4.182 (standard on 2500 gas models only)	17	1^	/ I.	Stabilization Level I	\		1	
Aisle-side armrest	Tv	Тх	71.	Storago not driver seat backrost	X	X	There was been been been been been been been bee	
	^		_	Storage net, driver seat backrest Storage net, passenger seat backrest		^		
 Four-seater bench in passenger compartment, 3rd row** Four-seater bench in passenger compartment, 	+^	1	1.	Three-seater bench in passenger compartment,	X	i –	· · · · · · · · · · · · · · · · · · ·	-
4th row***	\perp	X	4	1st row (narrow); includes ISOFIX	X	X	Wall-side armrest	X
Luxury interior trim with USB sockets	X	x	\ '	 Three-seater bench in passenger compartment, 2nd row (narrow) 		x	Window pillar trim	x
INTERIOR								
12V power outlet, rear compartment				Front-to-rear outlet in instrument panel	X			X
Air conditioning rear, roof-mounted				Fuel-fired heater booster (17,000 BTU)*	- V	X		X
Assist handle, B-pillar Assist handle, B-pillar	X			Heat insulation, front compartment	X	X		
Audio systems speakers – 5 front, 8 rear	ΛX			Heat insulation, rear compartment	X	ΙX	Warm/cool air duct to rear compartment Weight-optimized plastic floor	X
Coat hooks in passenger compartment Cupholders, front	₩			Hinged lid for storage compartment Illuminated front exits	^	Ιâ		
FMVSS 217 emergency exit				Rear cabin heater & vents	₩	Ιŷ	Willdow piliar triff	1/1
		17		Tiodi Gabiii Tiodioi di Forito			_	
EXTERIOR	TV	I	, I	I link on af	Lv	1 34	TIRES & WHEELS	l v l
2nd row, fixed window, passenger side 3rd broke light	⊢X X			High roof			6.5 J x 16 steel wheels Spars wheel	X
3rd brake light Plack tinting (90%) for year windows	X		-	Laminated glass rear	X	ļХ		X
Black tinting (90%) for rear windows Fixed window, center left***	X	_	-	Rear doors, 180° opening	X		Spare wheel bracket below frame Tirgo LT 245/75 B16	X
Fixed window, center left*** Fixed window, center left*** Fixed window, center left*** Fixed window, center left***	+			Rear mudflaps	X		• Tires LT 245/75 R16	X
Fixed window, center right***	+,	X		• Roof trim	X		Wheelhouse covering	X
Fixed window, rear left	X		_	Tow hook rear	X	X		
Fixed window, rear right	X	X	(• Windows in rear doors	X	X		
SAFETY & SECURITY			_			_		
 Longitudinal member reinforcement 	X	x	<u>ر</u> ا،	 360° camera³ (rearview mirror display) 	X	x		
	7		7				_	
OPTIONAL FEATURES (PASSENGER)	1500	2500	3		1500	2500		1500
MEQUANICAL	20	150	3		2	120		0.0
MECHANICAL	+	+	-	O. 4-#		_		
 Additional battery for retrofit consumers, co-driver seat base** 	X	lχ	ď	Cutoff relay for additional battery	X	X		X
	+	╄	4	Deactivation lamp monitoring failure	X	X		X
Additional battery for retrofit consumers, engine	X	lχ	ď	• Electric parking brake	X	X	Top speed limitation, 75 mph	X
compartment**		_	4	• Engine oil level display at cold start*	_	X	-	
Additional DIN-slots	X			Fuel gauge, optimized for aux. fuel tap	+	X	-	
Axle ratio 4.182 (standard on 1500 & 2500 gas models)] X	(] •	Misfueling prevention for diesel		X	J	
SEATING							_	
Artico Man-made Leather Black	X			Heated driver seat	X	X		
Artico Man-made Leather Black Fabric, Caluma Black	X			Heated driver seat Heated front passenger seat	X	X	-	
Fabric, Caluma Black	X				X	X		
Fabric, Caluma Black INTERIOR		X	(•	Heated front passenger seat				X
Fabric, Caluma Black INTERIOR 115V socket	X	x		Heated front passenger seat Electrically folding exterior mirrors	X	X	Overhead storage slot, front center	X
Fabric, Caluma Black INTERIOR 115V socket Acoustic Package	X	X X	(·	Heated front passenger seat Electrically folding exterior mirrors Electrically heated windshield		X	Overhead storage slot, front center Rear doors, opening to side-wall	X X X
Fabric, Caluma Black INTERIOR 115V socket Acoustic Package Assist handle, left rear door	X X X	X X X		Heated front passenger seat Electrically folding exterior mirrors Electrically heated windshield Fuel-fired pre-heater/booster (17,000 BTU)*	X	X	Overhead storage slot, front center Rear doors, opening to side-wall Rear heater prep	X X X
Fabric, Caluma Black INTERIOR 115V socket Acoustic Package Assist handle, left rear door Assist handle, right rear door	X X X	X X X		Electrically folding exterior mirrors Electrically heated windshield Fuel-fired pre-heater/booster (17,000 BTU)* Instrument cluster with color display	XXX	X X X	Overhead storage slot, front center Rear doors, opening to side-wall Rear heater prep Satellite radio	X
Fabric, Caluma Black INTERIOR 115V socket Acoustic Package Assist handle, left rear door Assist handle, right rear door Charging Package, dashboard	X X X X	X X X X		Heated front passenger seat Electrically folding exterior mirrors Electrically heated windshield Fuel-fired pre-heater/booster (17,000 BTU)* Instrument cluster with color display Keys, two additional master	X X X	X X X	Overhead storage slot, front center Rear doors, opening to side-wall Rear heater prep Satellite radio THERMOTRONIC automatic climate control	X
Fabric, Caluma Black INTERIOR 115V socket Acoustic Package Assist handle, left rear door Assist handle, right rear door Charging Package, dashboard Cigarette lighter & ash cup, front	X X X X X	X X X X X	(·	Heated front passenger seat Electrically folding exterior mirrors Electrically heated windshield Fuel-fired pre-heater/booster (17,000 BTU)* Instrument cluster with color display Keys, two additional master Leather steering wheel	X X X X	X X X X	Overhead storage slot, front center Rear doors, opening to side-wall Rear heater prep Satellite radio THERMOTRONIC automatic climate control Tray for smartphones incl. wireless charging	X
Fabric, Caluma Black INTERIOR 115V socket Acoustic Package Assist handle, left rear door Assist handle, right rear door Charging Package, dashboard	X X X X	X X X X X		Heated front passenger seat Electrically folding exterior mirrors Electrically heated windshield Fuel-fired pre-heater/booster (17,000 BTU)* Instrument cluster with color display Keys, two additional master	X X X X X	X X X X X	Overhead storage slot, front center Rear doors, opening to side-wall Rear heater prep Satellite radio THERMOTRONIC automatic climate control Tray for smartphones incl. wireless charging	
Fabric, Caluma Black INTERIOR 115V socket Acoustic Package Assist handle, left rear door Assist handle, right rear door Charging Package, dashboard Cigarette lighter & ash cup, front Door-mounted assist handle, driver & passenger (standard on 4x4)	X X X X X	X X X X X		Electrically folding exterior mirrors Electrically heated windshield Fuel-fired pre-heater/booster (17,000 BTU)* Instrument cluster with color display Keys, two additional master Leather steering wheel Navigation	X X X X	X X X X X	Overhead storage slot, front center Rear doors, opening to side-wall Rear heater prep Satellite radio THERMOTRONIC automatic climate control Tray for smartphones incl. wireless charging	X
Fabric, Caluma Black INTERIOR 115V socket Acoustic Package Assist handle, left rear door Assist handle, right rear door Charging Package, dashboard Cigarette lighter & ash cup, front Door-mounted assist handle, driver & passenger (standard on 4x4) EXTERIOR	X X X X X X	X X X X X X		Heated front passenger seat Electrically folding exterior mirrors Electrically heated windshield Fuel-fired pre-heater/booster (17,000 BTU)* Instrument cluster with color display Keys, two additional master Leather steering wheel Navigation Optional 3-button keys	X X X X X X	X X X X X X	Overhead storage slot, front center Rear doors, opening to side-wall Rear heater prep Satellite radio THERMOTRONIC automatic climate control Tray for smartphones incl. wireless charging TIRES & WHEELS	X X X
Fabric, Caluma Black INTERIOR 115V socket Acoustic Package Assist handle, left rear door Assist handle, right rear door Charging Package, dashboard Cigarette lighter & ash cup, front Door-mounted assist handle, driver & passenger (standard on 4x4) EXTERIOR Bumpers, front/rear, primed	X X X X X X	X X X X X X X		Heated front passenger seat Electrically folding exterior mirrors Electrically heated windshield Fuel-fired pre-heater/booster (17,000 BTU)* Instrument cluster with color display Keys, two additional master Leather steering wheel Navigation Optional 3-button keys Heated rear window(s) with washers/wipers	X X X X X X	X X X X X X	Overhead storage slot, front center Rear doors, opening to side-wall Rear heater prep Satellite radio THERMOTRONIC automatic climate control Tray for smartphones incl. wireless charging TIRES & WHEELS Light-alloy wheels 6.5 J x 16	X X X
Fabric, Caluma Black INTERIOR 115V socket Acoustic Package Assist handle, left rear door Assist handle, right rear door Charging Package, dashboard Cigarette lighter & ash cup, front Door-mounted assist handle, driver & passenger (standard on 4x4) EXTERIOR Bumpers, front/rear, primed Bumpers step, rear, Grey	X X X X X X	X X X X X X X X X		Heated front passenger seat Electrically folding exterior mirrors Electrically heated windshield Fuel-fired pre-heater/booster (17,000 BTU)* Instrument cluster with color display Keys, two additional master Leather steering wheel Navigation Optional 3-button keys Heated rear window(s) with washers/wipers Mounting rails for roof rack	X X X X X X	X X X X X X X	Overhead storage slot, front center Rear doors, opening to side-wall Rear heater prep Satellite radio THERMOTRONIC automatic climate control Tray for smartphones incl. wireless charging TIRES & WHEELS Light-alloy wheels 6.5 J x 16 M+S winter tires	X X X
Fabric, Caluma Black INTERIOR 115V socket Acoustic Package Assist handle, left rear door Assist handle, right rear door Charging Package, dashboard Cigarette lighter & ash cup, front Door-mounted assist handle, driver & passenger (standard on 4x4) EXTERIOR Bumpers, front/rear, primed Bumper step, rear, Grey DEF fluid filler cap – lockable	X X X X X X X	X X X X X X X X X X X X X X X X X X X		Heated front passenger seat Electrically folding exterior mirrors Electrically heated windshield Fuel-fired pre-heater/booster (17,000 BTU)* Instrument cluster with color display Keys, two additional master Leather steering wheel Navigation Optional 3-button keys Heated rear window(s) with washers/wipers Mounting rails for roof rack Opening limiter, electrically operated sliding door	X X X X X X X	X X X X X X X	Overhead storage slot, front center Rear doors, opening to side-wall Rear heater prep Satellite radio THERMOTRONIC automatic climate control Tray for smartphones incl. wireless charging TIRES & WHEELS Light-alloy wheels 6.5 J x 16 M+S winter tires Rims painted Arctic White	X X X
Fabric, Caluma Black INTERIOR 115V socket Acoustic Package Assist handle, left rear door Assist handle, right rear door Charging Package, dashboard Cigarette lighter & ash cup, front Door-mounted assist handle, driver & passenger (standard on 4x4) EXTERIOR Bumpers, front/rear, primed Bumper step, rear, Grey DEF fluid filler cap – lockable Deletion of model badge, right rear door	X X X X X X X	X X X X X X X X X X X X X X X X X X X		Heated front passenger seat Electrically folding exterior mirrors Electrically heated windshield Fuel-fired pre-heater/booster (17,000 BTU)* Instrument cluster with color display Keys, two additional master Leather steering wheel Navigation Optional 3-button keys Heated rear window(s) with washers/wipers Mounting rails for roof rack Opening limiter, electrically operated sliding door Painted metallic front & rear bumper	X X X X X X X	X X X X X X X X	Overhead storage slot, front center Rear doors, opening to side-wall Rear heater prep Satellite radio THERMOTRONIC automatic climate control Tray for smartphones incl. wireless charging TIRES & WHEELS Light-alloy wheels 6.5 J x 16 M+S winter tires Rims painted Arctic White Rims painted Jet Black	X X X
Fabric, Caluma Black INTERIOR 115V socket Acoustic Package Assist handle, left rear door Assist handle, right rear door Charging Package, dashboard Cigarette lighter & ash cup, front Door-mounted assist handle, driver & passenger (standard on 4x4) EXTERIOR Bumpers, front/rear, primed Bumper step, rear, Grey DEF fluid filler cap – lockable Deletion of model badge, right rear door Deletion of Sprinter badge, left rear door	X X X X X X X	X X X X X X X X X X X X X X X X X X X		Heated front passenger seat Electrically folding exterior mirrors Electrically heated windshield Fuel-fired pre-heater/booster (17,000 BTU)* Instrument cluster with color display Keys, two additional master Leather steering wheel Navigation Optional 3-button keys Heated rear window(s) with washers/wipers Mounting rails for roof rack Opening limiter, electrically operated sliding door Painted metallic front & rear bumper Primed side moldings	X X X X X X X X X	X X X X X X X X X X X X X X X X X X X	Overhead storage slot, front center Rear doors, opening to side-wall Rear heater prep Satellite radio THERMOTRONIC automatic climate control Tray for smartphones incl. wireless charging TIRES & WHEELS Light-alloy wheels 6.5 J x 16 M+S winter tires Rims painted Jet Black Spare tire carrier deletion	X X X
Fabric, Caluma Black INTERIOR 115V socket Acoustic Package Assist handle, left rear door Assist handle, right rear door Charging Package, dashboard Cigarette lighter & ash cup, front Door-mounted assist handle, driver & passenger (standard on 4x4) EXTERIOR Bumpers, front/rear, primed Bumper step, rear, Grey DEF fluid filler cap – lockable Deletion of model badge, right rear door Deletion of Sprinter badge, left rear door Elec. closing assist, right sliding door (soft close)	X	X X X X X X X X X X X X X X X X X X X		Heated front passenger seat Electrically folding exterior mirrors Electrically heated windshield Fuel-fired pre-heater/booster (17,000 BTU)* Instrument cluster with color display Keys, two additional master Leather steering wheel Navigation Optional 3-button keys Heated rear window(s) with washers/wipers Mounting rails for roof rack Opening limiter, electrically operated sliding door Painted metallic front & rear bumper Primed side moldings Sliding door, two-stage opening	X X X X X X X X X	X X X X X X X X X X	Overhead storage slot, front center Rear doors, opening to side-wall Rear heater prep Satellite radio THERMOTRONIC automatic climate control Tray for smartphones incl. wireless charging TIRES & WHEELS Light-alloy wheels 6.5 J x 16 M+S winter tires Rims painted Arctic White Rims painted Jet Black Spare tire carrier deletion Spare wheel deletion	X X X X X X X
Fabric, Caluma Black INTERIOR 115V socket Acoustic Package Assist handle, left rear door Assist handle, right rear door Charging Package, dashboard Cigarette lighter & ash cup, front Door-mounted assist handle, driver & passenger	X	X X X X X X X X X X X X X X X X X X X		Heated front passenger seat Electrically folding exterior mirrors Electrically heated windshield Fuel-fired pre-heater/booster (17,000 BTU)* Instrument cluster with color display Keys, two additional master Leather steering wheel Navigation Optional 3-button keys Heated rear window(s) with washers/wipers Mounting rails for roof rack Opening limiter, electrically operated sliding door Painted metallic front & rear bumper Primed side moldings	X X X X X X X X X	X X X X X X X X X X	Overhead storage slot, front center Rear doors, opening to side-wall Rear heater prep Satellite radio THERMOTRONIC automatic climate control Tray for smartphones incl. wireless charging TIRES & WHEELS Light-alloy wheels 6.5 J x 16 M+S winter tires Rims painted Arctic White Rims painted Jet Black Spare tire carrier deletion Spare wheel deletion Tire Brand Continental	X
Fabric, Caluma Black INTERIOR 115V socket Acoustic Package Assist handle, left rear door Assist handle, right rear door Charging Package, dashboard Cigarette lighter & ash cup, front Door-mounted assist handle, driver & passenger (standard on 4x4) EXTERIOR Bumpers, front/rear, primed Bumper step, rear, Grey DEF fluid filler cap – lockable Deletion of model badge, right rear door Deletion of Sprinter badge, left rear door Elec. closing assist, right sliding door (soft close) Half-sided step rear (for trailer hitch)	X	X X X X X X X X X X X X X X X X X X X		Heated front passenger seat Electrically folding exterior mirrors Electrically heated windshield Fuel-fired pre-heater/booster (17,000 BTU)* Instrument cluster with color display Keys, two additional master Leather steering wheel Navigation Optional 3-button keys Heated rear window(s) with washers/wipers Mounting rails for roof rack Opening limiter, electrically operated sliding door Painted metallic front & rear bumper Primed side moldings Sliding door, two-stage opening	X X X X X X X X X	X X X X X X X X X X	Overhead storage slot, front center Rear doors, opening to side-wall Rear heater prep Satellite radio THERMOTRONIC automatic climate control Tray for smartphones incl. wireless charging TIRES & WHEELS Light-alloy wheels 6.5 J x 16 M+S winter tires Rims painted Arctic White Rims painted Jet Black Spare tire carrier deletion Spare wheel deletion	X
Fabric, Caluma Black INTERIOR 115V socket Acoustic Package Assist handle, left rear door Assist handle, right rear door Charging Package, dashboard Cigarette lighter & ash cup, front Door-mounted assist handle, driver & passenger (standard on 4x4) EXTERIOR Bumpers, front/rear, primed Bumper step, rear, Grey DEF fluid filler cap – lockable Deletion of model badge, right rear door Deletion of Sprinter badge, left rear door Elec. closing assist, right sliding door (soft close) Half-sided step rear (for trailer hitch)	X	X X X X X X X X X X X X X X X X X X X		Heated front passenger seat Electrically folding exterior mirrors Electrically heated windshield Fuel-fired pre-heater/booster (17,000 BTU)* Instrument cluster with color display Keys, two additional master Leather steering wheel Navigation Optional 3-button keys Heated rear window(s) with washers/wipers Mounting rails for roof rack Opening limiter, electrically operated sliding door Painted metallic front & rear bumper Primed side moldings Sliding door, two-stage opening Trailer hitch, 5,000 lbs.	X	X X X X X X X X X X X X X X X X X X X	Overhead storage slot, front center Rear doors, opening to side-wall Rear heater prep Satellite radio THERMOTRONIC automatic climate control Tray for smartphones incl. wireless charging TIRES & WHEELS Light-alloy wheels 6.5 J x 16 M+S winter tires Rims painted Arctic White Rims painted Jet Black Spare tire carrier deletion Spare wheel deletion Tire Brand Continental Tire Brand Kumho Tire Brand Michelin	X
Fabric, Caluma Black INTERIOR 115V socket Acoustic Package Assist handle, left rear door Assist handle, left rear door Charging Package, dashboard Cigarette lighter & ash cup, front Door-mounted assist handle, driver & passenger (standard on 4x4) EXTERIOR Bumpers, front/rear, primed Bumper step, rear, Grey DEF fluid filler cap – lockable Deletion of model badge, right rear door Deletion of Sprinter badge, left rear door Elec. closing assist, right sliding door (soft close) Half-sided step rear (for trailer hitch) SAFETY & SECURITY Active Distance Assist DISTRONIC®2	X	X X X X X X X X X X X X X X X X X X X		Heated front passenger seat Electrically folding exterior mirrors Electrically heated windshield Fuel-fired pre-heater/booster (17,000 BTU)* Instrument cluster with color display Keys, two additional master Leather steering wheel Navigation Optional 3-button keys Heated rear window(s) with washers/wipers Mounting rails for roof rack Opening limiter, electrically operated sliding door Painted metallic front & rear bumper Primed side moldings Sliding door, two-stage opening Trailer hitch, 5,000 lbs. Emergency flashlight	X	X X X X X X X X X X X X X X X X X X X	Overhead storage slot, front center Rear doors, opening to side-wall Rear heater prep Satellite radio THERMOTRONIC automatic climate control Tray for smartphones incl. wireless charging TIRES & WHEELS Light-alloy wheels 6.5 J x 16 M+S winter tires Rims painted Arctic White Rims painted Jet Black Spare tire carrier deletion Spare wheel deletion Tire Brand Continental Tire Brand Kumho Tire Brand Michelin Parking Package	X
Fabric, Caluma Black INTERIOR 115V socket Acoustic Package Assist handle, left rear door Assist handle, right rear door Charging Package, dashboard Cigarette lighter & ash cup, front Door-mounted assist handle, driver & passenger (standard on 4x4) EXTERIOR Bumpers, front/rear, primed Bumper step, rear, Grey DEF fluid filler cap – lockable Deletion of model badge, right rear door Deletion of Sprinter badge, left rear door Elec. closing assist, right sliding door (soft close) Half-sided step rear (for trailer hitch) SAFETY & SECURITY Active Distance Assist DISTRONIC®2 Backup alarm	X	X X X X X X X X X X X X X X X X X X X		Heated front passenger seat Electrically folding exterior mirrors Electrically heated windshield Fuel-fired pre-heater/booster (17,000 BTU)* Instrument cluster with color display Keys, two additional master Leather steering wheel Navigation Optional 3-button keys Heated rear window(s) with washers/wipers Mounting rails for roof rack Opening limiter, electrically operated sliding door Painted metallic front & rear bumper Primed side moldings Sliding door, two-stage opening Trailer hitch, 5,000 lbs. Emergency flashlight First-aid kit	X	X X X X X X X X X X X X X X X X X X X	Overhead storage slot, front center Rear doors, opening to side-wall Rear heater prep Satellite radio THERMOTRONIC automatic climate control Tray for smartphones incl. wireless charging TIRES & WHEELS Light-alloy wheels 6.5 J x 16 M+S winter tires Rims painted Arctic White Rims painted Jet Black Spare tire carrier deletion Spare wheel deletion Tire Brand Continental Tire Brand Kumho Tire Brand Michelin Parking Package Parking Package Parking Package Parking Package Parking Package Parking Package Parking Package	X
Fabric, Caluma Black INTERIOR 115V socket Acoustic Package Assist handle, left rear door Assist handle, right rear door Charging Package, dashboard Cigarette lighter & ash cup, front Door-mounted assist handle, driver & passenger (standard on 4x4) EXTERIOR Bumpers, front/rear, primed Bumper step, rear, Grey DEF fluid filler cap – lockable Deletion of model badge, right rear door Deletion of Sprinter badge, left rear door Elec. closing assist, right sliding door (soft close) Half-sided step rear (for trailer hitch) SAFETY & SECURITY Active Distance Assist DISTRONIC®2 Backup alarm	X	X X X X X X X X X X X X X X X X X X X		Heated front passenger seat Electrically folding exterior mirrors Electrically heated windshield Fuel-fired pre-heater/booster (17,000 BTU)* Instrument cluster with color display Keys, two additional master Leather steering wheel Navigation Optional 3-button keys Heated rear window(s) with washers/wipers Mounting rails for roof rack Opening limiter, electrically operated sliding door Painted metallic front & rear bumper Primed side moldings Sliding door, two-stage opening Trailer hitch, 5,000 lbs. Emergency flashlight	X	X X X X X X X X X X X X X X X X X X X	Overhead storage slot, front center Rear doors, opening to side-wall Rear heater prep Satellite radio THERMOTRONIC automatic climate control Tray for smartphones incl. wireless charging TIRES & WHEELS Light-alloy wheels 6.5 J x 16 M+S winter tires Rims painted Arctic White Rims painted Jet Black Spare tire carrier deletion Spare wheel deletion Tire Brand Continental Tire Brand Kumho Tire Brand Michelin Parking Package	X
Fabric, Caluma Black INTERIOR 115V socket Acoustic Package Assist handle, left rear door Assist handle, right rear door Charging Package, dashboard Cigarette lighter & ash cup, front Door-mounted assist handle, driver & passenger (standard on 4x4) EXTERIOR Bumpers, front/rear, primed Bumper step, rear, Grey DEF fluid filler cap – lockable Deletion of model badge, right rear door Deletion of Sprinter badge, left rear door Elec. closing assist, right sliding door (soft close) Half-sided step rear (for trailer hitch) SAFETY & SECURITY Active Distance Assist DISTRONIC®2 Backup alarm Blind Spot Assist ⁵	X	X X X X X X X X X X X X X X X X X X X		Heated front passenger seat Electrically folding exterior mirrors Electrically heated windshield Fuel-fired pre-heater/booster (17,000 BTU)* Instrument cluster with color display Keys, two additional master Leather steering wheel Navigation Optional 3-button keys Heated rear window(s) with washers/wipers Mounting rails for roof rack Opening limiter, electrically operated sliding door Painted metallic front & rear bumper Primed side moldings Sliding door, two-stage opening Trailer hitch, 5,000 lbs. Emergency flashlight First-aid kit	X	X X X X X X X X X X X X X X X X X X X	Overhead storage slot, front center Rear doors, opening to side-wall Rear heater prep Satellite radio THERMOTRONIC automatic climate control Tray for smartphones incl. wireless charging TIRES & WHEELS Light-alloy wheels 6.5 J x 16 M+S winter tires Rims painted Arctic White Rims painted Jet Black Spare tire carrier deletion Spare wheel deletion Tire Brand Continental Tire Brand Kumho Tire Brand Michelin Parking Package Parking Package Parking Package Parking Package Parking Package Parking Package Parking Package	X
Fabric, Caluma Black INTERIOR 115V socket Acoustic Package Assist handle, left rear door Charging Package, dashboard Cigarette lighter & ash cup, front Door-mounted assist handle, driver & passenger (standard on 4x4) EXTERIOR Bumpers, front/rear, primed Bumper step, rear, Grey DEF fluid filler cap – lockable Deletion of model badge, right rear door Deletion of Sprinter badge, left rear door Deletion of Sprinter badge, left rear door Elec. closing assist, right sliding door (soft close) Half-sided step rear (for trailer hitch) SAFETY & SECURITY Active Distance Assist DISTRONIC®2 Backup alarm Blind Spot Assist ⁵ OPTIONAL PACKAGES	X	X X X X X X X X X X X X X X X X X X X		Heated front passenger seat Electrically folding exterior mirrors Electrically heated windshield Fuel-fired pre-heater/booster (17,000 BTU)* Instrument cluster with color display Keys, two additional master Leather steering wheel Navigation Optional 3-button keys Heated rear window(s) with washers/wipers Mounting rails for roof rack Opening limiter, electrically operated sliding door Painted metallic front & rear bumper Primed side moldings Sliding door, two-stage opening Trailer hitch, 5,000 lbs. Emergency flashlight First-aid kit	X	X X X X X X X X X X X X X X X X X X X	Overhead storage slot, front center Rear doors, opening to side-wall Rear heater prep Satellite radio THERMOTRONIC automatic climate control Tray for smartphones incl. wireless charging TIRES & WHEELS Light-alloy wheels 6.5 J x 16 M+S winter tires Rims painted Arctic White Rims painted Jet Black Spare tire carrier deletion Spare wheel deletion Tire Brand Continental Tire Brand Kumho Tire Brand Michelin Parking Package Parking Package Parking Package Parking Package Parking Package Parking Package Parking Package	X
Fabric, Caluma Black INTERIOR 115V socket Acoustic Package Assist handle, left rear door Assist handle, right rear door Charging Package, dashboard Cigarette lighter & ash cup, front Door-mounted assist handle, driver & passenger (standard on 4x4) EXTERIOR Bumpers, front/rear, primed Bumper step, rear, Grey DEF fluid filler cap – lockable Deletion of model badge, right rear door Deletion of Sprinter badge, left rear door Elec. closing assist, right sliding door (soft close) Half-sided step rear (for trailer hitch) SAFETY & SECURITY Active Distance Assist DISTRONIC®2 Backup alarm Blind Spot Assist® OPTIONAL PACKAGES Comfort Package	X	X X X X X X X X X X X X X X X X X X X		Heated front passenger seat Electrically folding exterior mirrors Electrically heated windshield Fuel-fired pre-heater/booster (17,000 BTU)* Instrument cluster with color display Keys, two additional master Leather steering wheel Navigation Optional 3-button keys Heated rear window(s) with washers/wipers Mounting rails for roof rack Opening limiter, electrically operated sliding door Painted metallic front & rear bumper Primed side moldings Sliding door, two-stage opening Trailer hitch, 5,000 lbs. Emergency flashlight First-aid kit Fog lamp with cornering light function Driver Convenience Package Exterior Lighting Package	X	X X X X X X X X X X X X X X X X X X X	Overhead storage slot, front center Rear doors, opening to side-wall Rear heater prep Satellite radio THERMOTRONIC automatic climate control Tray for smartphones incl. wireless charging TIRES & WHEELS Light-alloy wheels 6.5 J x 16 M+S winter tires Rims painted Arctic White Rims painted Arctic White Rims painted Jet Black Spare tire carrier deletion Spare wheel deletion Tire Brand Continental Tire Brand Kumho Tire Brand Michelin Parking Package Parking Package Parking Package Security alarm with interior motion sensor Premium Package	X
Fabric, Caluma Black INTERIOR 115V socket Acoustic Package Assist handle, left rear door Assist handle, right rear door Charging Package, dashboard Cigarette lighter & ash cup, front Door-mounted assist handle, driver & passenger (standard on 4x4) EXTERIOR Bumpers, front/rear, primed Bumper step, rear, Grey DEF fluid filler cap – lockable Deletion of model badge, right rear door Deletion of Sprinter badge, left rear door	X	X X X X X X X X X X X X X X X X X X X		Heated front passenger seat Electrically folding exterior mirrors Electrically heated windshield Fuel-fired pre-heater/booster (17,000 BTU)* Instrument cluster with color display Keys, two additional master Leather steering wheel Navigation Optional 3-button keys Heated rear window(s) with washers/wipers Mounting rails for roof rack Opening limiter, electrically operated sliding door Painted metallic front & rear bumper Primed side moldings Sliding door, two-stage opening Trailer hitch, 5,000 lbs. Emergency flashlight First-aid kit Fog lamp with cornering light function Driver Convenience Package	XXXXXXXXXXXXXXXXXXXXXXXXXXXXXXXXXXXXXX	X X X X X X X X X X X X X X X X X X X	Overhead storage slot, front center Rear doors, opening to side-wall Rear heater prep Satellite radio THERMOTRONIC automatic climate control Tray for smartphones incl. wireless charging TIRES & WHEELS Light-alloy wheels 6.5 J x 16 M+S winter tires Rims painted Arctic White Rims painted Jet Black Spare tire carrier deletion Spare wheel deletion Tire Brand Continental Tire Brand Kumho Tire Brand Michelin Parking Package Parking Package Security alarm with interior motion sensor Premium Package Premium Package Premium Plus Package	X

^{*} Not available with gasoline engine.
** 12-seater model only.
*** 15-seater model only.





TECHNICAL SPECIFICATIONS: 1500 & 2500

		1500	2500									
Tires	5	Single		Single								
Wheelbase		144"			144"		170"					
Engine	Gas	Gas	Gas/Diesel	Diesel	Gas/Diesel	Diesel	Diesel					
Drivetrain	4x2	4x2	4x2	4x4	4x2	4x4	4x2					
Roof height	Standard Roof	High Roof	Standard Roof	Standard Roof	High Roof	High Roof	High Roof					
Passenger capacity	12	12	12	12	12	12	15					
Rows of seats	Four	Four	Four	Four	Four	Four	Five					
EXTERIOR												
Length	233.5"	233.5"	233.5"	233.5"	233.5"	233.5"	274.3"					
Height	TBD	114.2"	TBD	TBD	114.2"	117.6"	113.5"					
Width - excluding mirrors	79.5"	79.5"	79.5"	79.5"	79.5"	79.5"	79.5"					
Width - including mirrors	92.3"	92.3"	92.3"	92.3"	92.3"	92.3"	92.3"					
Tire track, front	67.2"	67.2"	67.2"	67.8"	67.2"	67.8"	67.2"					
Tire track, rear	68.2"	68.2"	68.2"	68.2"	68.2"	68.2"	68.2"					
Front overhang BA	40.2"	40.2"	40.2"	40.2"	40.2"	40.2"	40.2"					
Rear overhang (rear axle to end of frame)	49.1"	49.1"	49.1"	49.1"	49.1"	49.1"	63.8"					
					27.2" G							
Load height, unloaded (ground to cargo floor)	TBD	27.2"	TBD	TBD	27.4" ①	30.7"	26.3"					
Load height, loaded (ground to cargo floor)	TBD	23.8"	TBD	TBD	23.8"	27.2"	23.9"					
Side-door opening height	TBD	71.6"	TBD	TBD	71.6"	71.6"	71.6"					
Side-door opening width -	51.1"	51.0"	51.1"	51.0"	51.1"	51.0"	51.0"					
sliding Rear cargo door opening	TBD	72.7"	TBD	TBD	72.7"	72.7"	72.7"					
height												
Rear cargo door opening width	61.2"	61.2"	61.2"	61.2"	61.2"	61.2"	61.2"					
Turning radius (curb-to-curb)	40.7'	40.7'	40.7'	43.3'	40.7'	43.3'	47.2'					
Ground to first step-side	20.5"	20.5"	20.5"	24.2"	20.5"	24.2"	20.0"					
INTERIOR												
Headroom (1st row)	56.4"	56.4"	56.4"	56.4"	56.4"	56.4"	56.4"					
Shoulder room (1st row)	67.4"	67.4"	67.4"	67.4"	67.4"	67.4"	67.4"					
Hip room (1st row)	63.7"	63.7"	63.7"	63.7"	63.7"	63.7"	63.7"					
Legroom (1st row)	38.9"	38.9"	38.9"	38.9"	38.9"	38.9"	38.9"					
Cargo length, front (at floor)	35.9"	35.9"	35.9"	35.9"	35.9"	35.9"	48.4"					
Cargo length, front (at belt)	25.6"	25.6"	25.6"	25.6"	25.6"	25.6"	37.9"					
Cargo width between	53.0"	53.0"	53.0"	53.0"	53.0"	53.0"	53.0"					
wheelhouses Cargo height, maximum	TBD	TBD	TBD	TBD	TBD	TBD	TBD					
(with trim) Maximum floor width					69.8"		69.8"					
Interior standing height	69.8" TBD	69.8" 	69.8" TBD	69.8" TBD	75.5"	75.5"	75.5"					
	100	73.3	150	100	73.3	70.0	70.0					
CARGO CAPACITY Cargo volume	78.6 cu. ft.	78.6 cu. ft.	78.6 cu. ft.	78.6 cu. ft.	78.6 cu. ft.	78.6 cu. ft.	111.2 cu. ft.					
(behind last row of seats)												
Maximum roof load	243 lbs.	243 lbs.	243 lbs.	243 lbs.	243 lbs.	243 lbs.	243 lbs.					
Maximum available GCWR	13,930 lbs.	13,550 lbs.	13,930 lbs.	13,930 lbs.	13,930 lbs.	13,930 lbs.	9,480 lbs.					
MAXIMUM CAPABILITIES			0.404 !!		0.447.11							
Maximum payload	3,494 lbs.	2,917 lbs.	3,494 lbs. G	2,954 lbs.	3,417 lbs. G	2,877 lbs.	3,087 lbs. (4-c 3,031 lbs. (6-c					
,,,,,,,,,,,,,,,,,,,,,,,,,,,,,,,,,,,,,,,	O, 101 IDS.	2,317 103.	3,274 lbs. (4-cyl) D 3,219 lbs. (6-cyl) D	۵,004 الماء.	3,197 lbs. (4-cyl) D 3,142 lbs. (6-cyl) D	2,017 103.	3,031 lbs. (6-c					
Maximum towing ²⁵	5,000 lbs.	5,000 lbs.	5,000 lbs.	5,000 lbs.	5,000 lbs.	5,000 lbs.	0 lbs.					
GVWR	9,050 lbs.	8,550 lbs.	9,050 lbs.	9,050 lbs.	9,050 lbs.	9,050 lbs.	9,480 lbs.					
	0,000 100.	0,000 103.	0,000 103.	0,000 103.	0,000 103.	0,000 103.	0,400 105.					

For a complete listing of features included in each package, build your van at freightlinersprinterusa.com

45

TWR (maximum loaded trailer weight ratings)

500 lbs.

500 lbs.

500 lbs.

500 lbs.

500 lbs.

500 lbs.

500 lbs.



ADDITIONAL STANDARD FEATURES (CAB CHASSIS/CUTAWAY)	DX008	4500		DX00	8	וכ		3500XD	000
MECHANICAL	ຄ	4		35	١٩	¥		ဗိ	4
Aux. fuel-sending unit with fuel tap	X	X	Deletion of end crossmember	X			Stabilization Level II	X	X
Axle ratio 4.182	X	X	Front axle reinforced			⟨Ţ			
Deactivation lamp monitoring failure	X	Х							

EXTERIOR TIRES & WHEELS SAFETY & SECURITY XX Clearance lights pre-wiring X X • 5.5 J x 16 steel wheels Longitudinal member reinforcement Exterior mirror extended (96") X X • Dual rear-wheel tires
X X • Provisional spare wheel bracket, frame-mounted Identification lamps Spare wheel • Tires LT 215/85 R16

MECHANICAL						
Additional battery for retrofit consumers, co-driver seat base	Х	x	X • Cutoff relay for additional battery	X	x	Speed limitation, 65 mph (standard on 4500 me
Additional battery for retrofit consumers, engine		V	End crossmember bolted	X	X	Top speed limitation, 75 mph
compartment	^	^	Engine oil level display at cold start	X	X	Trailer crossmember, 7,500-lb. capacity
Additional DIN-slots	Х	X	X • Front axle reinforced (standard on 4500 model)	X		
AGM battery 12V 95Ah 850A	X	X	X • Fuel gauge, optimized for aux. fuel tap	X	X	
Axle ratio 3.923	X	lχ	X • Parametric Special Module (PSM)	Ιx	lχ	

SEATING

Artico Man-made Leather Black	X	Χ	Heated driver seat	X	$ \rangle$	<
Fabric, Caluma Black	X	Х	Heated front passenger seat	ΙX		K

INTERIOR								
115V socket	X	X	Fuel-fired pre-heater/booster (17,000 BTU)	X	X	Rear heater prep	X	X
Acoustic Package	X	X	Heat insulation, front compartment	X	X	Rear wall deletion – Chassis cab	X	X
Cab rear-wall liner	X	X	Hinged lid for storage compartment	X	X	Satellite radio	X	X
Charging Package, dashboard	X	X	Illuminated front exits	X	X	THERMOTRONIC automatic climate control	X	$\mid \rangle$
Cigarette lighter & ash cup, front	X	X	Instrument cluster with color display	X	X	Tray for smartphones incl. wireless charging	X	X
Door-mounted assist handle, driver & passenger	X	X	Keys, two additional master	X	X	Window in cab rear wall	X	X
Electrical pre-installation for load compartment lighting	X	X	Leather steering wheel	X	X			
Electrically heated windshield*	X	X	Navigation	X	X			
 Fuel-fired heater booster (17,000 BTU) 	X	X	Overhead storage slot_front center	Tχ	Ιx			

EXTERIOR						TIRES & WHEELS (CONTINUED)		
Bumpers/detachable body parts painted body color	X	X	Wire harness tail lamp with extended wiring	TΧ	X	Spare tire carrier deletion	X	∇
Bumpers, front/rear, primed	X	X	Wiring for additional turn signals	X	X	Spare wheel deletion	X	X
DEF fluid filler cap – lockable	X	X	TIRES & WHEELS			Steel wheels: 8.5 J x 16 Rr; 6.5 J x 16 Fr (Super Single)	X	
Deletion of model badge, right rear door	X	X	285/65 R16 C SUPER-SINGLE-TIRES (Super Single)	Tχ		Tire Brand Continental	X	\overline{X}
Primed side moldings	X	X	M+S winter tires	X	X	Tire Brand Michelin*	X	X
Tail lamp deletion	X	X	Rims painted Arctic White	Tχ	X	Wheel chocks	X	∇
3rd brake light pre-wiring	X	X	Rims painted Jet Black	X	X			

SAFEIT & SECURIT										
 Active Distance Assist DISTRONIC^{®2} 	X	X	First-aid kit	X	Ţχ	7	 Pre-wiring 360° camera (head unit display)³ 	X	X	Ī
Backup alarm	X	X	Fog lamp with cornering light function	X	Įχ		 Pre-wiring 360° camera (rearview mirror display)³ 	X		
Emergency flashlight	X	X	Misfueling prevention for diesel	X	X		Security alarm with interior motion sensor	X	X	Ī

OF HONAL PACKAGES							
Bench Seat Package	X)	XΤ	DISTRONIC® Addition Premium Package	X	X	Premium Plus Package	XX
Comfort Package	X >	XΤ	Driver Convenience Package	X	X	Swivel Seat Package	XX
Comfort Package (seat addition)	(X)	Χĺ	Exterior Lighting Package	X	Х		
Comfort Plus Package	X)	xΤ	Premium Package	X	X		

TECHNICAL SPECIFICATIONS: 3500XD & 4500

	350	4500					
Dual Rea	ar Wheel	Super	Single	Dual Rear Wheel			
144"	170"	144"	170"	144"	170"		
Diesel	Diesel	Diesel	Diesel	Diesel	Diesel		
4x2	4x2	4x2	4x2	4x2	4x2		
2–3	2-3	2-3	2-3	2-3	2-3		
One	One	One	One	One	One		
	144" Diesel 4x2 2–3	Dual Rear Wheel 144" 170" Diesel Diesel 4x2 4x2 2-3 2-3	144" 170" 144" Diesel Diesel Diesel 4x2 4x2 4x2 2-3 2-3 2-3	Dual Rear Wheel Super Single 144" 170" 144" 170" Diesel Diesel Diesel Diesel 4x2 4x2 4x2 4x2 2-3 2-3 2-3 2-3	Dual Rear Wheel Super Single Dual Rear 144" 170" 144" 170" 144" Diesel Diesel Diesel Diesel Diesel 4x2 4x2 4x2 4x2 4x2 2-3 2-3 2-3 2-3 2-3		

EXTERIOR						
Length	245.9"	273.5"	245.9"	273.5"	245.9"	273.5"
Height	94.1"	93.7"	93.9"	93.5"	94.4"	94.0"
Width – excluding mirrors	79.5"	79.5"	79.5"	79.5"	79.5"	79.5"
Width – including mirrors	95.5"	95.5"	95.5"	95.5"	95.5"	95.5"
Front track	66.3"	66.3"	67.2"	67.2"	66.3"	66.3"
Rear track	60.7"	60.7"	65.2"	65.2"	60.7"	60.7"
Front overhang	15.8"	15.8"	15.8"	15.8"	15.8"	15.8"
Rear overhang (rear axle to end of frame)	61.4"	63.0"	61.4"	63.0"	61.4"	63.0"
Turning diameter (curb-to-curb)	45.3'	52.5'	45.3'	52.5'	45.3'	52.5'
Cab length	99.4"	99.4"	99.4"	99.4"	99.4"	99.4"
Top of frame to top of cab	64.4"	64.4"	64.4"	64.4"	64.4"	64.4"
Frame height, loaded	27.0"	27.0"	26.9"	26.9"	26.9"	26.9"

TECHNICAL SPECIFICATIONS: 3500XD & 4500

		350	4500				
Tires	Dual Re	ar Wheel	Super	Single	Dual Rear Wheel		
Wheelbase	144"	170"	144"	170"	144"	170"	
Engines	Diesel	Diesel	Diesel	Diesel	Diesel	Diesel	
Drivetrain	4x2	4x2	4x2	4x2	4x2	4x2	
Passenger capacity	2–3	2–3	2–3	2–3	2–3	2–3	
Rows of seats	One	One	One	One	One	One	

Headroom	47.3"	47.3"	47.3"	47.3"	47.3"	47.3"
Shoulder room	67.4"	67.4"	67.4"	67.4"	67.4"	67.4"
Hip room	63.7"	63.7"	63.7"	63.7"	63.7"	63.7"
Legroom	38.9"	38.9"	38.9"	38.9"	38.9"	38.9"

CARGO CAPACITY

Max. available GCWR 15,249 lbs. 15,249 lbs. 15,249 lbs. 15,249 lbs. 15,249 lbs. 15,249 lbs.	os.
---	-----

MAXIMUM CAPABILITIES

Maximum payload	6,411 lbs. (4-cyl) 6,356 lbs. (6-cyl)	6,323 lbs. (4-cyl) 6,268 lbs. (6-cyl)	6,422 lbs. (4-cyl) 6,367 lbs. (6-cyl)	6,334 lbs. (4-cyl) 6,279 lbs. (6-cyl)	7,484 lbs. (4-cyl) 7,429 lbs. (6-cyl)	7,396 lbs. (4-cyl) 7,341 lbs. (6-cyl)
Maximum towing ²⁵	7,500 lbs.					
GVWR	11,030 lbs.	11,030 lbs.	11,030 lbs.	11,030 lbs.	12,125 lbs.	12,125 lbs.
TWR (maximum loaded trailer weight ratings)	750 lbs.	750 lbs.	750 lbs.	750 lbs.	750 lbs.	750 lbs.

EXTERIOR & INTERIOR

EXTERIOR: NON-METALLIC



EXTERIOR: METALLIC



9775 - Iridium

7992 - Selenite Grey Metallic

7755 - Tenorite Grey Metallic

5890 - Cavansite Blue Metallic



9197 – Obsidian Black Metallic

NON-METALLIC

PREMIUM

9040 - Jet Black

INTERIOR



VF4 – Caluma Black Upholstery



VF6 - Black Leatherette



VF7 – Maturin Black Upholstery

ACCESSORIES HIGHLIGHTS

- All-season floor mats
- Loading roller (for basic carrier bars)
- Roof rack basic carrier
- Trailer hitch
- Wind deflectors for front windows, set
- Roof box
- Folding table (requires base module)

Contact dealer for full list of accessories.

For paint availability, please contact your dealer.

ENDNOTES

TBD values to be updated at a later date.

- 1. Active Brake Assist may not be sufficient to avoid an accident. It does not react to certain stationary objects, nor recognize or predict the curvature and/or lane layout of the road or every movement of vehicles ahead. It is the driver's responsibility at all times to be attentive to traffic and road conditions, and to provide the steering, braking, and other driving inputs necessary to retain control of the vehicle. Drivers are cautioned not to wait for the system's alerts before braking, as that may not afford sufficient time and distance to brake safely. See Operator's Manual for system's operating speeds and additional information and warnings.
- 2. Active Distance Assist DISTRONIC® is no substitute for active driving involvement. It does not adapt cruising speed in response to stationary objects, nor predict the curvature and lane layout of the road or the movement of vehicles ahead. It is the driver's responsibility at all times to be attentive to traffic and road conditions, and to provide the steering, braking, and other driving inputs necessary to retain control of the vehicle. Drivers are cautioned not to wait for the system's alerts before braking, as that may not afford sufficient time and distance to brake safely. Braking effectiveness also depends on proper brake maintenance, and tire and road conditions. See Operator's Manual for system's operating speeds and additional information and warnings.
- 3. 360° camera does not audibly notify driver of nearby objects and is not a substitute for actively checking around the vehicle for any obstacles or people. Images displayed may be limited by camera field of view, weather, lighting conditions, and the presence of dirt, ice, or snow on the camera.
- 4. Driving while drowsy or distracted is dangerous and must be avoided. ATTENTION ASSIST® may be insufficient to alert a fatigued or distracted driver and cannot be relied on to avoid an accident or serious injury.
- 5. Blind Spot Assist is a warning system only, may not be sufficient to avoid all accidents involving vehicles in your blind spot, and does not estimate the speed of approaching vehicles. It should not be used as a substitute for driver awareness and checking of surrounding traffic conditions. See Operator's Manual for system's operating speeds and additional information and warnings.
- 6. Rear Cross-Traffic Alert is not a substitute for actively checking around the vehicle for any obstacles or people. It may not detect certain objects based on their size, path, proximity, or speed and angle of approach, or due to sensor obstruction, and does not control the steering angle. See Operator's Manual for additional information, tips, and warnings.
- 7. Active Lane Keeping Assist may be insufficient to alert a fatigued or distracted driver of lane drift and cannot be relied on to avoid an accident or serious injury.
- 8. Crosswind Assist can engage automatically when sensing dangerous wind gusts at highway speeds exceeding 50 mph. Performance is limited by wind severity and available traction, which snow, ice, and other conditions can affect. Always drive carefully, consistent with conditions.
- 9. No system, regardless of how advanced, can overcome the laws of physics or correct careless driving. Please always wear your seat belt. Performance is limited by available traction, which snow, ice, and other conditions can affect. Always drive carefully, consistent with conditions. Best performance in snow is obtained with winter tires.
- 10. Warning: The forces of a deploying airbag can cause serious or fatal injuries to a child under age 13. The safest seating position for your child is in a rear seat, belted into an appropriate, properly installed child seat, or correctly wearing a seat belt if too large for a child seat. See Operator's Manual for additional warnings and information on airbags, seat belts, and child seats.
- 11. Requires the use of ultra-low-sulfur diesel fuel. Freightliner Sprinters are approved to use B5 biodiesel (approved diesel fuel with a maximum 5% biodiesel content). The only approved biodiesel content is one that both meets ASTM D6751 specifications and has the oxidation stability necessary to prevent deposit-/corrosion-related damages to the system (min. 6h, proven by EN14112 method). Please see your service station for further information. If the B5 biodiesel blend does not clearly indicate that it meets the above standards, please do not use it. The Freightliner Sprinter New Vehicle Limited Warranty does not cover damage caused by fuel standards not approved by Freightliner.
- 12. Driver is responsible for monitoring fluid levels and tire pressure between service visits. See Maintenance Booklet for details.
- 13. B2B connectivity is available for the contiguous U.S., Hawaii, and Alaska with the MY20 Sprinter (as of MY19). Contact an authorized Mercedes-Benz Vans dealership for more information.
- 14. MBUSA reserves the right to change or discontinue *Mercedes me connect* services at any time without prior notification or incurring any future obligation. See the terms of the *Mercedes me connect* Overview of Services.
- 15. The availability of services in addition to the integrated Communication Module depends on the network coverage of the mobile network provider. The Communication Module (LTE) is not available in the U.S. Virgin Islands or Puerto Rico. The Communication Module for Digital Services (LTE) is standardly equipped in the MY21 Sprinter.
- 16. In order to prevent distracted driving, use of the *Mercedes me connect* App is not permitted while operating a motor vehicle. If used while operating a motor vehicle, there is an increased risk of endangering oneself and others. Please follow your local laws and restrictions.

- 17. When the Emergency Call System is triggered, the following data are automatically transmitted: vehicle identification number, GPS position, direction of travel, time of emergency call, language setting, and number of occupants in the cab. The Emergency Call System is activated from the moment the vehicle is delivered to the customer following a sale. No separate terms of use have to be accepted. The Communication Module for Digital Services and the emergency call button are necessary for use of the Emergency Call System service. The availability of the service in addition to the integrated Communication Module for Digital Services (LTE) depends on the network coverage of the mobile network provider. The Communication Module for Digital Services (LTE) is not available in the US Virgin Islands or Puerto Rico.
- 18. The information from this service is shown on the touchscreen of the multimedia system. Live Traffic Information can be used only in conjunction with the MBUX multimedia system with 7-inch touchscreen and navigation or the MBUX multimedia system with 10.25-inch touchscreen. The Communication Module for Digital Services (LTE) is standardly equipped in the MY21 Sprinter.
- 19. Traffic Sign Assist is not a substitute for driver awareness of posted speed limits and other conditions. Driver is responsible for safe operation of the vehicle in accordance with local traffic laws and driving conditions.
- 20. The wireless Internet in the Car is provided by AT&T and created via an integrated SIM card. A contract must be made with AT&T in order to access data services, and this contract can be made with the help of the MBUX multimedia system. A mobile device is required to complete enrollment. Mobile device will need to be connected to the WiFi Hotspot of the MBUX multimedia system by selection and PIN submission displayed in the MBUX multimedia system. Devices sold separately. Activation and deactivation of Internet in the Car is only possible via data contract with AT&T. Additional costs may apply depending on the amount of data used. In addition to a data contract with AT&T, either an MBUX multimedia system with 17.8 cm (7-inch) touchscreen and navigation or satellite radio or the MBUX multimedia system with 26 cm (10.25-inch) touchscreen is required.
- 21. The Remote Control function via the *Mercedes me connect* App makes it possible for you to view the status of the doors and windows. The driver is also able to unlock the vehicle using a code via the *Mercedes me connect* App as well as check the status of and operate the auxiliary heater. This function is available only in conjunction with an optional auxiliary heater (hot water heater).
- 22. The available data can vary according to the vehicle model. The tire pressure can be shown only on certain model configurations. Display of the AdBlue® level is available only in conjunction with the optional SCR Generation 3 emissions control and on diesel models.
- 23. Apple CarPlay® is a product of Apple Inc. Android™ Auto is a product of Google Inc. Device and app providers' terms and privacy statements apply. Requires connected compatible device and data plan. Apps, content, and features are selected solely by their providers. Connection to apps and streaming services may be limited by the device's network connection. Data usage is routed through device and subject to fees, charges, and restrictions in user's wireless plan. The vehicle's factory audio/information interface, including COMAND® navigation, may not be used simultaneously with Apple CarPlay® or Android™ Auto. When Apple CarPlay® or Android™ Auto is in use, the steering-wheel voice control button accesses Siri® or Google voice recognition software for voice commands.
- 24. Unsecured cargo can become hazardous in a collision. Always secure cargo.
- 25. Maximum permissible gross weight of the trailer, if the trailer is equipped with a separate functional braking system. Please make sure to comply with local trailer load regulations.
- 26. MasterSolutions™ program vehicles are custom, special-order only vehicles modified by the MasterSolutions™ provider chosen by you. Although the Daimler Vans warranty does not apply to the modifications, separate warranties offered by the MasterSolutions™ provider may apply. Details are available from your local dealer.
- 27. Actual rates, terms, down payment, and program eligibility will be determined by the Daimler Truck Financial Credit Team based upon the creditworthiness of the customer.
- 28. TRAC leases are limited to motor vehicles leased to businesses and used at least 50% of the time for business purposes. Consult your tax or financial advisor for tax and accounting treatments.
- 29. The Mercedes-Benz Vans Roadside Assistance Program is available for vehicles covered under warranty and includes such services as towing, jump-start in the event of a dead battery, and assistance with the installation of a spare tire. Service charges apply for out-of-warranty vehicles.

©2021 Mercedes-Benz USA, LLC, One Mercedes-Benz Drive, Sandy Springs, GA30328 1-877-762-8267 All illustrations and specifications contained in this brochure are based on the latest product information available at the time of publication. All measurements are according to SAE J1100. Daimler Vans USA reserves the right to make changes at any time, without notice, to colors, materials, equipment, specifications, and models. Any variations in colors shown are due to reproduction variations of the printing process. Illustrations may include test situations. Some vehicles may be shown with non-U.S. equipment. Some vehicles are shown with optional equipment available at extra cost. Some optional equipment may not be available individually and/or on all models. For current information regarding the range of models, standard features, optional equipment, and/or colors available in the U.S. and their pricing, please contact your nearest authorized Freightliner Sprinter dealer. All rights reserved. Bluetooth® is a registered trademark of Bluetooth SIG, Inc.

www.freightlinersprinterusa.com