



# Tundra

You don't get anywhere by standing still. So we leave nothing to chance when it comes to the tough 2011 Tundra. A choice of three cabs and three bed lengths lets you get the truck you need and the 310 hp or 381 hp i-FORCE V8 engines will give you more than enough power to handle any job. With smart design details like controls and door handles that can be operated while wearing work gloves, Tundra puts the driver's needs front and centre – and that's how we make things better.

#### FRONT COVER

4x4 Double Cab with Upgrade Package shown in Black.

A. 4x4 CrewMax Limited shown in Pyrite Mica.













# What's the measure of a real truck?



#### MASSIVE RING GEAR

If there's a weak link on most pickup trucks, chances are it's the ring gear in the rear differential. It's where push comes to shove, especially under the stress of repeated heavy payloads<sup>3</sup> and towing. To handle the massive torque loads of Tundra's available 5.7-litre V8, our engineers matched it to a massive ring gear: 266 mm [10.5"].

TRANSMISSION HEATING/COOLING SYSTEM

Controlling fluid temperatures is crucial to the longevity of any engine and transmission, especially under repeated hard use. To help Tundra's powerplants keep their muscular performance, they are equipped with an Automatic Transmission Fluid Warmer for cold-start performance you can bank on. Coolers for the ATF, engine oil and power steering fluid eliminate heat build-up under demanding loads and conditions.

**BIG ON CHOICE** With three truck bed sizes available short, standard or long, Tundra's cargo beds feature an impressive depth of 564 mm (22.2") for whatever projects you choose.

#### AVAILABLE CLEATS AND TIE-DOWNS

Connected to the upper rail of the bed, the system uses four cleats rated at 100 kg (220 lbs) per attachment to help ensure that what's in the bed stays in the bed.

MORE PAYLOAD,<sup>3</sup> MORE PAY Tundra also pays off when it comes to loading up the bed. The 5.7-litre 4X4 Tundra Regular Cab Long Bed can handle up to 830 kg (1,835 lbs), and maximum payload<sup>3</sup> for the 5.7-litre 4X2


Tundra Regular
Cab is up to
860 kg
(1,900 lbs).




**EASY LOWER AND LIFT TAILGATE** Tundra's tailgate opens easily, and closes easily. Two fingers will do the job, thanks to a gas-charged damping strut that helps make sure it won't slam if you drop it.

i-FORCE 5.7-LITRE V8 The i-FORCE 5.7-litre V8 delivers 381 hp and 401 lbs. ft. of torque, regulated by a heavy-duty 6-speed Super ECT automatic transmission. Efficiency is boosted by Dual VVT-i (independently controlled on the intake and exhaust valves), a low-friction cam assembly, transmission and power steering coolers to reduce heat build-up under heavy loads. The castaluminum block saves weight, and the cylinders are lined with steel sleeves for maximum durability.

**DECK RAIL SYSTEM** Load up the Tundra's deep cargo bed and let the available and flexible Deck Rail System help secure the load.





i-FORCE 4.6-LITRE V8 The 310 hp i-FORCE 4.6-litre V8 has a 6-speed Super Electronically Controlled automatic transmission. Toyota's exclusive Dual Variable Valve Timing with intelligence optimizes the engine's volumetric efficiency to pump as much air as possible and extract maximum power. Peak torque is 327 lb.ft. at just 3,400 rpm. When towing heavy loads, response is there for powerful launches across a wide range of engine speeds. Uphill and downhill shift logic help control power for maximum efficiency on steep grades.





INTEGRATED HITCH
RECEIVER All Tundra 4x4
and 4x2 models feature our
standard heavy-duty towing
package which comes with
the hitch receiver integrated
into the frame.

MAXIMUM TOWING CAPACITY 10,800 LBS The sturdiest hauler in the lineup is the 5.7-litre Tundra 4X2 Regular Cab that can pull up to 4,895 kg (10,800 lbs).

TRAPEZOIDAL FRAME SECTION When you think of
suspension, you probably think about up-and-down
movement. But our engineers also thought about
lateral stability. The trapezoidal rear section of Tundra's
TripleTech™ frame allows the rear leaf springs to be
positioned toe-out, where the front is mounted farther
out than the rear. The result: The trapezoidal rear frame
section and the toe-out rear leaf springs combined
deliver superior lateral stability when cornering and
especially while towing heavy loads.

2-PIECE DRIVE SHAFT Double Cab and CrewMax Tundras are equipped with a 2-piece drive shaft that uses steel in the front half and aluminum in the rear to cut unsprung weight and reduce rotational mass for enhanced acceleration. On 4X4 models, the drive shaft uses large-diameter splines that allow the shaft length to adapt to articulation of the suspension and increase the drive shaft's ability to handle high

**6-SPEED AUTOMATIC** Tundra's 6-speed automatic gives it a wide overall gear range. That translates into a brisk acceleration at low-and mid-range rpm. And first gear's ratio is an extremely low 3.333 - ideal for serious towing.

# Regular Cab

With its deep cargo bed, Tundra's Regular Cab hauls a payload<sup>3</sup> up to 860 kg (1900 lbs) - 4x2 and can tow up to 4895 kg (10,800 lbs) - 4x2. Inside, a host of practical features help take the edge off a rough day. The headrests can be adjusted to let you keep your hard hat where it belongs – on your head. Behind the front seat is a large flat storage tray that can hold toolboxes and a small generator. Power, capacity and convenience, this truck is built for the way you work.





Long Bed

idard Bed

TOWING CAPACITY - 4580 to 4895 kg

PAYLOAD CAPACITY<sup>3</sup> - 690 to 860 kg

**FUEL CONSUMPTION<sup>2</sup> -** 15.2 City/10.9 Highway L/100 km

4x2 5.7-litre, i-FORCE V8 with automatic transmission

#### **SELECT FEATURES**

- 381 hp, 5.7-litre, i-FORCE V8, DOHC, 32-valve, Dual VVT-i engine with sequential multiport electronic fuel injection.
- Power-assisted, 4-wheel ventilated disc brakes.
- 6-speed, automatic, Super Electronically Controlled Transmission with overdrive.
- AM/FM CD/MP3/WMA player, audio auxiliary input jack,
   4-speakers.
- Direct tire pressure monitoring system.
- 4 pin/7 pin trailer wire harness, electronic trailer brake control connector, class IV weight distribution trailer hitch.
- Windshield wiper de-icer.





#### **A.** 4x4 Regular Cab 5.7-litre shown in Alpine White.

**B.** 4x4 Regular Cab with TRD Off-Road Package interior shown in Graphite fabric.

# Double Cab

With a Standard Bed or Long Bed, Tundra's Double Cab is big where it should be. There's ample room to stretch out and relax so your crew isn't cramped in the back. The rear doors open wide and are forward hinged with an impressive 80-degree opening so people and cargo can be easily loaded. The power and toughness of Tundra, with the size and space designed to make the workday easier.





Standard Bed

Long Bed

TOWING CAPACITY - 3765 to 4715 kg

PAYLOAD CAPACITY<sup>3</sup> - 565 to 655 kg

FUEL CONSUMPTION<sup>2</sup> - 14.8 City/10.3 Highway L/100 km

4x4 4.6-litre, i-FORCE V8 with automatic transmission

#### SELECT FEATURES

- 310 hp, 4.6-litre, i-FORCE V8, DOHC, 32-valve, Dual VVT-i engine with sequential multiport electronic fuel injection.
- 381 hp, 5.7-litre, i-FORCE V8, DOHC, 32-valve, Dual VVT-i engine with sequential multiport electronic fuel injection.
- Power-assisted, 4-wheel ventilated disc brakes.
- 6-speed, automatic, Super Electronically Controlled Transmission with overdrive, sequential shift mode, lock-up torque converter.
- AM/FM CD/MP3/WMA player, audio auxiliary input jack, 6-speakers.
- Windshield wiper de-icer.
- Easy lower and lift tailgate, cargo bed tie-downs and removable locking tailgate.
- Heated, power adjustable exterior mirrors.



**C.** The 40/20/40 split front bench seat has a fold-down console storage box to accommodate a variety of work items. **D.** The overhead sunglass storage allows easy access for your eyewear.









# CrewMax

CrewMax is a rugged truck that doubles as a comfortable mobile office with plenty of leg and headroom for you and your crew. CrewMax is available in two models: the SR5 and Limited. The Platinum package adds extra luxury touches like, power adjustable heated and ventilated captain's seats, woodgrain with chrome accents, and 20-inch multi-spoke rims.



Short Bed

**TOWING CAPACITY** - 4580 kg

PAYLOAD CAPACITY<sup>3</sup> - 590 to 600 kg

**FUEL CONSUMPTION**<sup>2</sup> - 16.7 City/12.1 Highway L/100 km 4x4 5.7-litre, i-FORCE V8 with automatic transmission

#### SELECT FEATURES

- 381 hp, 5.7-litre, i-FORCE V8, DOHC, 32-valve, Dual VVT-i engine with sequential multiport electronic fuel injection.
- Power-assisted, 4-wheel ventilated disc brakes.
- 6-Speed, automatic, Super Electronically Controlled Transmission with overdrive, transmission cooler, console mounted gate-type shifter.
- Integrated XM® satellite radio, Bluetooth®4 capability, USB audio input, in-dash 6-disc CD changer.
- Power adjustable driver's seat.
- Short bed (5.5 feet).
- Power vertically sliding rear window.
- Electric rear window defroster.

**A.** 4x4 CrewMax SR5 shown in Silver Sky Metallic. **B/C.** 4x4 CrewMax Limited interior shown in Graphite leather trim. For on-site meetings, the rear seat folds flat to create an expansive work surface. **D.** The innovative console storage box helps organize your hanging files, store a laptop computer and other work essentials.









# Safety

Because on-the-job safety is as important to us as it is to you, every Tundra protects you and your passengers with standard occupant safety features that includes dual-stage driver and front passenger airbags, front knee airbags, front seat-mounted side airbags, front and rear roll-sensing curtain shield airbags (Regular Cab-front curtain shield airbags).¹ With a reinforced cab and an extruded front bumper that helps transfer front-impact forces through the frame-rails and away from the people inside, Tundra is built to protect.





BIG VENTILATED DISC
BRAKES. Front and
rear (74 square
inches of swept
area, with 4 pistons
in front) ventilated
disc brakes quickly
and effectively shed
the extreme heat that
builds up when hauling
or towing the heaviest

# **STAR**SAFETY SYSTEM\*

2011 Tundra comes standard with the Star Safety System™. This integration of active safety features is designed to protect occupants by helping drivers avoid accidents in the first place. The Star Safety System™ includes Vehicle Stability Control (VSC),6 Traction Control (TRAC), Anti-lock Brake System (ABS), Electronic Brake-force Distribution (EBD), Brake Assist (BA),7 and Smart Stop Technology (SST).8

VSC VEHICLE STABILITY CONTROL<sup>6</sup>

TRAC TRACTION CONTROL

ABS ANTI-LOCK BRAKE SYSTEM

EBD ELECTRONIC BRAKE-FORCE DISTRIBUTION

BA BRAKE ASSIST<sup>7</sup>

SST SMART STOP TECHNOLOGY<sup>8</sup>

Toyota is the first full-line manufacturer to make all of the elements of the Star Safety System™ standard on every new 2011 vehicle. Visit **toyota.ca** for more details.

## Toyota Quality

Quality is built right into the production process from the selection of raw materials, right down to the vehicle's final inspection. And it is the responsibility of everyone to ensure the highest quality possible on each and every vehicle. It's through Toyota's philosophy of 'Kaizen' that we are always looking for ways to continually improve. That's how we make things better.

#### THE TOYOTA PRODUCTION

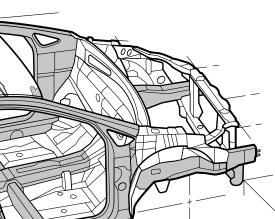
**PROCESS** is one that is constantly evolving. With our "Just-In-Time" practice, the goal is to make certain that during the manufacturing process, only what is needed gets produced. The result is twofold: because there's no excess supply, any issues are exposed and promptly resolved to ensure that everything off of the Toyota assembly line is of exceptional quality.



**THE HUMAN TOUCH.** As impressive as the machinery is, the achievement of perfect fit and finish is also the result of continuous human touch for every step of the way.

#### TOYOTA CANADA COLD RESEARCH CENTRE.

Located in Timmins, Ontario, our teams test Toyota vehicles in actual Canadian winter conditions at our cold weather testing track to ensure that they remain dependable throughout the long winter months.





For more information visit toyota.ca

### 2011 Colours







1G3 Magnetic Grey Metallic A,B,E,F,G





3L5 Radiant RedA,B,F



3R3 Barcelona Red Metallic<sup>A,B,D,F,G</sup>





8S6 Nautical Blue MetallicA,B,E,F

Please see your Toyota

### Interior colour options

<sup>A</sup> Graphite Fabric.

4T3 Pyrite Mica<sup>C,D,€</sup>

<sup>B</sup> Black Fabric.

202 Black<sup>A,B,E,F,G</sup>

- <sup>c</sup> Sand Beige Fabric.
- D Sand Beige Leather Trim.
- <sup>€</sup> Graphite Leather Trim.
- F Black Leather.
- <sup>G</sup> Red Rock Leather Trim.

## New vehicle warranty summary

NO DEDUCTIBLES - NO TRANSFER FEES

COMPREHENSIVE COVERAGE - 3 YEARS OR 60,000 KM This warranty includes 24 hour Roadside Assistance and other benefits, as well as coverage of repairs on any part of the vehicle that is defective in material or workmanship under normal use and maintenance. Different warranties apply to original tires.

**POWERTRAIN COMPONENTS - 5 YEARS OR 100,000 KM** This warranty covers repairs to powertrain components that are defective in material or workmanship under normal use and maintenance.

MAJOR EMISSION CONTROL COMPONENTS - 8 YEARS OR 130,000 KM This warrantu covers repairs to specified major emission components that are defective in material or workmanship under normal use and maintenance.

CORROSION PERFORATION - 5 YEARS UNLIMITED DISTANCE Any sheet metal found, under normal use, to have developed a perforation from corrosion due to defects in material or workmanship.

# Accessories

Personalize your vehicle to enhance its appearance and performance with Toyota Accessory Parts. Your Toyota Dealer can help you select the right accessories to suit your individual style. Many of Toyota's Accessory Parts can be residualized or advanced through Toyota Financial Services when purchased at the time of a new vehicle sale, and all are backed by a Toyota Warranty. To view a complete list of accessories specifically designed for your vehicle, visit **customizeyourtoyota.ca**, your local Dealer or toyota.ca.

Personalize your Tundra with interior and exterior accessories that suit your individual needs.

#### INTERIOR

All-Season Mats Bluetooth®4 Bongiovi Acoustics DPS Door Sill Protectors

#### **EXTERIOR**

Hitch Mounted Bike Carrier Hood Deflector Rear Bumper Step Remote Engine Start Running Boards Security System Side Step Bars 3" & 4" Oval Side Window Visors Skid Plate

Towing Accessories

Towing Mirrors

#### **BED ACCESSORIES**

Bed Divider Bed Extender Bed Liner Bed Rail w/Cleats Hard/Soft Trifold Tonneau Cover


TRD Air Filter TRD Big Brake Kit TRD Oil Cap TRD Oil Filter TRD Performance Brake Pads Suspension Kit







Side Step Bars 4" Oval



TRD Big Brake Kit



All-Season Mats





**Running Boards** 



Bed Extender

Cargo Mat Cargo Net Block Heater

#### TRD ACCESSORIES

TRD Performance TRD Rear Sway Bar



Rear Bumper Step

Side Window Visors, Towing Mirrors and Running Board.

**Hood Deflector** 



Bed Liner

### Discover more with Toyota

At Toyota, our goal is to continuously make things better for you. That's why we offer a wide range of programs and services before and after your vehicle purchase designed to help make your Toyota experience the best it can be.



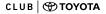
Fewer emissions and pollutants.† More kilometres on less fuel. And designed with power and performance in mind. Available in Prius, Camry and Highlander, these latest generation Toyota hybrids offer you the best



Toyota Dealers are dedicated to making the experience of owning a Toyota both satisfying and rewarding. We service your Toyota the way we built it. So you can count on quality parts and professional service.



If you're looking at leasing or financing, we're here to help. We provide competitive interest rates, flexible terms, and an easy online pre-approval process. The toughest decision should be choosing which Toyota you want. Visit us at www.toyotafinancialservices.ca.



CLUB TOYOTA Enhance your Toyota ownership experience by joining Club Toyota – a complimentary and exclusive online service for Toyota owners. Benefit from an abundance of interactive services, and information conveniently at your fingertips. Register today at **clubtoyota.ca**.



With Extra Care Protection you receive inflation protected coverage from mechanical failures, road emergencies, and much more. It's affordable peace of mind. Consult your Toyota Dealer for details.



The Toyota Mobility program is dedicated to addressing the transportation needs of Toyota Owners who have a disability, or know a family member with a disability or mobility issue. The program offers cash assistance, resource information and financing for adaptive equipment for their vehicle.



All new Toyota cars and trucks include a full tank of gas, roadside

# Working together to make things better.

Through education, inspiration, financial support and a long standing commitment to the environment, Toyota Canada is proud to contribute to the Toyota Canada Foundation and to various community programs that are devoted to the betterment of our planet. To learn more about how we are working to make things better, visit us at toyota.ca











Toyota Canada Inc. and its Dealerships partnered with Evergreen in 2000 to create the Toyota Evergreen Learning Grounds Program, that is transforming Canadian school grounds into natural learning environments. For more information visit evergreen.ca



#### Special Olympics Canada

Touota Canada Inc. and its Dealers are National Sponsors of Special Olympics Canada, which is dedicated to making a difference in the lives of Special Olympics athletes. Toyota Canada Inc. reaches out to Special Olympics athletes whenever possible through participation in events at a local, regional, provincial and national level. For more information visit specialolympics.ca



#### Toyota Earth Day Scholarship Program

The Toyota Earth Day Scholarship Program was established to recognize and reward graduating high school students who have distinguished themselves through environmental, volunteer and academic excellence. This year, 20 scholarships will be awarded coast to coast, allowing Canada's future environmental leaders to continue their studies. For more information visit earthday.ca

#### 2011 Tundra 4x4 Features

	itegu	liar Cab		Doub	ie cab		CIEV	viviax
	Std	Long	Std	SR5 Std	Long	Ltd Std	SR5 Short	Ltd Sho
INTERIOR	5.7L	5.7L	4.6L	5.7L	5.7L	5.7L	5.7L	5.7
AM/FM CD/MP3/WMA Player, Audio Auxiliary Input Jack, Antenna Pole	•	•	•	•	_	_	_	_
M/FM CD/MP3/WMA Player, Audio Auxiliary Input Jack, Integrated XM® Satellite Radio,								
Sluetooth®4 Capability, Steering Wheel Audio Controls, USB Audio Input, Antenna Pole	_	-	_	_	•	_	•	-
BL® Audio, AM/FM CD/MP3/WMA In-Dash 6-Disc Changer, Audio Auxiliary Input Jack,								
ntegrated XM® Satellite Radio, Bluetooth®4 Capability, Steering Wheel Audio Controls,								
JSB Audio Input, Antenna Pole, 400–Watt Sound System	-	-	-	-	-	•	-	•
-Speakers	•	•	-	-	-	-	-	_
5-Speakers		-	•	•	•	-	•	_
LO-Speakers		-	-	-	-	•	-	_
12-Speakers		-	_	_	-	_	-	•
Dual Zone Climate Control, Cabin Air Filter	•	•	•	•	•	-	•	-
Dual Zone Automatic Climate Control, Cabin Air Filter	-	_	_	-	-	•	-	•
Rear Seat Heater Ducts	-	-	•	•	•	•	•	•
Full Fabric Seat Material	•	•	-	-	-	-	-	_
Premium Cloth Seat Material	-	-	•	•	•	-	•	-
Leather Seat Surfaces, Leather-Wrapped Steering Wheel,								
Voodgrain & Leather-Wrapped Shift Knob	-	-	-	-	-	•	-	_
10/20/40 Split Front Bench Seat	•	•	•	•		_	_	_
Oriver & Front Passenger Bucket Seats	_			_	•	•	•	•
Power 8-Way Driver Seat	-	-	-	-	•	-	•	_
Heated Driver & Front Passenger Seats		-	-	-	-	•	-	•
Oriver Seat w/Recline, Fore/Aft Adjustments	•	•	•	•	-	-	-	_
Driver Seat Cushion-Height Adjustment		-	•	•	-	-	-	_
Front Passenger Seat w/Recline, Fore/Aft Adjustments	•	•	•	•	•	_	•	_
Front Passenger Seat Fold-Down Seat Back	•	•	-	-	-	-	-	_
ower 10-Way Driver & Power 4-Way Front Passenger Seat w/Recline, Fore/Aft, .umbar Support, Cushion-Height Adjustments, Driver Seat Memory System	-	-	-	-	-	•	-	•
0/40 Split Rear Bench Seat w/Fold-Up Seat Cushions	-	-	•	•	•	•	-	-
0/40 Split Rear Bench Seat w/Slide, Recline, Fold-Down Seat Back & Centre Armrest	-	-	-	-	-	-	•	•
All-Position Vertically Adjustable Headrests	•	•	•	•	•	•	•	•
ower Door Locks	-	-	•	•	•	•	•	•
Power Windows w/Driver Side Auto-Down	-	-	•	•	•	•	•	•
ixed Rear Window	•	•	•	•	-	-	-	-
liding Rear Window	-	-	-	-	•	-	-	-
ower Sliding Rear Window	-	-	-	-	-	•	-	-
ower Vertical Sliding Rear Window	-	-	-	-	-	-	•	•
Vater Temperature Gauge, Tachometer, Automatic Transmission Oil Temperature Gauge	•	•	•	•	•	•	•	•
Outside Temperature Gauge	-	-	•	•	•	•	•	•
Optitron Gauges, Multi-Information Display	-	-	-	-	-	•	-	•
rip Computer	-	-	-	-	•	•	•	•
Oual Vanity Mirrors	-	-	•	•	•	-	•	-
Auto-Dimming Rear View Mirror w/Digital Compass	-	-	-	-	•	-	•	-
Dual Illuminated Vanity Mirrors, Auto-Dimming Rear View Mirror w/Digital Compass & Backup Camera	_	_	_	_	_	•	_	
> = Standard —= Not Available								_

■ = Stallua	ııu —	= 11	IJι.	Н٧	dlld

	Regu	ılar Cab		Doub	le Cab		Crev	νMa
				SR5		Ltd	SR5	L
DIFFERENCE ( U.D.	Std	Long	Std	Std	Long	Std	Short	
INTERIOR (cont'd)	5.7L	5.7L	4.6L	5.7L	5.7L	5.7L	5.7L	5.
Fabric Door Trim	-	-	•	•	•	-	•	
Simulated Leather Door Trim	-	-	-	-	-	•	-	•
Woodgrain Trim	-	-	-	-	-	•	-	•
Silver Painted Inner Door Handles	_	-	-	-	-	•	-	-
4-Spoke Tilt Steering Wheel	•	•	•	•	-	-	-	_
4-Spoke Tilt & Telescopic Steering Wheel	_	-	-	-	•	-	•	_
4-Spoke Power Tilt & Telescopic Steering Wheel w/Memory	-	-	-	-	-	•	-	-
Vinyl Floor	•	•	-	-	-	-	-	_
Carpeting, Carpet Floor Mats	-	-	•	•	•	•	•	-
Cruise Control, Digital Clock	•	•	•	•	•	•	•	-
Front Console Storage Box w/Lid, Overhead Console Box	_	-	-	-	•	•	•	-
Driver & Front Passenger Seat Back Pockets	_	-	-	-	-	•	-	-
Under Rear Seat Storage Trays	_	-	-	-	•	-	-	_
Integrated Garage Door Opener	-	-	-	-	•	•	•	-
Front Cupholders	•	•	-	-	-	-	-	_
Front & Rear Cupholders	-	-	•	•	•	•	•	-
Retained Accessory Power	-	-	•	•	•	•	•	•
Accessory Power Outlet (12v)	•	•	•	•	•	•	•	•
Front Door Courtesy Lamps, Keyless Entry	_	-	•	•	•	•	•	•
Illuminated Entry	•	•	•	•	•	•	•	•
SAFETY								

Regular Cab Double Cab CrewMax

SAFETY								
Star Safety System <sup>TM</sup> – includes Vehicle Stability Control (VSC) <sup>6</sup> ,  Traction Control (TRAC), Anti-lock Brake System (ABS), Electronic  Brake-force Distribution (EBD), Brake Assist (BA) <sup>7</sup> & Smart Stop Technology (SST) <sup>8</sup>	•	•	•	•	•	•	•	•
Dual-Stage Driver & Passenger Airbag Supplemental Restraint System (SRS) <sup>1</sup>	•	•	•	•	•	•	•	•
Front Passenger Airbag Occupancy Classification Indicator	•	•	•	•	•	•	•	•
Front Seat-Mounted Side Airbags [SRS] <sup>1</sup>	•	•	•	•	•	•	•	•
Front Knee Airbags (SRS) <sup>1</sup>	•	•	•	•	•	•	•	•
Roll-Sensing Front Head/Side Curtain Airbags (SRS) <sup>1</sup>	•	•	-	-	-	-	-	-
Roll-Sensing Front & Rear Head/Side Curtain Airbags (SRS) <sup>1</sup>	-	-	•	•	•	•	•	•
Head/Side Curtain Airbags Off Switch	•	•	•	•	•	•	•	•
Front Passenger Airbag Off Switch	•	•	-	-	-	-	-	-
Child Protector Rear Door Locks	-	-	•	•	•	•	•	•
Anchor Points for Child Restraint Seats	•	•	•	•	•	•	•	•
All-Position 3-Point Lap & Shoulder Belts	•	•	•	•	•	•	•	•
Adjustable "B" Pillar Shoulder Belt Anchors	•	•	•	•	•	•	•	•
Front Tow Hook	•	•	•	•	•	•	•	•
Vehicle Anti-Theft System	-	-	-	-	-	•	-	•
Engine Immobilizer	•	•	•	•	•	•	•	•
Front & Rear Clearance Sonar	-	-	-	-	-	•	-	•
Automatic Transmission Oil Temperature, Low Fuel, Low Washer Fluid								
& Door Ajar Warning Indicators	•	•	•	•	•	•	•	•
Direct Tire Pressure Monitoring System	•	•	•	•	•	•	•	•

### 2011 Tundra 4x4 Features

	Regu	lar Cab	Double Cab				Crev	vMax
	Std	Long	Std	SR5 Std	Long	Ltd Std	SR5 Short	Ltd Short
EXTERIOR	5.7L	5.7L	4.6L	5.7L	5.7L	5.7L	5.7L	5.7L
18" Styled Steel Wheels	•	•	•	•	_	_	_	_
18" Aluminum Alloy Wheels, Wheel Locks	-	-	-	-	•	-	•	_
20" 5-Spoke Aluminum Alloy Wheels, Wheel Locks	-	-	-	-	-	•	-	•
3-Foot Cargo Bed	-	•	-	-	•	-	-	_
5.5-Foot Cargo Bed	•	-	•	•	-	•	-	_
5.5-Foot Cargo Bed	-	-	-	-	-	-	•	•
High Solar Energy Absorbing Window Glass	•	•	•	•	-	-	-	-
Rear Window Privacy Glass	-	-	-	-	•	•	•	•
Dual Heated, Power Adjustable Foldable Mirrors	•	•	•	•	•	•	•	•
Dual, Power Folding Auto-Dimming Side View Mirrors w/Integrated								
Signal Lamps & Memory System		_	_	_	_	•	_	•
extendable Heated, Power Adjustable Mirrors w/Turn Signals		•	_	_	•	_	•	_
Front & Rear Splash Guards	•	•	•	•	•	•	•	•
Heavy Duty Tow Hitch Receiver, 4 Pin/7 Pin Trailer Wire Harness, Electronic Frailer Brake Control Connector, Class IV Weight Distribution Trailer Hitch	•	•	•	•	•	•	•	•
Black Door & Tailgate Handles	•	•	•	•	•	-	•	-
Black Resin Front Bumper, Black Steel Rear Step Bumper, Black Resin Front Grille	•	•	-	-	-	-	-	-
Coloured Resin Front Bumper	-	-	•	•	•	•	•	•
Chrome Grille, Chrome Rear Step Bumper	-	-	•	•	•	•	•	•
imited Grade Front Grille	-	-	-	-	-	•	-	•
Chrome Mirrors & Chrome Finished Door Handles	-	-	-	-	-	•	-	•
Power Tilt/Slide Moonroof w/Sunshade	-	-	-	-	-	-	-	•
2-Speed Wipers, Windshield Wiper De-Icer	•	•	-	-	-	-	-	-
/ariable Intermittent Wipers, Windshield Wiper De-Icer	-	-	•	•	•	•	•	•
Electric Rear Window Defroster	-	-	-	-	-	-	•	•
Automatic Headlamp System	-	-	-	-	-	•	-	•
Adjustable Headlamp Levelling System	-	-	-	-	•	•	•	•
Automatic Headlamp Cancel Function	•	•	•	•	•	-	•	-
Fog Lamps	-	-	-	-	•	•	•	•
Bed Rail Caps, Cargo Bed Tie-Downs	•	•	•	•	•	•	•	•
Easy Lower & Lift Tailgate Removable Locking Tailgate	•	•	•	•	•	•	•	•
Bed Rail System, Tie-Down Cleats (Set of 4)	-	-	-	-	-	•	•	•

● = Standard ○ = Optional — = Not Available

	Regu	lar Cab			le Cab		Crev	иMa
	Std	Long	Std	SR5 Std	Long	Ltd Std	SR5 Short	Lto
PACKAGES	5.7L	5.7L	4.6L	5.7L	5.7L	5.7L	5.7L	5.7
Regular Cab TRD Off-Road Package:  Bed Rail System, Tie-Down Cleats, Keyless Entry, Power Door Locks & Windows w/Driver Side Auto Down, Console Mounted Gate-Type Shifter Lever, Tilt & Telescopic Steering Wheel, Integrated XM® Satellite Radio, Bluetooth® Capability, Steering Wheel								
Audio Controls, USB Audio Input, Premium Cloth Seats, Front Bucket Seats w/Recline, Front Passenger Flat Folding Seat, Sliding Rear Window, Front Console Box,								
Auto-Dimming Rear View Mirror w/Digital Compass, Carpeting, Carpet Floor Mats, Vehicle Anti-Theft System, Integrated Garage Door Opener, Colour-Keyed & Chrome Front Bumper, Chrome Grille & Rear Step Bumper, Variable Intermittent Wipers, 18" Aluminum Alloy Wheels w/Wheel Locks, P275/65R18 Raised White Letter Tires,								
Front & Rear Bilstein Shock Absorbers, Outside Temperature Gauge, Automatic Transmission Oil Temperature Gauge, Fog Lamps, TRD Decals, Silver Accented Instrument Panel, Rear Privacy Glass, Fuel Tank Protector, Footwell Lamps,								
Glove Box Lamp, Map Lamps	0	-	-	-	-	-	-	_
Regular Cab SR5 Package:  Bed Rail System, Tie-Down Cleats, Power Door Locks & Windows w/Driver Side Auto Down, Keyless Entry, Premium Cloth Seats, Front Passenger Flat Folding Seat, Sliding Rear Window, Colour-Keyed & Chrome Front Bumper, Chrome Grille & Rear Step Bumper, Variable Intermittent Wipers, Carpeting, Carpet Floor Mats, 18" Aluminum Alloy Wheels w/Wheel Locks, P275/65R18 Tires, SR5 Badges, Outside Temperature Gauge, Silver Accented Instrument Panel, Rear Privacy Glass, Footwell Lamps, Glove Box Lamp	_	0	_	_	_	_	_	_
Oouble Cab Upgrade Package:								
Front Bucket Seats, Power 8-Way Driver Seat, Console Mounted Gate-Type Shifter Lever, Tilt & Telescopic Steering Wheel, Rear Privacy Glass, Overhead Console Box, Sliding Rear Window, Front Console Box, Auto-Dimming Rear View Mirror w/Digital Compass, 18" Aluminum Alloy Wheels w/Wheel Locks, P275/65R18 Tires, Trip Computer, Under Rear Seat Storage Trays, Integrated Garage Door Opener, Fog Lamps, Integrated XM® Satellite Radio, Bluetooth® Capability, Steering Wheel Audio Controls, USB Audio Input, Map Lamps	_	_	0	0	_	_	_	_
Double Cab TRD Off-Road Package:								
Upgrade Package plus: Front & Rear Bilstein Shock Absorbers, Bed Rail System, Tie-Down Cleats, Power Sliding Rear Window, Raised White Letter Tires, Unique Alloy Wheels, TRD Decals, Adjustable Headlamp Levelling System, Vehicle Anti-Theft System,								
Front & Rear Clearance Sonar, Fuel-Tank Protector	-	-	0	0	-	-	-	-

#### Regular Cab | Double Cab | CrewMax Std Long Std Std Long Std Short Short PACKAGES (cont'd) 5.7L 5.7L 4.6L 5.7L 5.7L 5.7L 5.7L 5.7L Double Cab Leather & Navigation Package: Upgrade Package plus: DVD Based Navigation System, 5 Bed Rail System, Tie-Down Cleats, Power Sliding Rear Window, Leather Seat Surfaces, Heated Front Seats, Front & Rear Clearance Sonar, Adjustable Headlamp Levelling System, Vehicle Anti-Theft System [Delete Integrated XM® Satellite Radio, Bluetooth®4 Capability, Steering Wheel Audio Controls, USB Audio Input) - - - 0 - - -Double Cab Long Bed Upgrade Package: Bed Rail System, Tie-Down Cleats, Power Sliding Rear Window, Front & Rear Clearance Sonar, Vehicle Anti-Theft System - - - - 0 - - -Double Cab LTD Navigation Package: DVD-Based Navigation System<sup>5</sup> w/Backup Camera, 7.0" LCD Display, XM® Real-Time Traffic Capability, 4-Disc CD Changer (Delete 6-Disc CD Changer) - - - - - 0 - -CrewMax - 4x4 TRD Off-Road Package: Front & Rear Bilstein Shock Absorbers, P275/65R18 Raised White Letter Tires, Unique Alloy Wheels, Front & Rear Clearance Sonar, Power Moonroof, Auto-Dimming Rear View Mirror w/Backup Camera & Digital Compass, Vehicle Anti-Theft System, TRD Decals, Fuel Tank Protector - - - - - 0 -CrewMax Platinum Package: Perforated Leather Seat Surfaces, Driver & Front Passenger Heated & Ventilated Bucket Seats, Power Front Windows w/Auto Up/Down, Chrome Inner Door Handles, 20" Multi-Spoke Aluminum Alloy Wheels, Colour-Keyed & Chrome Front Bumper, Woodgrain & Leather-Wrapped Steering Wheel, Interior Chrome Trim, Platinum Badges – – – – – – O CrewMax LTD Navigation Package: Platinum Package plus: DVD-Based Navigation System<sup>5</sup> w/Backup Camera, 7.0" LCD Display, XM® Real-Time Traffic Capability, 5 4-Disc CD Changer (Delete 6-Disc CD Changer) Bed Liner Package: Bed Liner 0 0 0 0 0 0 0

### 2011 Tundra 4x4 Specifications

P275/55R20, All-Season Radials, P255/70R18 Temporary Spare w/Steel Wheel

		Regu	lar Cab		Doubl	le Cab		Crev	vMax
		Std	Long	Std	SR5 Std	Long	Ltd Std	SR5 Short	Ltd Short
MECI	HANICAL	5.7L	5.7L	4.6L	5.7L		5.7L	5.7L	5.7L
v/Inte	e tre, i-FORCE V8, DOHC, 32-Valve, Dual Variable Valve Timing Illigence (Dual VVT-i), Sequential Multiport Electronic Fuel Injection, e Oil Cooler	_	_	•	_	_	_	_	_
5.7 Lit v/Inte	tre, i-FORCE V8, DOHC, 32-Valve, Dual Variable Valve Timing !ligence (Dual VVT-i), Sequential Multiport Electronic Fuel Injection, e Oil Cooler	•	•	_	•	•	•	•	•
<b>mpr</b> .0.2:1	ession Ratio	•	•	•	•	•	•	•	•
310 hp	p (231 kW) @ 5,600 rpm	_	_	•	_	_	_	_	-
	p (284 kW) @ 5,600 rpm	•	•	-	•	•	•	•	•
rque 327 lb	• v.ft. (443 N.m.) @ 3,400 rpm	_	_	•	_	_	_	_	_
101 lb	n.ft. (544 N.m.) @ 3,600 rpm	•	•	-	•	•	•	•	•
•	nsion Independent Coil Springs, High-mounted, Double-Wishbone w/Stabilizer Bar & Gas-Filled Shock Absorbers	•	•	•	•	•	•	•	•
Rear:	Rear Live Axle w/Multi-Leaf Spring Suspension & Staggered Outboard-Mounted Gas-Filled Shock Absorbers	•	•	•	•	•	•	•	•
ront/	Rear: Bilstein Shock Absorbers	0	-	0	0	-	-	0	-
ractio	r <b>ain</b> natic Limited Slip Rear Differential, Vehicle Stability Control (VSC) <sup>6</sup> w/Active on Control (A-TRAC), One-Touch 4WD, Engine & Transfer Case Protector Plates, e Undercover	•	•	•	•	•	•	•	•
S-Spe	nission ed, Automatic, Super Electronically Controlled Transmission (Super ECT), ntial Shift Mode, Overdrive, Tow/Haul Mode, Lock-Up Torque Converter	•	•	•	•	•	•	•	•
	mission Cooler, Automatic Transmission Fluid Warmer	•	•	•	•	•	•	•	•
	n Shifter	•	•	•	•	0	0	_	_
onso	le Mounted Gate-Type Shifter	_	_	_	_	•	•	•	•
<b>akes</b> ower		•	•	•	•	•	•	•	•
<b>eerir</b> Rack 8	n <b>g</b> e Pinion w/Variable Power Assist	•	•	•	•	•	•	•	•
res									
	70R18, All-Season Radials, Temporary Spare w/Steel Wheel	•	•	•	•	-	-	-	-
	65R18, All-Season Radials, Temporary Spare w/Steel Wheel	-	-	0	0	•	-	•	-
275/	65R18, Raised White Letter Tires, Temporary Spare w/Steel Wheel	0	-	0	0	-	-	0	-

0 - 0 0 - • - •

14

# 2011 Tundra 4x4 Specifications Regular Cab | Double Cab | CrewMax

	•	Reg	ular Cab		Doub	le Cab		Crev	vMax
		Std	Long	Std	SR5 Std	Long	Ltd Std	SR5 Short	Ltd Short
DIMENSIONS	mm (in.)	5.7L		4.6L	5.7L	5.7L	5.7L	5.7L	5.7L
Length	5329 (209.8)	•	_	_	_	_	_	-	_
•	5810 (228.7)	_	•	•	•	-	•	•	•
	6290 (247.6)	_	_	-	-	•	-	-	-
Width	2030 (79.9)	•	•	•	•	•	•	•	•
Height (Unloaded)	1935 (76.2)	•	•	-	-	•	-	-	-
	1940 (76.3)	-	-	•	•	-	•	•	•
Cargo Bed Length	2480 (97.6)	_	•	-	-	•	-	-	-
	2000 (78.7)	•	-	•	•	-	•	-	-
	1695 (66.7)	_	-	-	-	-	-	•	•
Cargo Bed Width (Between Wheel Wells)	1270 (50.0)	•	•	•	•	•	•	•	•
Cargo Bed Depth	564 (22.2)	•	•	•	•	•	•	•	•
Wheelbase	3220 (126.8)	•	-	-	-	-	-	-	-
	3700 (145.6)	-	•	•	•	-	•	•	•
	4180 (164.5)	-	-	-	-	•	-	-	-
Track	Front: 1725 (67.9)	•	•	•	•	•	•	•	•
	Rear: 1725 (67.9)	•	•	•	•	•	•	•	•
Seating Capacity	2	0	-	-	-	-	-	-	-
	3	•	•	-	-	-	-	-	-
	5	-	-	0	0	•	•	•	•
	6	-	-	•	•	-	-	-	-
Headroom	Front: 1021 (40.2)	•	•	•	•	•	•	•	•
	<b>Rear:</b> 983 (38.7)	-	-	•	•	•	•	•	•
Legroom	Front: 1079 (42.5)	•	•	•	•	•	•	•	•
	<b>Rear:</b> 882 (34.7)	-	-	•	•	•	•	-	-
	<b>Rear:</b> 1131 (44.5)	-	-	-	-	-	-	•	•
Shoulder Room	Front: 1692 (66.6)	•	-	•	•	•	•	•	•
	Front: 1694 (66.7)	-	•	-	-	-	-	-	-
	<b>Rear:</b> 1668 (65.7)	-	-	•	•	•	•	-	-
	<b>Rear:</b> 1662 (65.4)	-	-	-	-	-	-	•	•
Ground Clearance	275 (10.8)	•	-	•	-	-	-	-	-
	270 (10.6)	-	•	-	•	•	-	•	-
	265 (10.4)	-	-	-	-	-	•	-	•
Approach Angle (degrees)	28	•	•	-	-	-	-	-	•
	29	-	-	•	•	•	•	•	-
Departure Angle (degrees)	27	•	-	-	-	-	-	-	-
	21	-	•	-	-	-	-	-	-
	20	_	-	•	•	•	•	•	•

<sup>● =</sup> Standard ○ = Optional — = Not Available

			Regu	lar Cab		Doub	le Cab		Crev	vMa
			Std	Long	Std	SR5 Std	Long	Ltd Std	SR5 Short	Lt Sh
CURB WEIGHT	kg (lb.)		5.7L	5.7L	4.6L	5.7L	5.7L	5.7L	5.7L	5
	2304 (5080)		•	_	_	_	-	_	-	
	2350 (5180)		-	•	-	-	-	-	-	
	2443 (5385)		-	-	•	-	-	-	-	
	2476 (5460)		-	-	-	•	-	-	-	
	2567 (5660)		-	-	-	-	•	-	-	
	2486 (5480)		-	-	-	-	-	•	-	
	2551 (5625)		-	-	-	-	-	-	•	
	2561 (5645)		-	-	-	-	-	-	-	
TOWING CAPACITY	kg (lb.)									
	4580 (10100)		•	-	-	-	•	-	•	
	4760 (10500)		-	•	-	-	-	-	-	
	3760 (8300)		-	-	•	-	-	-	-	
	4670 (10300)		-	-	-	•	-	-	-	
	4625 (10200)		-	-	-	-	-	•	-	
PAYLOAD <sup>3</sup>	kg (lb.)									
	690 (1530)		•	-	-	-	-	-	-	
	830 (1835)		-	•	-	-	-	-	-	
	565 (1255)		-	-	•	-	-	-	-	
	630 (1395)		-	-	-	•	-	-	-	
	615 (1365)		-	-	-	-	•	-	-	
	645 (1430)		-	-	-	-	-	•	-	
	600 (1325)		-	-	-	-	-	-	•	
	590 (1310)		-	-	-	-	-	-	-	
TURNING CIRCLE	m (ft.)									
	12.0 (39.2)		•	-	-	-	-	-	-	
	13.4 (44.0)		-	•	•	•	-	•	•	
	14.9 (49.0)		-	-	-	-	•	-	-	
FUEL CAPACITY	litres (gal)									
	100 (22.0)		•	•	•	•	•	•	•	
FUEL CONSUMPTION RATING <sup>2</sup>	1 /100 km	ana (ianaviel eellee)								
Cir lu: 1 /C 1: 1		mpg (imperial gallon)								
City/Highway/Combined	14.8/10.3/12.8	19/27/22		-	•	-	-	-	-	
	16.7/12.1/14.6	17/23/19	•	•	-	•	•	•	•	

### 2011 Tundra 4x2 Features

ZUII TUITUI 4XZ FEdiules			
Reg	ular Cab	-	
	Long	Std Std	₹5 Long
INTERIOR	5.7L	4.6L	5.7L
AM/FM CD/MP3/WMA Player, 4-Speakers, Audio Auxiliary Input Jack, Antenna Pole	•	_	_
AM/FM CD/MP3/WMA Player, 6-Speakers, Audio Auxiliary Input Jack, Antenna Pole	_	•	_
AM/FM CD/MP3/WMA Player, 6-Speakers, Audio Auxiliary Input Jack, Integrated XM® Satellite Radio,			
Bluetooth®4 Capability, Steering Wheel Audio Controls, USB Audio Input, Antenna Pole	-	-	•
Dual Zone Climate Control, Cabin Air Filter	•	•	•
Rear Seat Heater Ducts	-	•	•
Full Fabric Seat Material	•	-	-
Premium Cloth Seat Material		•	•
40/20/40 Split Front Bench Seat	•	•	-
Driver & Front Passenger Bucket Seats		-	•
Driver Seat w/Recline, Fore/Aft Adjustments	•	•	-
Driver Seat Cushion-Height Adjustment	-	•	-
Power 8-Way Driver Seat w/Recline, Fore/Aft, Cushion-Height Adjustments	_	-	•
Front Passenger Seat w/Recline, Fore/Aft Adjustments	•	•	•
Front Passenger Seat Fold-Down Seat Back	•	-	-
60/40 Split Rear Bench Seat w/Fold-Up Seat Cushions	_	•	•
All-Position Vertically Adjustable Headrests	•	•	•
Power Door Locks	_	•	•
Power Windows w/Driver Side Auto-Down	-	•	•
Fixed Rear Window	•	•	-
Sliding Rear Window	_	-	•
Voltmeter, Water Temperature Gauge, Dual Trip Odometer, Tachometer, Automatic Transmission Oil Temperature Gauge	•	•	•
Outside Temperature Gauge		•	•
Dual Vanity Mirrors		•	•
Auto-Dimming Rear View Mirror w/Digital Compass	_	-	•
4-Spoke Tilt Steering Wheel	•	•	-
4-Spoke Tilt & Telescopic Steering Wheel	_	-	•
Fabric Door Trim	_	•	•
Vinyl Floor	•	-	-
Carpeting, Carpet Floor Mats	_	•	•
Cruise Control	•	•	•
Digital Clock	•	•	•
Front Console Storage Box w/Lid, Overhead Console Box		-	•
Under Rear Seat Storage Trays		-	•
Integrated Garage Door Opener		-	•
Overhead Sunglass Storage	•	•	•
Front Cupholders	•	-	-
Front & Rear Cupholders		•	•
Retained Accessory Power		•	•
Accessory Power Outlet (12v)	•	•	•
Footwell Lamps, Glove Box Lamp		•	•
Map Lamps	-	-	•
Keyless Entry Control of the Control	-	•	•
Illuminated Entry	•	•	•

	Regular Cab	Doub	le Cab
	Long	SR Std	5 Long
EXTERIOR	5.7L	4.6L	5.7L
18" Styled Steel Wheels	•	•	-
18" Aluminum Alloy Wheels, Wheel Locks	_	-	•
3-Foot Cargo Bed	•	-	•
6.5-Foot Cargo Bed	-	•	-
High Solar Energy Absorbing Window Glass	•	•	•
Rear Window Privacy Glass	-	-	•
Foldable Mirrors	•	•	•
Dual Heated Power Adjustable Mirrors	-	•	-
Extendable Heated, Power Adjustable Mirrors w/Turn Signals	•	-	•
Front & Rear Splash Guards	•	•	•
Heavy Duty Tow Hitch Receiver, 4 Pin/7 Pin Trailer Wire Harness, Electronic Trailer Brake Control Prewire, Class IV Weight Distribution Trailer Hitch	•	•	•
Black Door & Tailgate Handles	•	•	•
Black Resin Front Bumper	•	-	-
Coloured Resin Front Bumper	_	•	•
Black Resin Front Grille	•	-	-
Chrome Grille	-	•	•
Black Steel Rear Step Bumper	•	-	-
Chrome Steel Rear Step Bumper	-	•	•
2-Speed Wipers, Windshield Wiper De-Icer	•	-	-
Variable Intermittent Wipers, Windshield Wiper De-Icer	-	•	•
Adjustable Headlamp Levelling System	-	-	•
Automatic Headlamp Cancel Function	•	•	•
Fog Lamps	_	-	•
Bed Rail Caps	•	•	•
Easy Lower & Lift Tailgate, Removable Locking Tailgate	•	•	•

16

#### 2011 Tundra 4x2 Features

2011 Tundra 4X2 Features			
	Regular Cab	_	
	Long	SR Std	Long
SAFETY	5.7L	4.6L	5.7L
Star Safety System <sup>TM</sup> – includes Vehicle Stability Control (VSC) <sup>6</sup> , Traction Control (TRAC), Anti-lock Brake System (ABS), Electronic Brake-force Distribution (EBD), Brake Assist (BA) <sup>7</sup> & Smart Stop Technology (SST) <sup>8</sup>	•	•	•
Dual-Stage Driver & Passenger Airbag Supplemental Restraint System (SRS) <sup>1</sup>	•	•	•
Front Passenger Airbag Occupancy Classification Indicator	•	•	•
Front Seat-Mounted Side Airbags (SRS)¹	•	•	•
Front Knee Airbags (SRS)¹	•	•	•
Roll-Sensing Front Head/Side Curtain Airbags (SRS)¹	•	-	-
Roll-Sensing Front & Rear Head/Side Curtain Airbags (SRS)¹	-	•	•
Front Passenger Airbag Off Switch	•	-	-
Head/Side Curtain Airbags Off Switch	•	•	•
Child Protector Rear Door Locks	-	•	•
Anchor Points for Child Restraint Seats	•	•	•
All-Position 3-Point Lap & Shoulder Belts	•	•	•
Adjustable "B" Pillar Shoulder Belt Anchors	•	•	•
Engine Immobilizer	•	•	•
Automatic Transmission Oil Temperature, Low Fuel, Low Washer Fluid & Door Ajar Warning Indicators	•	•	•
Direct Tire Pressure Monitoring System	•	•	•
PACKAGES			
Regular Cab SR5 Package:  Bed Rail System, Tie-Down Cleats, Power Door Locks & Windows, Silver Accented Instrument Panel Centre Cluste Keyless Entry, Sliding Rear Window, Rear Privacy Glass, Premium Cloth Seats, Front Passenger Flat Folding Seat, Colour-Keyed & Chrome Front Bumper, Chrome Grille & Rear Bumper, Variable Intermittent Wipers, Carpeting, Carpet Floor Mats, 18" Aluminum Alloy Wheels w/Wheel Locks, P275/65R18 Tires, Outside Temperature Gauge, SR5 Badges, Footwell Lamps, Glove Box Lamp	r, O	_	_
Double Cab SR5 Package:			
Front Bucket Seats, Power 8-Way Driver Seat, Console Mounted Gate-Type Shifter Lever, Tilt & Telescopic			

- 0 -

0 0 0

Steering Wheel, Rear Privacy Glass, Overhead Console Box, Sliding Rear Window, Front Console Box, Auto-Dimming Rear View Mirror w/Digital Compass, 18" Aluminum Alloy Wheels w/Wheel Locks, P275/65R18 Tires, Under Rear Seat Storage Trays, Integrated Garage Door Opener, Fog Lamps, Map Lamps, Integrated XM® Satellite Radio, Bluetooth® Capability, Steering Wheel Audio Controls, 6-Speaker Audio System,

Silver Accented Instrument Panel Centre Cluster, Engine Undercover, Trip Computer

**Bed Liner Package :**Bed Liner

### 2011 Tundra 4x2 Specifications

ı	Regular Cab	Doub	ole Cab
	Long	Std Std	R5 Long
MECHANICAL	5.7L	4.6L	5.7L
Engine			
4.6 Litre, i-FORCE V8, DOHC, 32-Valve, Dual Variable Valve Timing w/Intelligence (Dual VVT-i), Sequential Multiport Electronic Fuel Injection, Engine Oil Cooler	_	•	_
5.7 Litre, i-FORCE V8, DOHC, 32-Valve, Dual Variable Valve Timing w/Intelligence (Dual VVT-i), Sequential Multiport Electronic Fuel Injection, Engine Oil Cooler	•	_	•
Compression Ratio			
10.2:1	•	-	•
Horsepower			
310 hp (231 kW) @ 5,600 rpm		•	-
381 hp (284 kW) @ 5,600 rpm	•	-	•
Torque			
327 lb.ft. (443 N.m.) @ 3,400 rpm	-	•	-
401 lb.ft. (544 N.m.) @ 3,600 rpm	•	-	•
Suspension			
Front: Independent Coil Springs, High-mounted, Double-Wishbone w/Stabilizer Bar & Gas-Filled Shock Absorbers	•	•	•
Rear: Rear Live Axle w/Multi-Leaf Spring Suspension & Staggered Outboard-Mounted Gas-Filled Shock Absorber	rs •	•	•
Drivetrain			
Automatic Limited Slip Rear Differential, Vehicle Stability Control (VSC) <sup>6</sup> , Traction Control (TRAC)	•	•	•
Transmission			
6-Speed, Automatic, Super Electronically Controlled Transmission (Super ECT), Sequential Shift Mode,			
Overdrive, Tow/Haul Mode, Lock-Up Torque Converter	•	•	•
Transmission Cooler, Automatic Transmission Fluid Warmer	•	•	•
Column Shifter	•	•	-
Console Mounted Gate-Type Shifter	_	0	•
Brakes			
Power-Assisted, 4-Wheel Ventilated Discs, Anti-lock Brake System (ABS) w/Electronic Brake-force Distribution (EBD), Brake Assist (BA) <sup>7</sup>	•	•	•
Steering			
Rack & Pinion w/Variable Power Assist	•	•	•
Tires			
P255/70R18, All-Season Radials, Temporary Spare w/Steel Wheel	•	•	-
P275/65R18, All-Season Radials, Temporary Spare w/Steel Wheel	0	0	•
● = Standard ○ = Optional — = Not Available			

**Toyota Canada Inc.** Every effort has been made to ensure the specifications and equipment shown are accurate based on information available at time of printing. In some cases, certain changes in production capacity, standard equipment, options or product delays may occur which would not be reflected in this brochure. Toyota Canada Inc. reserves the right to make these changes without notice or obligation. The Toyota website **toyota.ca** – or your Toyota Dealer is your best source for up-to-date information.

		Regular Cab		
		Long	SR Std	25 Long
DIMENSIONS	mm (in.)	5.7L	4.6L	5.7L
Length	5810 (228.7)	•	•	_
	6290 (247.6)	_	-	•
Width	2030 (79.9)	•	•	•
Height (Unloaded)	1925 (75.7)	•	-	•
	1930 (75.9)	_	•	-
Cargo Bed Length	2480 (97.6)	•	-	•
	2000 (78.7)	_	•	-
Cargo Bed Width (Between Wheel Wells)	1270 (50.0)	•	•	•
Cargo Bed Depth	564 (22.2)	•	•	•
Wheelbase	3700 (145.6)	•	•	-
	4180 (164.5)	_	-	•
Track	Front: 1725 (67.9)	•	•	•
	Rear: 1725 (67.9)	•	•	•
Seating Capacity	3	•	-	-
	5	-	0	•
	6	-	•	-
Headroom	Front: 1021 (40.2)	•	•	•
	<b>Rear:</b> 983 (38.7)	_	•	•
Legroom	Front: 1079 (42.5)	•	•	•
	Rear: 882 (34.7)	-	•	•
Shoulder Room	Front: 1694 (66.7)	•	-	-
	Front: 1692 (66.6)	_	•	•
	<b>Rear:</b> 1668 (65.7)	_	•	•
Ground Clearance	265 (10.4)	•	•	-
	260 (10.2)	_	-	•
Approach Angle (degrees)	27	•	-	-
	28	-	•	•
Departure Angle (degrees)	21	•	-	-
	20	_	•	•

			SR5 Long Std Long		
CURB WEIGHT	kg (lb.)		5.7L	4.6L	5.7L
	2226 (4910)		•	-	-
	2306 (5085)		-	•	-
	2430 (5355)		-	-	•
TOWING CAPACITY	kg (lb.)				
	4895 (10800)		•	-	-
	3900 (8600)		-	•	-
	4715 (10400)		-	-	•
PAYLOAD <sup>3</sup>	kg (lb.)				
	860 (1900)		•	-	-
	605 (1340)		-	•	-
	655 (1455)		-	-	•
TURNING CIRCLE	m (ft.)				
	13.4 (44.0)		•	•	-
	14.9 (49.0)		-	-	•
FUEL CAPACITY	litres (gal)				
	100 (22)		•	•	•
FUEL CONSUMPTION RATING <sup>2</sup>					
	L/100 km	mpg (imperial gallon)			
City/Highway/Combined	14.1/9.9/12.2	20/29/23	-	•	-
	15.2/10.9/13.3	19/26/21	•	-	•

Regular Cab | Double Cab

- (1) All Toyota vehicles shown in this brochure, have Supplemental Restraint Systems (SRS) which, depending on the model, may include driver and front passenger airbags, a driver's knee airbag, front seat-mounted side airbags or side curtain airbags. For important safety information about the Supplemental Restraint System in a vehicle, please see the Owner's Manual or contact your local Toyota Dealer.
- (2) These estimates are based on the Government of Canada's approved criteria and testing methods. The actual fuel consumption of this vehicle may vary. Refer to the Government of Canada publication EnerGuide Fuel Consumption Guide.
- (3) Payload = Passengers, Equipment, Luggage and Cargo.
- (4) Toyota tests certain phones for compatibility with Bluetooth technology. Some vehicles equipped with Bluetooth technology are available with bilingual capability. Note that the recommendation of Toyota is not a warranty of the performance for any phone and that some problems may occur with any type of handset based on the service coverage available in your area. Please see your Toyota Dealer for details.
- (5) The Toyota DVD based Navigation system is designed to assist in locating an address or point of interest. Discrepancies may be encountered between the system and your actual location. Changes in street names, road closures, traffic flow or other road system changes may affect the accuracy of the mapping software. Rely on your common sense to decide whether or not to follow a specified route. Detailed coverage is not available in every city. Optional periodic geographic updates are available at an additional cost.

  The Navigational systems in some vehicles are available with bilingual capability. Please see your Navigation system Owner's Manual and your Toyota Dealer for further details.

- (6) Vehicle Stability Control (VSC) is an electronic system designed to help the driver maintain vehicle control under adverse conditions. It is not a substitute for safe driving practices. Factors including speed, road conditions and driver steering input can all affect whether VSC will be effective in preventing a loss of control.
- [7] Brake Assist is designed to help the driver take full advantage of the benefits of ABS. It is not a substitute for safe driving practices. Braking effectiveness also depends on proper brake-system maintenance and tire and road conditions.
- (8) Smart Stop Technology operates only in the event of certain simultaneous brake and gas pedal applications. When engaged, the system will reduce engine power to help the brakes bring the vehicle to a stop. Factors including speed, road conditions and driver input can all impact stopping distance. Smart Stop Technology is not a substitute for safe and attentive driving and does not guarantee instant stopping.

and your Toyota Dealer for further details.



Yaris Hatchback

Corolla

Matrix



Camry Hybrid




RAV4



4Runner

Sequoia



Our Toyota dealers realize that building a lasting relationship is about more than just selling a vehicle. That's why our approachable staff is always happy to assist you, whatever your need may be. To find a Dealer nearest you,











**TOYOTA** 

make things better



visit toyota.ca











Highlander Hybrid



FJ Cruiser



Tundra







Sienna

Venza

Avalon

