

CONTENTS

- 4 Engine & Drive
- 6 Design
- 8 Quality, Durability & Reliability
- 10 CV Capabilities
- 12 Interior
- 14 Technology
- 16 Safety
- 18 Grades

- 26 Accessories
- 30 Colours
- 32 Wheels & Trims
- 34 Specifications
- 38 Equipment
- 46 Ownership
- 48 Toyota Professional
- 49 Peace of Mind
- 50 Dakar Rally

FOR MORE THAN HALF A CENTURY HILUX HAS UNRELENTINGLY POWERED PEOPLE TO THE MOST REMOTE LOCATIONS ON THE PLANET, TACKLING EVERY KIND OF TERRAIN, OVERCOMING ANY KIND OF OBSTACLE. THE NEW HILUX BRINGS MORE POWER AND EVEN TOUGHER DESIGN TO THIS LEGENDARY VEHICLE. TESTED TO THE EXTREME, IT'S INVINCIBLE BY NAME AND INVINCIBLE BY NATURE. HILUX, THE WORLD'S TOUGHEST ICON, SINCE 1968.





The new 2.8 litre D-4D diesel engine maximises power and fuel efficiency with no comprise on noise level.

DIESEL

2.4 DIESEL MANUAL

Power 150 DIN hp Fuel consumption* 28.5–31.7 mpg CO₂ emissions* 233–259 g/km

Available on Active, Icon & Invincible

DIESE

2.4 DIESEL AUTOMATIC

Power 150 DIN hp Fuel consumption* 28.8–30.7 mpg CO₂ emissions* 241–257 g/km Available on Icon & Invincible

DIESEL

2.8 DIESEL MANUAL

Power 204 DIN hp Fuel consumption* 31.3–33.2 mpg CO₂ emissions* 224–236 g/km Available on Invincible & Invincible X

DIESEL

2.8 DIESEL AUTOMATIC

Power 204 DIN hp Fuel consumption* 28.5–30 mpg CO₂ emissions* 246–259 g/km Available on Invincible & Invincible X

* WLTP combined cycle.

Wherever your journey, Hilux will take you there. With a choice of two powerful, efficient engines and the ability to tow up to 3.5 tonnes, it has the capacity to move mountains. A new 2.8 litre diesel engine, producing 204 DIN hp and up to 500 Nm of torque, joins the line-up. Capable of 0–62 mph in just 10.0 seconds, it's the most powerful Hilux ever, and with power that's delivered low down the rev range, you have the torque just when you need it. Coupled with redesigned suspension and the availability of Trailer Sway Control, you'll appreciate how Hilux delivers superb towing ability together with new levels of refinement.




MORE POWER, MORE TORQUE. MORE FUN

Did you know... British TV show Top Gear tried to 'destroy' a 1988 Hilux with 300,000 km on the clock. Despite washing it out to sea, hitting it with a wrecking ball, dropping a caravan on top of it and setting it alight, after a short repair with basic tools it could still be driven away. With a bold new look Hilux stands out from the crowd. Its muscular stance conveys a sense of power, whilst the striking front and rear bumpers and tough body mouldings protect its rugged bodywork from damage. Check out the stunning new light designs and the range of robust wheel designs that further enhance its tough good looks. Want to take it to the max? Look no further than the Invincible X model, with a unique and prominent design ... it's the ultimate statement of Hilux power and style.

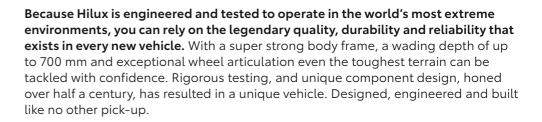
BUILT FOR GREATNESS. DESIGNED FOR PLEASURE

Did you know... Owning a 1985, jet black, 4x4 SR5 Xtracab Hilux was the dream of Marty McFly, played by Michael J Fox, in the box-office hit Back to the Future. But before he gets a chance to drive the truck, McFly is propelled back to 1955 where he meets his teenage parents-to-be.










TAKE YOUR PASSIONS TO NEW TERRITORIES AND BEYOND

Did you know... The Killin Mountain Rescue Team in Scotland depend on Hilux 4x4 pick-ups to transport rescue teams and equipment into the most dangerous and remote areas of the mountains. When lives are at stake, the go-anywhere capabilities of Hilux become lifesavers.





There's good reason to feel confident in a New Hilux. Hill start Assist Control (HAC) and Active Traction Control (A-TRC) make the smoothest start simple, whilst its capacity to carry and tow means nothing gets left behind. So, whether you're climbing or descending the piste (with Downhill Assist Control (DAC)) when you're in a new Hilux you can be sure you are in the very safest of hands*.

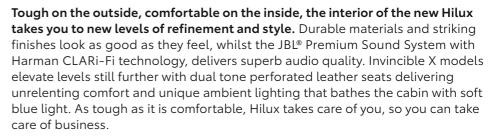
3.5T TOWING CAPACITY AND 1 TONNE PAYLOAD: LEAVE NOTHING BEHIND



^{*} Specification dependent on model.



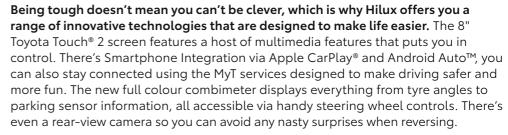




* Specification dependent on model.







* Specification dependent on model.

INTUITIVE TECHNOLOGY DESIGNED AROUND YOU

Did you know... An expedition to the most northern spot of Russia is a trip that tests the strength of any team. But with the help of two Toyota Hilux, a team succeeded in covering more than 1,000 km of extreme driving conditions through polar nights.

PEACE OF MIND? COMES AS STANDARD

Toyota Safety Sense includes advanced active safety systems for an even safer and more relaxed drive. At its heart are active technologies that can assist the driver.

Lane Departure Alert helps to keep you on course by providing an audio and visual warning if the vehicle starts to drift from its lane marking without use of the turning signal. Steering Control applies corrective force in the event of unintentional lane departure.

Intelligent Cruise Control,

which includes Adaptive Cruise Control combined with Road Sign Assist, automatically keeps the car at a pre-selected speed and warns the driver if the speed limit changes.

Trailer Sway Control (TSC),

suppresses any sway caused by wind, bumpy roads or steering etc. whenever you are towing. With sensors detecting yaw, acceleration and steering, TSC uses deceleration control and yaw moment to limit sway.



YOU CAN'T PREDICT THE UNEXPECTED, BUT YOU CAN PREPARE

Did you know... A windmill mechanic in Australia has clocked up more than half a million kilometres in his 1983-model Hilux. His 'territory' is more than 100,000 square kilometres of rural Queensland and he estimates there are seven to eight thousand windmills to service.



HILUX GRADES

Available in all body types







THE TOUGHEST JOBS DEMAND THE TOUGHEST TOOLS. 100% HILUX, 100% TOUGH

ACTIVE GRADE

Main features

- 17" steel wheels
- Toyota Safety Sense 2: Pre-Collision System with Cyclist and Pedestrian Detection, Lane Departure Alert, Road Sign Assist and Adaptive Cruise Control
- Manual air conditioning
- Black PVC interior*
- 4.2" colour TFT screen for multi-information display
- Radio and CD player with Bluetooth® connectivity
- USB & AUX connector
- Auto headlights
- Daytime running lights
- Front power windows
- Power-adjustable door mirrors
- Electric heated door mirrors
- Full-size temporary spare wheel (underbody)
- 4x4 Rear Differential Lock
- Hill-start Assist Control (HAC)
- 12V power outlet front

Optional features

- Plastic bed liner
- Spray-on bed liner
- Aluminium bed liner
- Twin side utility box
- Rear deck utility box
- Sliding deck floor
- Soft tonneau cover
- Aluminium tonneau cover
- Atummum tormeau cov
- Textile floor mats
- 17" machined black alloys
- Tow bars (flanged and ball & pin)
- Alarm system
- Dash cameras

^{*} Only on single cab and extra cab.



AMAZINGLY TOUGH, SURPRISINGLY COMFORTABLE.

Available in Double Cab only





ICON GRADE

Main features (additional to Active)

- 17" dark grey alloy wheels (6-spoke)
- Smartphone integration including Apple CarPlay® & Android Auto™
- Toyota Touch® 2 with 8" multimedia screen
- Digital Audio Broadcast (DAB)
- Reversing camera with static guidelines
- Auto Limited Slip Differential
- LED front fog lights
- Privacy glass
- Black fabric with vertical pattern
- Manually height-adjustable driver seat
- 4-spoke leather steering wheel
- Power-retractable door mirrors
- Side steps
- Downhill Assist Control (DAC)
- 12V power socket front x 2

Optional features

- Plastic bed liner
- Spray-on bed liner
- Aluminium bed liner
- Twin side utility box
- Rear deck utility box
- Sliding deck floor
- Sport bars (black & chrome)
- Soft tonneau cover
- Aluminium tonneau cover
- Manual roll covers (black & chrome)
- Toyota leisure hardtop
- Rubber floor mats
- Side bars (black & chrome)
- 18" matte black alloys
- Tow bars (flanged and ball & pin)
- Alarm system
- Dash cameras

INVINCIBLE GRADE

Main features (additional to Icon)

- 18" machined-face alloy wheels (6-spoke)
- Front & rear parking sensors
- Heated driver & front passenger seats
- Smart entry & push-button start
- LED dual-beam projector headlights
- LED daytime running lights
- LED rear lights
- Auto-dimming rear-view mirror
- Automatic headlight leveling
- Dual-zone automatic air conditioning
- Power windows with auto up & down function
- Front wiper de-icer
- Full-size spare alloy wheel

Options for Invincible

- 2.8 litre engine
- Plastic bed liner
- Spray-on bed liner
- Aluminium bed liner
- Twin side utility box
- Rear deck utility box
- Sliding deck floor
- Sport bars (black & chrome)
- Soft tonneau cover
- Aluminium tonneau cover
- Manual roll covers (black & chrome)
- Toyota leisure hardtop
- Rubber floor mats
- Side bars (black & chrome)
- 18" matte black alloys
- Tow bars (flanged and ball & pin)
- Alarm system
- Dash cameras









INVINCIBLE X GRADE

Main features (additional to Invincible)

- 18" black alloy wheels (5-spoke)
- Black leather
- 2.8 litre engine
- JBL® Premium Sound System with 9 speakers
- Toyota Touch® 2 with Go navigation
- Panoramic view monitor
- Unique exterior design
- Power-height-adjustable driver seat
- Blue ambient lighting

Optional features

- Plastic bed liner
- Spray-on bed liner
- Aluminium bed liner
- Twin side utility box
- Rear deck utility box
- Sliding deck floor
- Sport bars (black & chrome)
- Soft tonneau cover
- Aluminium tonneau cover
- Manual roll covers (black & chrome)
- Toyota leisure hardtop
- Rubber floor mats
- Side bars (black & chrome)
- Tow bars (flanged and ball & pin)
- Alarm system
- Dash cameras

Available in Double Cab only



ADDED ATTITUDE



BED UTILITY

The utility boxes are practical, weather-proof and lockable storage areas, fitted to the front or the sides of the deck. The rear box has a maximum recommended load capacity of 100 kg, while the sides can hold 30 kg each. The side boxes can also be fitted in conjunction with a sliding deck floor. The floor slides along aluminium rails to help move heavy loads up to 300 kg into the deck space. A textured anti-slip surface and hooks keep loads in place

1. Sliding Deck Floor 2. Rear Deck Utility Box 3. Twin Side Utility Boxes







SPORT BARS

Sport bars are the number one styling accessory for all pick-up customers. Available in either chrome or matte black, Toyota sport bars offer a distinct finish when complete with matching side bars and roll cover.

- 1. Sport Bar Chrome
- 2. Sport Bar Matte Black

GENUINE TOYOTA ACCESSORIES FOR A MORE STRIKING AND READY-FOR-ANYTHING HILUX





SIDE BARS

Side bars with integrated step provide easy access to the cabin and make mounting or dismounting roof accessories effortless.

- 1. Side Bars Chrome
- 2. Side Bars Black

BED COVERS (+ SPORT BARS)

Available in a variety of designs, Toyota's wide range of bed covers provide a modern and stylish look with practicality. The leisure hardtop is colour coded, lockable and designed with pop-out windows and interior battery powered LED lights. The aluminium tonneau cover is robust yet stylish with key entry lock. The manual roll cover available in either black or aluminum offers multi-stage opening with key entry lock, and the soft tonneau cover is finished in a heard-wearing vinyl for quick easy

- 1. Soft Tonneau Cover
- 2. Manual Roll Cover Black
- 3. Manual Roll Cover Aluminium
- 4. Aluminium Tonneau Cover
- 5. Leisure Hardtop*
- 6. Commercial Hardtop*



^{*} Cross bars optional extra.

CROSS BARS

Toyota cross bars are purpose-designed for extra carrying capacity. They are aerodynamic, fully lockable, easy to fit and incorporate a quick release concept.


- 1. Cabin Cross Bars
- 2. Aluminium Tonneau Cover Cross Bars
- 3. Manual Roll Cover Cross Bars



EXTRAS

A Toyota Hilux would not be complete without additional extras. From tow bars with either a 7- or 13-pin primary electric and secondary hook-up adaptors, to high-beam lamps and anti-theft alarm, we've got you covered.

- 1. Ball & Pin Tow Bar
- 2. Flanged Tow Bar
- 3. Rubber Floor Mats
- 4. Textile Floor Mats
- 5. 18" Matte Black Alloys
- 6. 17" Machined Black Alloys
- 7. High-Beam Lamps
- 8. Alarm System



















READY TO GO ANYWHERE WHEELS & TRIMS

- 1. 17" black steel wheels Standard on Active
- 2. 17" dark grey alloy wheels (6-spoke) Standard on Icon
- 3. 18" machined-face alloy wheels (6-spoke)
 Standard on Invincible
- **4. 18" black alloy wheels (5-spoke)**Standard on Invincible X



SPECIFICATIONS

ENVIRONMENTAL PERFORMANCE	2.4 Diesel (150hp) Manual	2.4 Diesel (150hp) Automatic	2.8 Diesel (204hp) Manual	2.8 Diesel (204hp) Automatic
CO ₂ Combined WLTP (g/km)	233–259	241–257	224–236	246–259
Fuel Economy – Combined Max WLTP (mpg)	28.5-31.7	28.8–30.7	31.3–33.2	28.5–30.0
Fuel Grade – recommended	48 or more (cetane)	48 or more (cetane)	48 or more (cetane)	48 or more (cetane)
Fuel tank capacity	80	80	80	80
Euro class	EURO 6 AO	EURO 6 AO	EURO 6 AO	EURO 6 AO
Carbon monoxide, CO (mg/km)	42.2* / 71.9§	16.0	24.7	27.0
Hydrocarbons, THC & Nitrogen Oxides, NOx (mg/km)	54.9* / 62.2§	35.2	49.1	32.9
Nitrogen Oxides, NOx (mg/km)	49.7* / 56.6§	31.6	46.8	31.4
Sound Level Drive by (dB(A))	73.0	73.0	74.9	73.8

Figures are provided for comparative purposes; only compare fuel consumption and CO₂ figures with other cars tested to the same technical procedures. These figures may not reflect real life driving results. All models and grades are certified according to the World Harmonised Light Vehicle Test Procedure (WLTP), which replaces the New European Driving Cycle test procedure (NEDC). All CO₂ figures quoted are NEDC equivalent. All mpg figures quoted are WLTP figures.

^{*} Active Single Cab.

§ Active – Double & Extra Cab, Icon & Invincible.

ENGINE	2.4 Diesel (150hp) Manual	2.4 Diesel (150hp) Automatic	2.8 Diesel (204hp) Manual	2.8 Diesel (204hp) Automatic
Engine code	2GD-FTV (High)	2GD-FTV (High)	1GD-FTV (High)	1GD-FTV (High)
Number of cylinders	4, in line	4, in line	4, in line	4, in line
Fuel injection system	Fuel injection	Fuel injection	Fuel injection	Fuel injection
Displacement (cc)	2393	2393	2755	2755
Bore x stroke (mm x mm)	92 x 90	92 x 90	92 x 103.6	92 x 103.6
Compression ratio	15.6:1	15.6:1	15.6:1	15.6:1
Maximum output (kW@rpm)	110 / 3400	110 / 3400	150 / 3400	150 / 3000
Maximum torque (Nm@rpm)	400 / 1600–2000	400 / 1600–2000	420 / 1400-3400	500 / 1600-2800

TRANSMISSION	2.4 Diesel (150hp) Manual	2.4 Diesel (150hp) Automatic	2.8 Diesel (204hp) Manual	2.8 Diesel (204hp) Automatic
Transmission Type	Manual	Automatic	Manual	Automatic
Gear 1	4.784	3.600	4.784	3.600
Gear 2	2.423	2.090	2.423	2.090
Gear 3	1.443	1.488	1.443	1.488
Gear 4	1.000	1.000	1.000	1.000
Gear 5	0.777	0.687	0.826	0.687
Gear 6	0.643	0.580	0.643	0.580
PERFORMANCE	2.4 Diesel (150hp) Manual	2.4 Diesel (150hp) Automatic	2.8 Diesel (204hp) Manual	2.8 Diesel (204hp) Automatic
Maximum Speed (mph)	105	105	108	108
SUSPENSION	2.4 Diesel (150hp) Manual	2.4 Diesel (150hp) Automatic	2.8 Diesel (204hp) Manual	2.8 Diesel (204hp) Automatic
Front	Double wishbone	Double wishbone	Double wishbone	Double wishbone
Rear	Leaf spring rigid axle	Leaf spring rigid axle	Leaf spring rigid axle	Leaf spring rigid axle
BRAKES	2.4 Diesel (150hp) Manual	2.4 Diesel (150hp) Automatic	2.8 Diesel (204hp) Manual	2.8 Diesel (204hp) Automatic
Front	Ventilated disc 4-cylinder	Ventilated disc 4-cylinder	Ventilated disc 4-cylinder	Ventilated disc 4-cylinder
Rear	Drum	Drum	Drum	Drum

SPECIFICATIONS

WEIGHTS & TOWING CAPACITY	Single Cab	Extra Cab	Double Cab
Gross train weight – total (kg)	6000	6200	6300
Gross vehicle weight – total (kg)	3080	3150	3210
Kerb weight / unladen weight (kg)	1975–2130	2075–2280	2105–2300 / 2110–2325 / 2120–2335 / 2125–2340
Maximum trailer weight – braked (kg)	3500	3500	3500
Maximum trailer weight – unbraked (kg)	750	750	750
Gross vehicle weight – front (kg)	1450	1450	1450
Gross vehicle weight – rear (kg)	1850	1920	1920

EXTERIOR DIMENSIONS	Single Cab	Extra Cab	Double Cab
Exterior length (mm)	5325	5325	5325
Exterior width (mm)	1855	1855	1855 / 1900*
Exterior height (mm)	1795	1810	1815
Front tread (mm)	1540	1540	1540
Rear tread (mm)	1550	1550	1550
Overhang front (mm)	990	985	985
Overhang rear (mm)	1255	1255	1255
Wheelbase (mm)	3085	3085	3085

LEGENDARY CAPABILITIES







WADING/FORDING DEPTH 700 MM

APPROACH AND DEPARTURE ANGLES

MAXIMUM CLIMB ANGLE

INTERIOR DIMENSIONS

Number of seats	2 [§] / 4 ⁰ / 5**
Interior length (mm)	1404º / 1697
Interior width (mm)	1480 / 14810
Interior height (mm)	1168º / 1170

STEERING

OFF ROAD

Min. running ground clearance (mm)	227 [§] / 289 ⁰ / 310**
Approach angle (°)	29
Departure angle (°)	25§ / 26

WHEELS	Active	Icon	Invincible	Invincible X
17" steel wheels	•	_	_	_
17" dark grey alloy wheels (6-spoke)	_	•	_	_
18" black machined-face alloy wheels (6-spoke)	_	_	•	_
18" black alloy wheels (5-spoke)	_	_	_	•
4x4 – all-terrain tyres	•	•	_	_
4x4 – highway terrain tyres	_	_	•	•
Full-size temporary spare wheel	•	•	_	_
Full-size spare alloy wheel	-	_	•	•

 - = Not available

* Invincible X.

§ Single Cab.

^⁰ Extra Cab.

** Double Cab.

1795-1815 mm







EXTERIOR STYLING	Active	Icon	Invincible	Invincible X
Black door handles	•	_	_	_
Chrome door handles	_	•	•	_
Dark grey door handles	_	_	_	•
Black door mirrors	•	_	_	_
Chrome door mirrors	_	•	•	_
Dark grey door mirrors	_	_	_	•
Body-coloured front bumper	•	•	•	•
Black lower front grille	•	_	_	_
Black painted lower front grille	_	•	•	_
Dark grey painted lower front grille	_	_	_	•
Black upper front grille	•	_	_	_
Black painted upper front grille	_	•	•	_
Dark grey upper front grille	_	_	_	•
Black side steps	_	•	•	•
Dark grey rear bumper	•*	_	_	•
Chrome rear bumper	_	•	•	_
Privacy glass	_	•	•	•

^{*} Not on active Chassis.

EXTERIOR COMFORT	Active	Icon	Invincible	Invincible X
Smart Entry & Push-button start	_	_	•	•
Auto headlights	•	•	•	•
Follow-me-home headlights	•	•	•	•
Headlight cut-off reminder	•	•	•	•
Power-adjustable door mirrors	•	•	•	•
Electric heated door mirrors	•	•	•	•
Manually retractable door mirrors	•	_	_	_
Power retractable door mirrors	_	•	•	•
Rear tailgate	•*	•	•	•
Remote door lock	•	•	•	•

^{*} Not on active Chassis.

INTERIOR STYLING	Active	Icon	Invincible	Invincible X
4-spoke urethane steering wheel	•	_	_	_
4-spoke leather steering wheel	_	•	•	•
Blue ambient lighting on front & rear doors	_	_	_	•
Black centre console	•	•	•	•
Black upper dashboard	•	•	•	•
Open tray on passenger dashboard	•	•	•	•
Black interior door handles	•	_	_	_
Chrome interior door handles	_	•	•	•
Fabric front door armrests	•	•	•	_
Leather front door armrests	_	_	_	•
Rear armrest	_	•	•	•
Urethane gear shift	•	_	_	_
Leather gear shift	_	•	•	•
Chrome surround on air conditioning buttons	_	_	•	•

^{• =} Standard o = Optional

^{– =} Not available

INTERIOR COMFORT	Active	Icon	Invincible	Invincible X
Manual air conditioning	•	•	_	_
Dual-zone automatic air conditioning	_	_	•	•
12v power outlet - front	•	_	_	_
12v power socket - front x 2	_	•	•	•
4.2" colour TFT screen for multi-information display	•	•	•	•
Adaptive Cruise Control (ACC) switch on steering wheel	•	•	•	•
Lane Departure Alert (LDA) switch on steering wheel	•	•	•	•
Audio switches on steering wheel	•	•	•	•
Telephone switches on steering wheel	•	•	•	•
Voice recognition switch on steering wheel	•	•	•	•
Multimedia switches on steering wheel	•	•	•	•
Auto-dimming rear-view mirror	_	_	•	•
Manual telescopic & tilting steering wheel	•	•	•	•
Variable Flow Control (VFC) power steering	•	•	•	•
Shade band on windscreen	_	•	•	•
Power passenger window lock	•	•	•	•
Anti-jam protection on driver window only	•	•	_	_
Auto up & down function with anti-jam on front power windows	_	_	•	•

INTERIOR COMFORT	Active	Icon	Invincible	Invincible X
Front & rear power windows	•	•	•	•
Fixed rear windscreen with defogger	•	•	•	•
Front wiper de-icer	_	_	•	•
Washer fluid level warning	•	•	•	•
Pollen air filter	•	•	•	•
ECO-driving Indicator	•	•	•	•
Heated driver & front passenger seats	_	_	•	•
Manually height-adjustable driver seat	_	•	•	_
Power adjustable drivers seat (height, sliding & reclining)	_	_	_	•
Manually reclining & sliding drivers seat	•	•	•	_
Microphone on front personal light	•	•	•	•
Mirror on passenger sun visor	_	•	•	•
Driver & front passenger personal lights	•	•	•	•
Illuminated entry system	•	•	•	•
Rear passenger footwell heating	_	_	•	•
Rear passenger room light	_	•	•	•
Single tip-up rear bench	•*	_	_	_
60:40 split tip-up rear bench	_	•	•	•

^{*} Only with Double Cab.

STORAGE	Active	Icon	Invincible	Invincible X
Coats hooks – 2 rear	_	•	•	•
Cooler in upper glovebox	•	•	•	•
Driver & passenger seatback pockets	-	•	•	•
Front cup & bottle holders	•	•	•	•
Lockable glovebox	•	•	•	•
Rear cup & bottle holders	-	•	•	•
Rear passenger under-bench storage	_	•	•	•
Seatback pockets – shopping bag hooks	_	•	•	•
Sunglasses holder	•	•	•	•
Ticket holder on driver sun visor	•	•	•	•

MULTIMEDIA	Active	Icon	Invincible	Invincible X
Toyota Touch® 2 multimedia system	_	•	•	•
Toyota Touch® 2 with Go navigation	_	-	_	•
Smartphone integration incl Apple CarPlay® & Android Auto™	_	•	•	
8" multimedia screen	_	•	•	•
2 speakers	•*	-	_	_
4 speakers	•§	-	_	_
6 speakers	_	•	•	_
9 speakers	_	-	_	•
JBL® Premium Sound System	_	-	_	•
Bluetooth® connectivity	•	•	•	•
Digital Audio Broadcast (DAB)	_	•	•	•
Radio and CD player with WMA and MP3	•	_	_	_
USB connector	•	•	•	•

^{*} Active Single Cab.

[§] Active Double & Extra Cab.

SAFETY	Active	Icon	Invincible	Invincible X
Pre-Collision System with Pedestrian and Cyclist Detection	•	•	•	•
Lane Departure Alert (LDA) with Brake-induced Steering	•	•	•	•
Road Sign Assist (RSA)	•	•	•	•
e-Call emergency system	•	•	•	•
Intelligent Adaptive Cruise Control	•	•	•	•
Front & rear parking sensors	_	_	•	•
Panoramic view monitor	_	_	_	•
Reversing camera	_	•	•	•
Anti-lock Braking System (ABS)	•	•	•	•
Brake Assist (BA)	•	•	•	•
Indicators integrated on door mirrors	•	•	•	•
LED daytime running lights	_	_	•	•
LED dual-beam projector headlights	_	_	•	•
LED front fog lights	_	•	•	•
Rear fog light	•	•	•	•
LED high mounted stop light	•	•	•	•
LED indicators	_	_	•	•
LED rear brake lights	•	•	•	•
LED rear combination lights	_	_	•	•
Automatic headlight levelling	_	_	•	•
Daytime running lights	•	•	_	_
Headlight cleaners	-	•	•	_
Hill-start Assist Control (HAC)	•	•	•	•
Downhill Assist Control (DAC)	-	•	•	•
Emergency Brake-light Signal (EBS)	•	•	•	•
Traction Control (TRC)	•	•	•	•

o = Optional — = Not available

^{● =} Standard

SAFETY	Active	Icon	Invincible	Invincible X
Trailer Sway Control (TSC)	•	•	•	•
Vehicle Stability Control (VSC)	•	•	•	•
Immobiliser	•	•	•	•
Spare wheel carrier (under body)	•	•	•	•
Supplemental Restraint System (SRS) airbags – 7 airbags	•	•	•	•
Front passenger airbag detector	•	•	•	•
Front passenger airbag on/off switch	•	•	•	•
ISOFIX child restraint system	_	•	•	•
Front seat belt reminder	•	•	•	•
Rear seat belt reminder	-	•	•	•
Adjustable driver seat belt extender	_	•	•	•
Pre-tensioners and force limiters	_	•	•	•
Cargo deck – cabin-protection deck frame	•	_	_	_

PERFORMANCE, TRANSPORT & PROTECTION	Active	Icon	Invincible	Invincible X
Cargo deck – inner load hooks for cargo	•	•	•	•
Cargo deck – outer load hooks for cargo deck	•	_	_	_
Front & rear mudguards	•	•	•	•
Underbody protection cover	•	•	•	•
Wide fenders	_	•	•	_
Off-road Turn Assist	•	•	•	•
4x4 – Rear Differential Lock	•	•	•	•
Front spoiler	_	•	•	•
Floor mats	_	•	•	•
PVC floor mats	•	_	_	_

OWNING YOUR NEW HILUX

Servicing your Toyota

Toyota Service Pricing means you will be sure to know the cost of your service up front. Expertly trained technicians using only genuine Toyota parts will carry out your service at one of over 200 Authorised Toyota Service Centres. The technicians will advise you on the correct service for your vehicle based on the vehicle's age, mileage and service history.

For more information visit toyota.co.uk/owners/ servicing-and-aftercare/service-mot-maintenance

Service Plans

Inflation-proof pricing with a monthly or one-off payment plan means one less thing to worry about. With Toyota Service Plans the price you're quoted is guaranteed for the duration of your plan. The service, parts and labour are all paid for either in monthly instalments or as a one-off payment at the beginning of your plan.

For more information visit toyota.co.uk/owners/ servicing-and-aftercare/service-mot-maintenance

Toyota Price Repairs

We offer transparent prices on a number of repair items for your Toyota giving you peace of mind when it comes to managing costs. Also don't forget we only use genuine Toyota parts, all of which come with at least 12 months' warranty (some even offer unlimited mileage warranties); and your vehicle will always be dealt with by a trained Toyota technician.

For more information visit toyota.co.uk/owners/parts-accessories/parts

MyT

Whether you're a long-term owner or have recently taken delivery of a new Toyota, there are lots of reasons to join MyT. Packed with time-saving and convenient features, MyT ensures everything you need to manage your vehicle ownership is in one place. You'll also gain access to My Rewards where you can enjoy great offers and discounts from big brands on everything from family days out to pampering as well as everyday deals.

For more information visit toyota.co.uk/mytoyota or download the **MyT** app now available on iTunes and Android.





Toyota Accessories

Toyota accessories are designed and manufactured with the same care, quality and attention to detail as Toyota vehicles. Tailor-made for your Toyota, they fit perfectly and add a personal touch of style, comfort and practicality. Also, because they've been tested under the most severe conditions, you can have complete confidence in their reliability and durability.

For more information visit toyota.co.uk/owners/parts-accessories/parts

Toyota Roadside Assistance

When you buy a Toyota you will automatically receive 12 months' AA Roadside Assistance in the UK and Europe, free of charge. After the first year the cost of Toyota Roadside Assistance is £7 per month if paid by monthly Direct Debit, £72 per annum if paid by annual Direct Debit, and £76 per annum when paid by all other payment methods.*

For full terms and conditions please visit toyota.co.uk/owners/roadside-assistance

Tovota Relax

Up to 10 Years (100,000 mile) Toyota warranty

Every new Toyota is eligible to be covered by up to 10 years' manufacturer warranty through Toyota Relax. This is provided through an initial 3 years manufacturer warranty that can be extended with regular servicing at a Toyota dealer. 12 months warranty is included with every Toyota Service, up to 100,000 miles or 10 years, whichever comes first, giving you a chance to relax in the knowledge that you and your vehicle are in safe hands. Terms and conditions apply.

For full details, please ask your official Toyota Centre or visit toyota.co.uk/relax

Corrosion Cover

The 12-year unlimited mileage cover protects against rust perforation affecting sheet metal body panels as a result of a manufacturing fault. This warranty can also be transferred to any future owner throughout the 12-year period.

Rust and Paint Cover

The 3-year unlimited mileage cover protects against defects and surface rust as a result of a manufacturing fault.

Toyota Business Centre

Our Toyota Business Centre network promise you same-day access to a business manager or dedicated sales executive. With business offers and interactive wholelife cost modelling tools which consider emissions, fuel economy, servicing, insurance and residual value data, our advisers can accurately compare tax costs against any competitor. Whenever servicing is due, we can offer fixed-price servicing, free local vehicle collection and delivery (with wash and vac).

Special offers, fixed-price fleet servicing, specialist fleet insurance, business daily hire, Toyota Fleet Financial Services, extended test drives and a dedicated Business Centre Network are just some of the services business customers can expect from Toyota.

For more information visit toyota.co.uk/ business-customers

Toyota Motor Insurance

Toyota Motor Insurance is available for Toyota owners at competitive premiums. To obtain details of the benefits included and to arrange a quotation, please contact your local Toyota Centre or call 0800 350 500.

Flexible Finance from Toyota Financial Services

All our plans offer easy budgeting and peace of mind, and **AccessToyota** brings these benefits together in one flexible package.

Toyota Financial Services, Great Burgh, Burgh Heath, Epsom, Surrey, KT18 5UZ.

Finance subject to status to over 18s only. Indemnities may be required. Terms and conditions apply.

TFS is authorised and regulated by the Financial Conduct Authority.



^{*} Prices correct at time of going to print.

TOYOTA PROFESSIONAL

Toyota know that your business is more than just a business, which is why we have created a range of commercial vehicles you can trust. Choose from our new compact Proace City, Proace, Land Cruiser Commercial or the legendary Hilux and put your business in safe hands. Our dedicated Toyota Professional Centres are on hand to keep you moving. With highly trained technicians and a comprehensive range of services built around you, Toyota Professional offers you the back-up you need for total peace of mind.



MOBILE OFFICE

Should you need to bring your vehicle in for a service, we have all the facilities on hand to make your visit a productive one, with free wi-fi, coffee, and a free wash and vac to top it all off.



FIVE YEARS' ROADSIDE ASSISTANCE

It's reassuring to know that you are never alone: we provide 5 years' free roadside assistance as standard on all of our new commercial vehicles.



SERVICE AT YOUR CONVENIENCE

To help you plan your time efficiently, we will offer you a service slot within 7 days of requesting one.

YOUR COMPLETE PEACE OF MIND WITH TOYOTA

QUALITY SERVICE

Your Toyota will need a service at least once every 2 years/25,000 km (whichever comes sooner)*.

LOW MAINTENANCE COSTS

All Toyota vehicles are designed and engineered to minimise your maintenance costs.

GENUINE PARTS

Providing the reassurance of Toyota quality, only genuine and approved components are used on your vehicle.

ADDED SECURITY

Toyota's comprehensive security system withstands the insurance industry's rigorous 5-minute attack test.

GENUINE ACCESSORIES

Toyota accessories are designed and manufactured with the same care, quality and attention to detail as Toyota vehicles. All accessories are covered by a 3-year warranty when purchased together with the vehicle[§]

For more information on peace of mind visit: www.toyota.co.uk/business-customers/toyota-professional

^{*} Check with your retailer for specific service intervals. \$ Check with your retailer for specific warranty details.

The Dakar Rally is the most extreme endurance rally on earth. It is the ultimate test to make better cars, which is why Toyota have competed for the past 40 years.


It pushes quality, durability and reliability to its limits. The terrain is extreme, the speeds unbelievable. In these conditions, trust is key. One of the greatest Formula One drivers in the history of the sport, two-time World Formula One Champion Fernando Alonso joined the 2020 Dakar Rally team. Alonso competed alongside Nasser Al-Attiyah, who proved the incredible strength and pace of the legendary Hilux by winning the 2019 Dakar Rally.

For more information visit: www.toyota.co.uk/world-of-toyota/toyota-gazoo-racing/tgrdakar

DAKAR IS THE ULTIMATE TEST TO MAKE BETTER CARS



Pushing the limits for Better







THE NEW INVINCIBLE YOU CAN IN A HILUX

WWW.TOYOTA.CO.UK

While every effort is made to reproduce accurate information, we reserve the right to change specifications, equipment and availability without prior notice. This brochure cannot be regarded as infallible (some of the vehicles shown may not be to exact UK specification), and as such does not constitute an offer for sale of any particular vehicle or specification. For the latest specification and availability, we ask that you contact your local Toyota Centre. Vehicle body colours may differ slightly from the printed images in this brochure.

Quoted mpg and CO₂: Figures are provided for comparability purposes; only compare fuel consumption and CO₂ figures with other cars tested to the same technical procedures. These figures may not reflect real-life driving results. Fuel consumption and CO₂ produced varies significantly depending on a number of factors, including the accessories fitted (post-registration), driving style, conditions, speed and vehicle load.

All models and grades are certified according to the World Harmonised Light Vehicle Test Procedure (WLTP). All mpg and CO2 figures quoted are full WLTP figures.

The official CO₂ figures for vehicles changed as from 6 April 2020, due to a change in the official method of calculation. CO₂ figures are used in the calculation of Vehicle Excise Duty (car tax) for new cars during their first year of registration. As a result, all CO₂ figures, car tax and 'on the road' prices for new vehicles, which were provided or displayed prior to 6 April 2020, may now have changed for vehicles which were not registered before that date. These dates may change, please visit www.vehicle-certification-agency.gov.uk/fcb/wltp.asp for the latest information.

Please contact your local Toyota Centre for further information.

The use of the term 'Toyota Accessories' should not be taken to imply that the products on the accessory pages are actually manufactured by the Toyota Motor Corporation or Toyota (GB) PLC. Toyota (GB) PLC is continually updating and changing specifications of accessories and reserves the right to do so at any time without prior notice.

© 2021 by Toyota Motor Europe NV/SA ('TME'). No part of this publication may in any way be reproduced without the prior written approval of Toyota (GB) PLC.



Toyota UI



@TovotaUK

GBNGV-0820B-HX August 2021